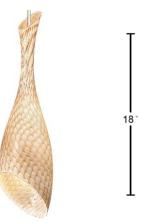


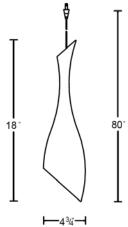
615 South Street Garden City, NY 11530 Tel:516-515-5000 Fax:516-515-5050 www.waclighting.com

CATALOG NUMBER	TYPE
PROJECT	

KALEIDOSCOPE COLLECTION

QUICK CONNECT ™ pendants- FLAVA





Ordering Matrix		
Model	Glass	Socket Set Finish
QP936	AM- Amber	BN – Brushed Nickel CH – Chrome
QF930	AW- Amber	DB – Dark Bronze

Example (Model-Glass/Socket Set Finish): QP936-AM/BN

Product Details

Description: Complete set includes hand blown cased glass shade, socket

set and lamp for use with all WAC QUICK CONNECT™ systems. May also be compatible with other manufacturers quick connect systems. Consult WAC for system compatibility

information.

Materials: QP936-AM/BN consists of three parts:

(1) G936-AM Amber glass shade (1) QP-902-BN Pendant socket set

(1) BP-50 Xenon Bi-pin lamp (included)

Socket: Include 6' of braided cable and hang-straight tube.

Shade: Impressive abstract profiles are integrated with stunning

combinations of artistry and hues of amber fishscale. The glass shade measures as follows: 18" H x 4 3 4" Ø

Wattage: 12v 50w max.

Finish: AM/BN - Amber pendant and Brushed Nickel socket

AM/CH - Amber pendant and Chrome socket AM/DB - Amber pendant and Dark Bronze socket

Listing: UL & CUL Listed.

Specification Features

- QP936 requires proper QUICK CONNECT™ adapter to use with WAC's low voltage rail and track systems (DUORAIL™, SOLORAIL™ and Linear track), line voltage track systems, (FLEXRAIL1™ and 120v track) and monopoint and multipoint canopies.
- Complete set should include glass shade (G936), socket set and lamp
- 6' long socket set cable, field cuttable
- Socket set finishes include Brushed Nickel (BN), Chrome (CH)& Dark Bronze (DB)
- 5 year product warranty.



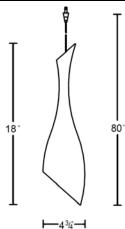
615 South Street Garden City, NY 11530 Tel:516-515-5000 Fax:516-515-5050 www.waclighting.com

CATALOG NUMBER	TYPE
PROJECT	

KALEIDOSCOPE COLLECTION

QUICK CONNECT ™ pendants- FLAVA





Ordering Matrix		
Model	Glass	Socket Set Finish
QP936	BW-Black/White	BN – Brushed Nickel CH – Chrome DB – Dark Bronze

Example (Model-Glass/Socket Set Finish): QP936-BW/CH

Product Details

Description: Complete set includes hand blown cased glass shade, socket

set and lamp for use with all WAC QUICK CONNECT™ systems. May also be compatible with other manufacturers quick connect systems. Consult WAC for system compatibility

information.

Materials: QP936-BW/CH consists of three parts:

(1) G936-BW Black/White glass shade (1) QP-902-CH Pendant socket set

(1) BP-50 Xenon Bi-pin lamp (included)

Socket: Include 6' of braided cable and hang-straight tube.

Shade: Impressive abstract profiles are integrated with stunning

combinations of artistry and hues of white with Black syrup-

drippings.

The glass shade measures as follows: 18" H x 4 3/4" Ø

Wattage: 12v 50w max.

Finish: BW/BN - Black/White pendant and Brushed Nickel socket

BW/CH - Black/White pendant and Chrome socket BW/DB - Black/White pendant and Dark Bronze socket

Listing: UL & CUL Listed.

Specification Features

- QP936 requires proper QUICK CONNECT™ adapter to use with WAC's low voltage rail and track systems (DUORAIL™, SOLORAIL™ and Linear track), line voltage track systems, (FLEXRAIL1™ and 120v track) and monopoint and multipoint canopies.
- Complete set should include glass shade (G936), socket set and lamp
- 6' long socket set cable, field cuttable
- Socket set finishes include Brushed Nickel (BN), Chrome (CH)& Dark Bronze (DB)
- 5 year product warranty.