



AXEVP

VERSAPOWER™ COOKING SYSTEM



THE INFORMATION CONTAINED IN THIS DRAWING IS TH SOLE PROPERTY OF SUPERIOR EQUIPMENT SOLUTION NC. ANY REPRODUCTION IN PART OR AS A WHOL WITHOUT WRITTEN PERMISSION FROM SUPERIO SOUIPMENT SOLUTIONS. INC. IS PROHIBITED.

DRAWN BY: JORGE PELAYO CREATED: Monday, August 08, 2016 PROJECT TITLE:

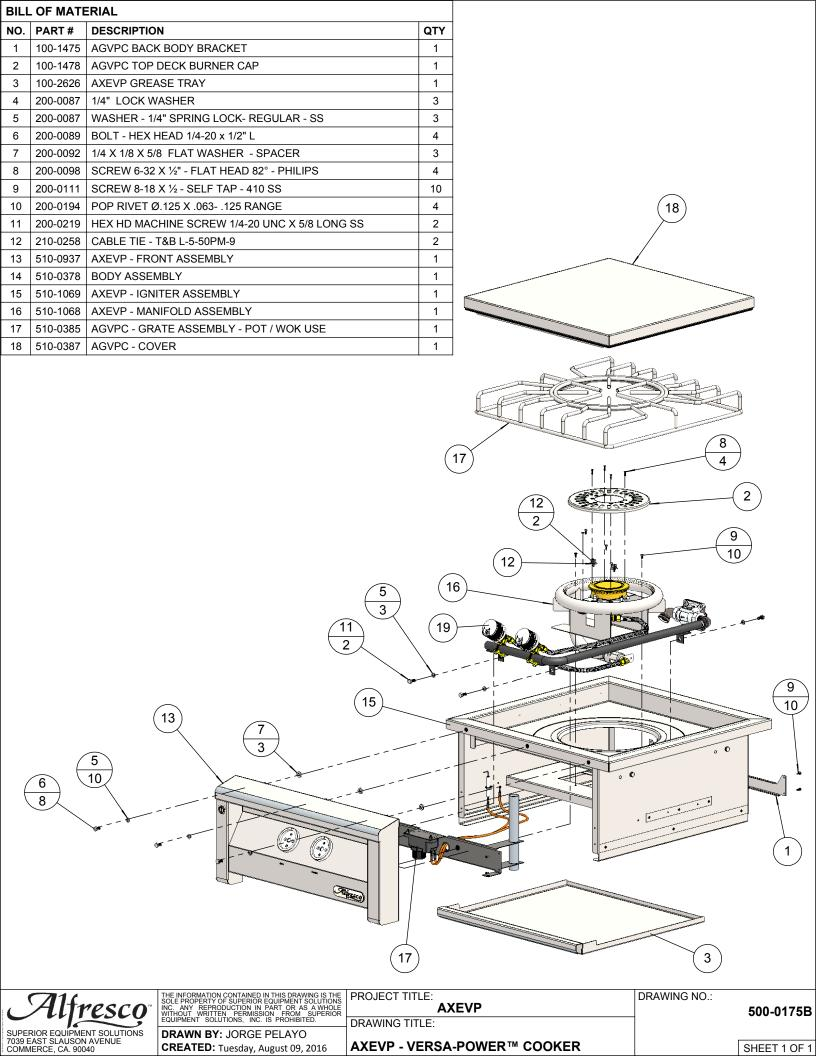
AXEVP

DRAWING TITLE:

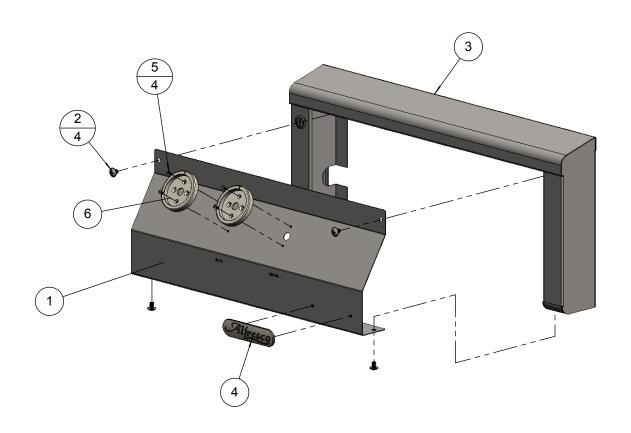
AXEVP - VERSA-POWER™ COOKER

DRAWING NO.:

500-0175A



BILL OF MATERIAL PART NUMBER NO. **DESCRIPTION** QTY. 100-2627 AGVPC FRONT PANEL 1 1 4 2 200-0086 1/4-20 X 3/8 - TRUSS HEAD - PHILIPS SCREW AGVPC - FRONT ASSEMBLY- WELDED PARTS 3 510-0938 1 4 290-0377 ALFRESCO RANGE LOGO 1 5 SCREW 6-32 x % - THREAD CUTTER - FLAT HEAD PHILIPS 4 200-0348 6 290-0388 ALFRESCO RANGE KNOB - BEZEL RING





THE INFORMATION CONTAINED IN THIS DRAWING IS THI SOLE PROPERTY OF SUPERIOR EQUIPMENT SOLUTION. INC. ANY REPRODUCTION IN PART OR AS A WHOLI WITHOUT WRITTEN PERMISSION FROM SUPERIOI EQUIPMENT SOLUTIONS, INC. IS PROHIBITED.

DRAWN BY: jorge pelayo CREATED: Tuesday, August 09, 2016 PROJECT TITLE:

AXEVP

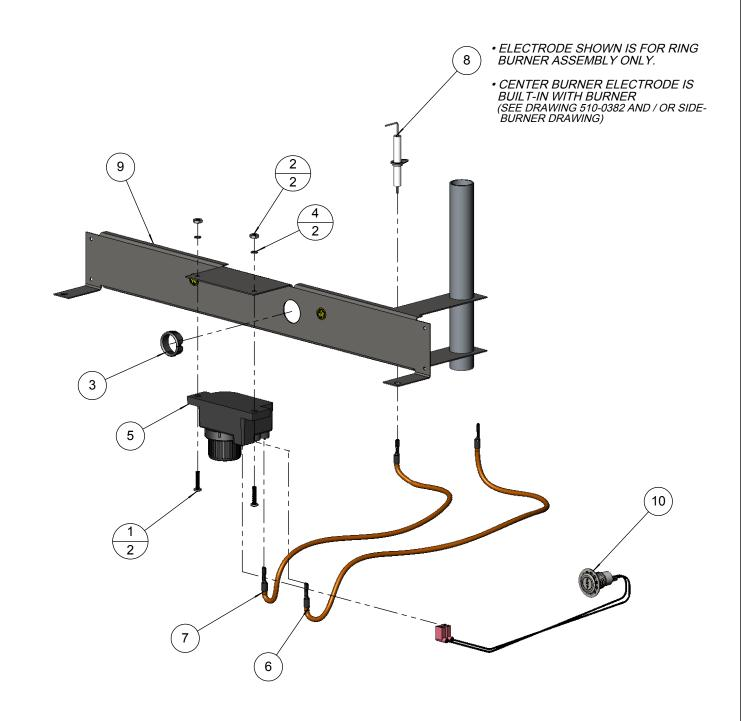
DRAWING TITLE:

AXEVP - FRONT ASSEMBLY

DRAWING NO.:

510-0937

BILL OF MATERIAL			
NO.	PART NUMBER	DESCRIPTION	QTY.
1	200-0079	8-32 X 3/4 - PAN HEAD - PHILIPS SCREW	2
2	200-0080	8-32 - DOUBLE CHAMFER - HEX NUT	2
3	200-0081	BUSHING HEYCO OCB-1000 - PART # 2878	1
4	200-0200	WASHER - #8 - LOCK SPRING - SS	2
5	210-0195	IGNITER MODULE - 2 POINTS (WITH CAP)	1
6	210-0216	AGVPC IGNITION WIRE (TO THE CENTER BURNER)	1
7	210-0216	AGVPC IGNITION WIRE (TO THE RING BURNER)	1
8	210-0498	ELECTRODE "L" SHAPED - AGVPC RING BURNER	1
9	510-0398	AGVPC - IGNITER ASSEMBLY ► WELDED PARTS	1
10	210-0586	SWITCH - IGNITION - MOMENTARY [ON]/OFF	1



NOTE: ITEM 12 (ASSEMBLY 510-0398) IS SHOWN FOR ILLUSTRATION AND GENERAL ASSEMBLY PURPOSES ONLY. THIS ASSEMBLY IS ACTUALLY PART OF THE MAIN BODY ASSEMBLY 510-0378 SHOWN ON DRAWING 500-0175B



THE INFORMATION CONTAINED IN THIS DRAWING IS THE SOLE PROPERTY OF SUPERIOR EQUIPMENT SOLUTIONS INC. ANY REPRODUCTION IN PART OR AS A WHOLE WITHOUT WRITTEN PERMISSION FROM SUPERIOR EQUIPMENT SOLUTIONS, INC. IS PROHIBITED.

DRAWN BY: JORGE PELAYO
CREATED: Wednesday, August 10, 2016
AXEVP - IGNITER ASSEMBLY

PROJECT TITLE: AXEVP	DR
DRAWING TITLE:	

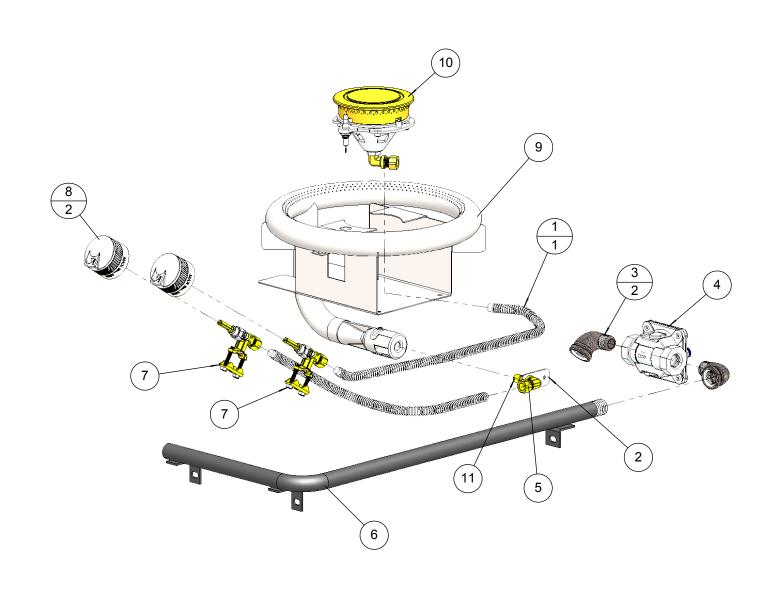
DRAWING NO.:

510-1069

BILL OF MATERIAL			
NO.	PART#	DESCRIPTION	QTY
1	100-0941	AGVPC - BURNER GAS LINE - 3/8" X 24" -SS	2
2	100-1067	ALX2- SMOKER & SZ™ ORIFICE BRACKET	1
3	200-0274	ELBOW 90°- CAST IRON - 1/2" FPT x 1/2" MPT	2
4	220-0280	REGULATOR GAS - MAXITROL RV48CL440002	1
5	220-0293	ELBOW 3/8-27 UNS x 3/8" COMP	1
6	220-0298	MANIFOLD - SIDE BURNER - DUAL VALVE	1
7	290-0042	GAS VALVE - SIDE BURNER - WITH INTERNAL ORIFICE	2
8	290-0433	ALFRESCO - KNOB - BBQ VALVE	2
9	510-0383	AGVPC - RING BURNER ASSEMBLY	1
10	SEE NOTE	AGVPC - CENTER BURNER ASSEMBLY	1
11	SEE NOTE	AGVPC PERIMETER BURNER NOZZLE ORIFICE	1

NOTE: THE FOLLOWING ITEMS WILL CHANGE PART NUMBERS DEPENDING UPON THE GAS SUPPLY, NATURAL GAS (NG) OR LIQUID PROPANE (LP)

ITEM N°	NG	LP	
II LIVI IV	PART N°	PART N°	
10	290-0070	290-0071	
11	220-0370	220-0290	





THE INFORMATION CONTAINED IN THIS DRAWING IS THE SOLE PROPERTY OF SUPERIOR EQUIPMENT SOLUTIONS INC. ANY REPRODUCTION IN PART OR AS A WHOLE WITHOUT WRITTEN PERMISSION FROM SUPERIOR EQUIPMENT SOLUTIONS, INC. IS PROHIBITED.

DRAWN BY: jorge pelayo CREATED: Wednesday, August 10, 2016

PROJECT TITLE: **AXEVP**

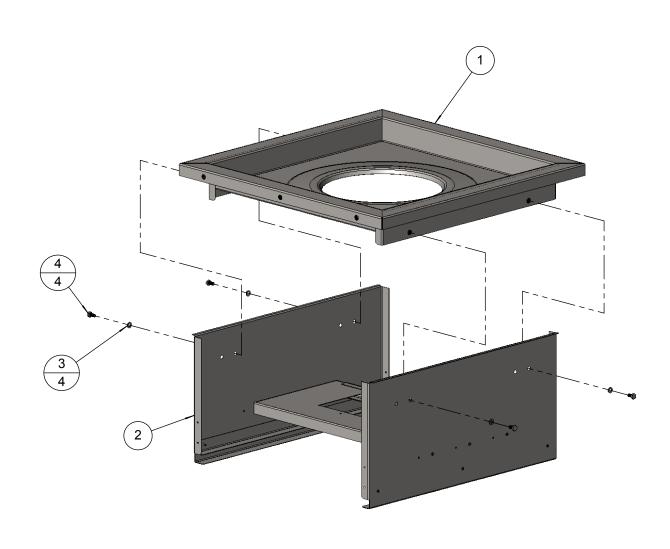
DRAWING TITLE:

DRAWING NO.:

510-1068

AXEVP - MANIFOLD ASSEMBLY

BILL OF MATERIAL			
NO.	PART NUMBER	DESCRIPTION	Defa ult/Q TY.
1	510-0448	AGVPC - TOP BODY SUBASSEMBLY	1
2	510-0449	AGVPC - BOTTOM BODY SUBASSEMBLY	1
3	200-0087	WASHER - 1/4" SPRING LOCK- REGULAR - SS	4
4	200-0089	BOLT - HEX HEAD 1/4-20 x 1/2" L	4



NOTE: AGVPC UNITS BUILT AFTER 07/2009 HAVE BODIES BUILT WITH TWO ASSEMBLIES, TOP (510-0448), ITEM 1 AND BOTTOM (510-0449), ITEM 2, MAKING THE TOP OR BOTTOM ASSEMBLIES REPLACEABLE BY THEMSELVES.

FOR REPLACEMENT, VERIFY IF THE AGVPC UNIT'S BODY HAS SIDE MOUNTED BOLTS (ITEM 4) TO ORDER TOP OR BOTTOM ASSEMBLIES AS NEEDED. IF THE UNIT **DOES NOT** HAVE SIDE BOLTS, THEN THE ENTIRE ASSEMBLY 510-0378 MUST BE ORDERED FOR PROPER REPLACEMENT.

BODY ASSEMBLY



THE INFORI					
INC. ANY WITHOUT EQUIPMENT	REPRODU WRITTEN	CTION IN PERMISS	PART OF	AS A WH	OLE
EGO!! IIIE!!		,	.0		

	SOLUTIONS, INC. IS PROHIBITED.
DRAWN	BY: ADRIAN CRISCI
CREATE	D: 7/28/2009 2:46:31 PM

PROJECT TITLE: AXEVP / AGVPC	D
DRAWING TITLE:	

DRAWING NO.: 510-0378 MANUAL

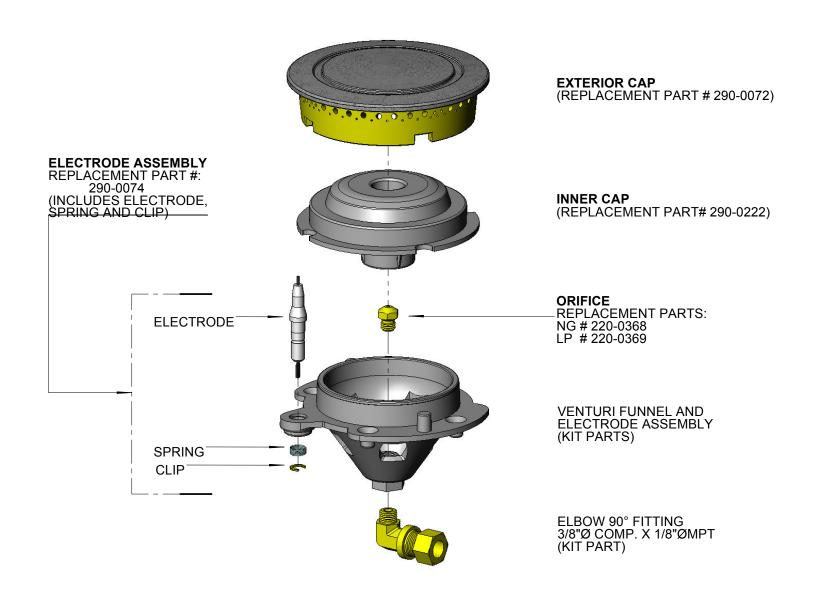
NOTE:

SIDE BURNER ASSEMBLIES ARE USED IN AGBQ AND ALX2 BARBEQUES, AGVPC UNIT (VERSAPOWER™) COOKING SYSTEMS AS WELL AS INDIVIDUAL UNITS (AGSB-2) BUT CAN ALSO BE ORDERED AS A WHOLE UNIT (KIT) FOR NATURAL GAS (NG) OR LIQUID PROPANE (LP).

COMPLETE KITS NUMBERS:

NATURAL GAS (NG) = 290-0070 LIQUID PROPANE (LP) = 290-0071

CAPS, ORIFICES AND ELECTRODES CAN BE INDIVIDUALY REPLACED IF REQUIRED - SEE NUMBERS BELOW.





THE INFORMATION CONTAINED IN THIS DRAWING IS THE SOLE PROPERTY OF SUPERIOR EQUIPMENT SOLUTIONS OF ANY REPRODUCTION IN PART OR AS A WHOLE WITHOUT WRITTEN PERMISSION FROM SUPERIOR SOLUPMENT SOLUTIONS. INC. IS PROBIBITED.

DRAWN BY: ADRIAN CRISCI CREATED: 3/29/2005 5:09:13 PM PROJECT TITLE: AGSB-2 / AXEVP

DRAWING TITLE:

DRAWING TITLE: SIDE BURNER ASSEMBLY >>> SEE NOTE DRAWING NO.:

SIDE BURNER