

MARIPOSA_®

Features

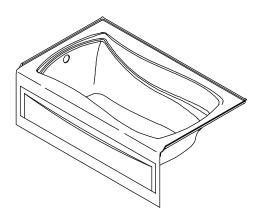
- Acrylic
- Bask™ heated lumbar support with three temperature settings
- Textured bottom surface
- Integral apron with removable access panel
- Integral tile flange
- 3-wall alcove installation
- · Left or right drain
- 60" (1524 mm) x 36" (914 mm) x 20" (508 mm)

Codes/Standards Applicable

Specified model meets or exceeds the following:

- CSA B45.5/IAPMO Z124
- ASTM E162
- ASTM E662
- UL 1795
- ASME A112.19.7/CSA B45.10





Colors/Finishes

- 0: White
- Other: Refer to Price Book for additional colors/finishes

Accessories

- CP: Polished Chrome
- PB: Vibrant_® Polished Brass
- Other: Refer to Price Book for additional colors/finishes

Specified Model

Model	Description		Colors/Finishes			
K-1242-LAW	5' Apron bath with Bask heated surface – left drain		□ 0	☐ Other		
K-1242-RAW	5' Apron bath with Bask heated surface - right drain		0	☐ Other		
Recommended Accessories						
K-7161-AF	Drain	□ CP	□ PB	□ Other		

Product Specification

MARIPOSA_®

Technical Information

W

65

Heater:

Fixture:*				
Bathing well				
Basin area, bottom	46" (1168 mm) x 24" (610 mm)			
Basin area, top	54" (1372 mm) x 27" (686 mm)			
Weight	62 lbs (28.1 kg)			
To overflow				
Water depth	14" (356 mm)			
Capacity	63 gal (238.5 L)			
* Approximate measurements for comparison only.				

120

ΗZ

60

Α

1.1

Installation Notes

Install this product according to the installation guide.

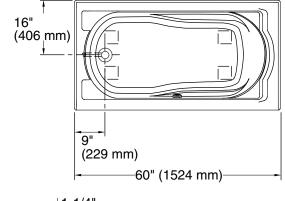
NOTE: Unless otherwise specified, floor support under bath must provide for a minimum of 41 lbs/square foot (200 kg/square meter) loading.

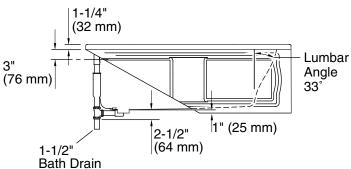
If installing a rim-mount faucet, make sure any plumbing does not interfere with the drain overflow before drilling any holes. Consult local and national codes for minimum air gap requirements if installing a spout on the faucet deck.

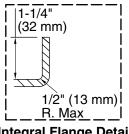
Locate a GFCI-protected 120 V, 15 A, grounded electrical outlet within 24" (610 mm) of the bath junction box.

40" (1016 mm) cable is included.

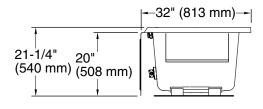
No change in measurements if connected with drain illustrated. (K-7161-AF)







Integral Flange Detail



Product Diagram

