

Features

- Brass construction
- Deck-mount
- Variety of handle style options

**BATH FAUCET TRIM
K-T467**


ALSO K-300-K, K-300-KR, K-301-K

ADA

Codes/Standards Applicable

Specified model meets or exceeds the following:

- ASME A112.18.1
- CSA B125
- IAPMO/UPC



Colors/Finishes

- CP: Polished Chrome
- PB: Polished Brass
- Other: Refer to Price Book for additional colors/finishes

Specified Model

Model	Description			ADA
K-T467-3C	With Cross Handles	<input type="checkbox"/> CP <input type="checkbox"/> PB <input type="checkbox"/> Other ____		
K-T467-4C	With Lever Handles		<input type="checkbox"/> CP <input type="checkbox"/> PB <input type="checkbox"/> Other ____	

Model	Description			ADA
K-T467-3S	With Cross Handles	<input type="checkbox"/> CP <input type="checkbox"/> PB <input type="checkbox"/> Other ____		
K-T467-4S	With Lever Handles		<input type="checkbox"/> CP <input type="checkbox"/> PB <input type="checkbox"/> Other ____	

Required Accessory			
K-300-K	1/2" High-Flow Ceramic Disc Valve System	<input type="checkbox"/> NA	
K-301-K	3/4" High-Flow Ceramic Disc Valve System	<input type="checkbox"/> NA	
K-300-KR	1/2" High-Flow Ceramic Disc Valve System		<input type="checkbox"/> NA

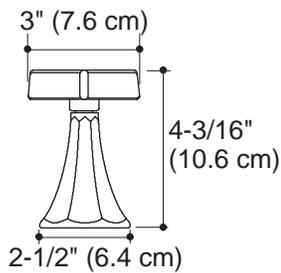
Product Specification

Two-handle deck-mount high-flow bath faucet trim shall be of brass construction. Product shall include a variety of handles. Faucet trim shall be Kohler Model K-T467-____ and valve system shall be Kohler Model K-____-____-NA.

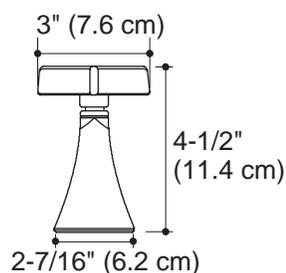
MEMOIRS™

Installation Notes

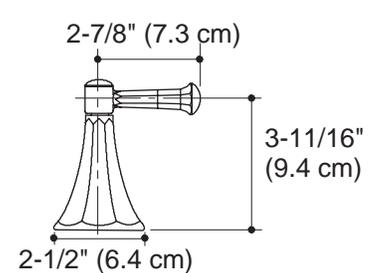
Install this product according to the installation guide.



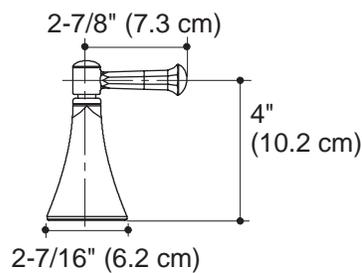
Classic Cross



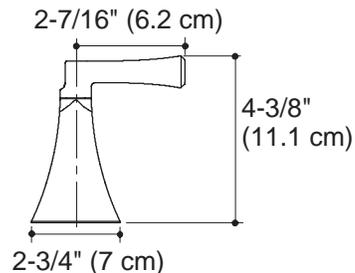
Stately



Classic Lever



Stately Faceted Lever



Stately Deco Lever

Product Diagram