

# **INVITATION** TM

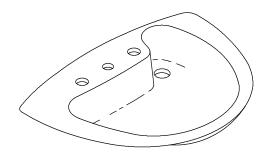
## **COUNTERTOP LAVATORY**

#### **FEATURES**

- 26-1/4" (66.7cm) x 20-1/8" (51.1cm) with 3" (7.6cm) overhang
- · Vitreous china
- · Self-rimming
- 4" (10.2cm) centers (K-2098-4), 8" (20.3cm) centers (K-2098-8) or single-hole (K-2098-1) drilling
- With overflow
- With sealant

K-2098

ADA



#### **CODES/STANDARDS APPLICABLE**

Specified model meets or exceeds the following:

- ADA
- ASME/ANSI A112.19.2M
- CABO/ANSI A117.1
- IAPMO/UPC
- Canadian Standards Association (CSA)

### **COLORS/FINISHES**

- 0 White
- Other Refer to Price Book for additional colors

#### Accessories:

A-NA White

#### **SPECIFIED MODEL:**

Model	Description	Colors/Finishes
K-2098-4	4" (10.2cm) centers lavatory	□0 White □Other
K-2098-8	8" (20.3cm) centers lavatory	□0 White □Other
K-2098-1	Single-hole lavatory	□0 White □Other

Optional Accessories					
K-6543	36" (91.4cm) Removable shroud	□A-NA			

#### PRODUCT SPECIFICATION:

The self-rimming lavatory shall be 26-1/4" (66.7cm) in length, and 20-1/8" (51.1cm) in width, with 3" (7.6cm) overhang at front of counter. Lavatory shall be made of vitreous china. Lavatory shall have 4" (10.2cm) centers (K-2098-4), 8" (20.3cm) centers (K-2098-8), or single-hole (K-2098-1) drilling. Lavatory shall have overflow. Lavatory shall include sealant. Lavatory shall be Kohler Model K-2098-\_\_\_\_\_\_\_.

## **INVITATION** TM

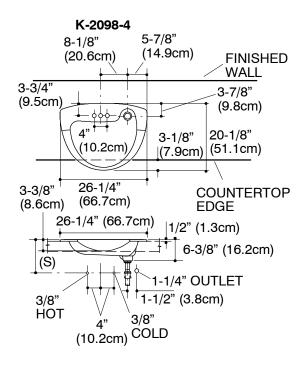
#### PRODUCT INFORMATION

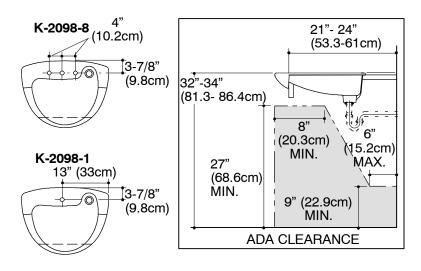
ADA compliant.									
Fixture*:			basin area		water depth				
Lavatory			20" (50.8cm) x 13" (33cm)		3-1/4" (8.3cm)				
Outlet		1-3/4" D. (4.4cm)							
* Approximate measurements for comparison only.									
Holes	K-	2098-4	K-2098-8	K-2098-1					
Spout	1-1/4" D. (3.2cm)		1-3/8" D. (3.5cm)		1-3/8" D. (3.5cm)				
Faucet	Faucet 1-1/4" D. (3.2cm)		1-3/8" D. (3.5cm)						
Included Components:									
Adhesive	63034								
Cutout template					113500				
(S) Supply (Based on 12" (30.5cm) riser which may require cutting).			K-2098-4, K-2098-1	K-2098-8					
			10" (25.4cm)	14" (35.6cm)					

#### **INSTALLATION NOTES**

Install this product according to the installation guide. **NOTICE:** Countertop manufacturer or cutter **must** use the cutout template provided with the product, or a current one pro-

cutout template provided with the product, or a current one provided by Kohler (call 1-800-43-FOCUS). Kohler is not responsible for cutout errors when the incorrect cutout template is used.





### **PRODUCT DIAGRAM**

