
PRODUCT SPECIFICATIONS



3024RGL • 24" Glass Door Refrigerator • Modular 3000 Series



FEATURES & BENEFITS

MODEL DETAILS

| Model | Voltage/Hz | Door Swing | Finish | Shipping Weight |
|------------------|------------|-------------------|------------------------|-----------------|
| U-3024RGLS-00B | 115 / 60 | Field Reversible | Stainless Frame | 145 lb |
| U-3024RGLS-13B | 115 / 60 | Right-Hand Hinged | Stainless Frame (Lock) | 145 lb |
| U-3024RGLS-15B | 115 / 60 | Left-Hand Hinged | Stainless Frame (Lock) | 145 lb |
| U-3024RGLINT-00B | 115 / 60 | Field Reversible | Integrated Frame | 142 lb |

ACCESSORIES

| Model | Description | Finish | Shipping Weight |
|-------------|---|-----------|-----------------|
| 80-54247-00 | Professional Door Handle, 1 1/4" Diameter | Stainless | 2 lb |
| U-ESPF60S* | Euro Style Handleless Panel, 24" Frame | Stainless | 8 lb |

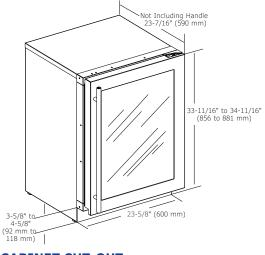
*Installs on integrated models.



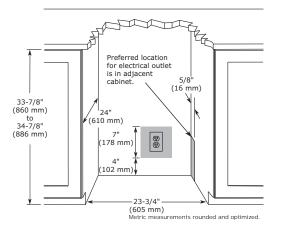
Modular 3000 Series • 24" Glass Door Refrigerator • 3024RGL

DIMENSIONS

Dimensions shown apply to all finishes, including Integrated (INT) models with $3\!\!\!/4''$ integrated panel/frame installed.



CABINET CUT-OUT



INSTALLATION NOTES

When installing adjacent to wall, ensure 2 $^{1\!/\!2''}$ clearance on hinged side for 90° door opening, allowing ample room for door handle.

No additional clearance around sides, top or rear of unit is needed for ventilation.

Do not obstruct front grille air flow.

SPECIFICATIONS

| Model | 3024RGL | |
|-----------------------------------|--------------------------------|--|
| Amps: Running | 1.2 | |
| Capacity: Bottle (12 oz) | 114 | |
| Capacity: Can (12 oz) | 172 | |
| Capacity: Volume (cu ft) | 4.9 | |
| Control Type | U-Select® | |
| Dimensions: Product Depth | 23 7⁄16" / 590 mm | |
| Dimensions: Product Height | 33 ¹¹ /16" / 856 mm | |
| Dimensions: Product Width | 23 5⁄8" / 600 mm | |
| Energy Consumption: Avg. Per Year | 270 kWh | |
| ENERGY STAR / CEE RATING | ENERY STAR / Tier 1 | |
| Panel Height | 30" / 762 mm | |
| Panel Thickness | ³ /4" / 20 mm | |
| Panel Type | 2 ¾" / 70 mm Frame Panel | |
| Panel Width | 23 ½″ / 595 mm | |
| Product Weight: Max | 135 lb | |
| Refrigerant Type | R600a | |
| Sabbath (Star K Certified) | Yes | |
| Temperature Range | 34°F - 70°F | |
| | | |

COOLING SYSTEM



ELECTRICAL REQUIREMENTS

This unit requires a grounded, polarized 115 VAC, 60 Hz, 15 A power supply (normal household current).



Please visit u-line.com to view this model's User Guide & Service Manual. All Specifications are subject to change without notice.