accucold

FF511LMED



34" x 19.25" x 21.38" (H x W x D)

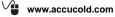
20" wide counter height all-refrigerator for medical use, with internal fan, lock, temperature alarm, and hospital grade plug; Replaces FF510LMED

Highlights:

Fully featured for use in medical and laboratory facilities Includes a hospital grade cord with a 'green dot' plug Internal fan ensures evenly cooled interior

Product Features:

Slim 20" width	Full 4.1 cu.ft. capacity inside conveniently slim footprint	
Automatic defrost	Reduced maintenance with auto defrost system	
Internal fan	Fan-forced cooling ensures the unit is evenly cooled from top to bottom	
Factory installed lock	Top-mounted for convenient security	
Fully finished white cabinet	Allows the unit to be used freestanding	
Hospital grade cord with 'green dot' plug	Secure three-pronged cord for added unit safety	
High temperature alarm	Warns of temperature fluctuations and includes an external temperature readout on the door	
Adjustable shelves	Rearrange refrigerator space to accommodate all sizes or remove shelves for simple cleanup	
Flat door liner	Easy to clean, with more depth for storage	

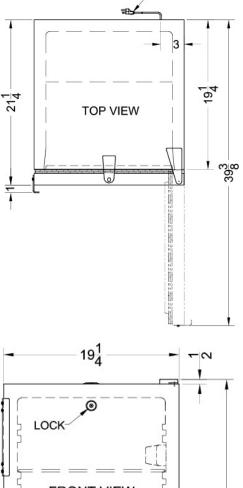


accucold

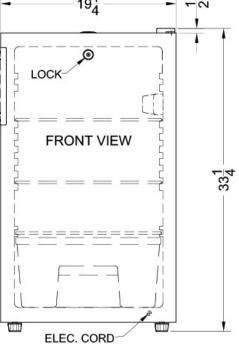
FF511LMED Specifications:

Overview	
Height of Cabinet	33.5" (85 cm)
Height to Hinge Cap	34.0" (86 cm)
Width	19.25" (49 cm)
Depth	21.38" (54 cm)
Depth with Handle	23.0" (58 cm)
Depth with door at 90°	39.5" (100 cm)
Capacity	4.1 cu.ft. (116 L)
Defrost Type	Automatic
Door	White
Cabinet	White
US Electrical Safety	ETL
Canadian Electrical Safety	ETL-C
Amps	1.4
Voltage/Frequency	115 V AC/60 Hz
Weight	64.0 lbs. (29 kg)
Shipping Weight	85.0 lbs. (39 kg)
Parts & Labor Warranty	1 Year
Compressor Warranty	5 Years
Refrigerator Features	
Refrigerator Features	
Door Swing	RHD
-	RHD Factory Reversible
Door Swing	
Door Swing Reversible	Factory Reversible
Door Swing Reversible Shelf Type	Factory Reversible Wire
Door Swing Reversible Shelf Type Shelf Qty	Factory Reversible Wire
Door Swing Reversible Shelf Type Shelf Qty Adjustable Shelves	Factory Reversible Wire 3 Yes
Door Swing Reversible Shelf Type Shelf Qty Adjustable Shelves Thermostat Type	Factory Reversible Wire 3 Yes Dial
Door Swing Reversible Shelf Type Shelf Qty Adjustable Shelves Thermostat Type Fan Type	Factory Reversible Wire 3 Yes Dial Interior
Door Swing Reversible Shelf Type Shelf Qty Adjustable Shelves Thermostat Type Fan Type Refrigerant Type	Factory Reversible Wire 3 Yes Dial Interior R134a
Door Swing Reversible Shelf Type Shelf Qty Adjustable Shelves Thermostat Type Fan Type Refrigerant Type Refrigerant Amount	Factory Reversible Wire 3 Yes Dial Interior R134a 1.75oz.
Door Swing Reversible Shelf Type Shelf Qty Adjustable Shelves Thermostat Type Fan Type Refrigerant Type Refrigerant Amount High Side PSI	Factory Reversible Wire 3 Yes Dial Interior R134a 1.75oz. 205.0
Door Swing Reversible Shelf Type Shelf Qty Adjustable Shelves Thermostat Type Fan Type Refrigerant Type Refrigerant Amount High Side PSI Low Side PSI	Factory Reversible Wire 3 Yes Dial Interior R134a 1.75oz. 205.0 103.0
Door Swing Reversible Shelf Type Shelf Qty Adjustable Shelves Thermostat Type Fan Type Refrigerant Type Refrigerant Amount High Side PSI Low Side PSI Level Legs Qty	Factory Reversible Wire 3 Yes Dial Interior R134a 1.75oz. 205.0 103.0 2
Door Swing Reversible Shelf Type Shelf Qty Adjustable Shelves Thermostat Type Fan Type Refrigerant Type Refrigerant Amount High Side PSI Low Side PSI Level Legs Qty Interior Light	Factory Reversible Wire 3 Yes Dial Interior R134a 1.75oz. 205.0 103.0 2
Door Swing Reversible Shelf Type Shelf Qty Adjustable Shelves Thermostat Type Fan Type Refrigerant Type Refrigerant Amount High Side PSI Low Side PSI Level Legs Qty Interior Light Dimensions	Factory Reversible Wire 3 Yes Dial Interior R134a 1.75oz. 205.0 103.0 2 Yes
Door Swing Reversible Shelf Type Shelf Qty Adjustable Shelves Thermostat Type Fan Type Refrigerant Type Refrigerant Amount High Side PSI Low Side PSI Level Legs Qty Interior Light Dimensions Interior Height	Factory Reversible Wire 3 3 Yes Dial Interior R134a 1.75oz. 205.0 103.0 2 Yes 28.5" (72 cm)
Door Swing Reversible Shelf Type Shelf Qty Adjustable Shelves Thermostat Type Fan Type Refrigerant Type Refrigerant Amount High Side PSI Low Side PSI Level Legs Qty Interior Light Dimensions Interior Height Interior Width	Factory Reversible Wire 3 Yes Dial Interior R134a 1.75oz. 205.0 103.0 2 Yes 28.5" (72 cm) 15.75" (40 cm)

Compressor Step Width	17.0" (43 cm)
Compressor Step Depth	6.75" (17 cm)



6'-0"LG. ELEC. CORD



ACCUCOLD DIVISION, FELIX STORCH, INC. | ISO 9001:2008 Certified 770 Garrison Avenue Bronx, NY 10474 USA TEL 718-893-3900 FAX 844-478-8799