### MXZ-3C24NA3 2-TON MULTI-ZONE INVERTER HEAT-PUMP SYSTEM



Job Name:

System Reference:

Date:



#### FEATURES

- Variable speed INVERTER-driven compressor
- Optional base pan heater
- Q uiet outdoor unit operation as low as 51 dB(A)
- High pressure protection
- Compressor thermal protection
- Compressor overcurrent detection
- Fan motor overheating/voltage protection
- ENERGY STAR® certified (non-ducted)

ENERGY STAR products are third-party certified by an EPA-recognized Certification Body.

## SPECIFICATIONS: MXZ-3C24NA3

	Maximum Capacity	BTU/H	22,000 // 22,000 // 22,000
	Rated Capacity	BTU/H	22,000 // 22,800 // 23,600
Cooling <sup>1</sup> (Non-Ducted // Mix // Ducted)	Minimum Capacity	BTU/H	11,600 // 11,300 // 11,000
	Maximum Power Input	W	1,620 // 1,620 // 1,620
	Rated Power Input	W	1,620 // 1,860 // 2,100
	Power Factor (208V, 230V)	%	99.0, 99.0 // 99.0, 99.0 // 99.0, 99.0
	Maximum Capacity	BTU/H	30,600 // 30,600 // 30,600
	Rated Capacity	BTU/H	25,000 // 24,800 // 24,600
eating at 47°F <sup>2</sup> (Non-Ducted // Mix //	Minimum Capacity	BTU/H	18,100 // 17,700 // 17,300
ucted)	Maximum Power Input	W	3,000 // 3,000 // 3,000
	Rated Power Input	W	1,750 // 1,825 // 1,900
	Power Factor (208V, 230V)	%	98.9, 98.9 // 98.7, 98.7 // 98.5, 98.5
	Maximum Capacity	BTU/H	19,600 // 19,600 // 19,600
eating at 17°F3 (Non-Ducted // Mix //	Rated Capacity	BTU/H	14,600 // 14,600 // 14,600
ucted)	Maximum Power Input	W	2,580 // 2,510 // 2,440
	Rated Power Input	W	1,420 // 1,490 // 1,560
ating at 5°F <sup>4</sup> (Non-Ducted // Mix //	Maximum Capacity	BTU/H	18,200 // 18,200 // 18,200
icted)	Maximum Power Input	W	2,310 // 2,200 // 2,090
	SEER		20.0 // 18.0 // 16.0
	EER <sup>1</sup>		13.58 // 12.41 // 11.24
	HSPF (IV)		10.0 // 9.5 // 9.2
ficiency (Non-Ducted // Mix // Ducted)			4.19 // 3.99 // 3.8
- ·	COP at 17°F at Maximum Capacity <sup>3</sup>		2.23 // 2.29 // 2.36
	COP at 5°F at Maximum Capacity <sup>4</sup>		2.31 // 2.42 // 2.55
	ENERGY STAR® Certified		Yes // No // No
	Electrical Power Requirements	Voltage, Phase, Frequency	208/230, 1, 60
	Guaranteed Voltage Range	VAC	187-253
	Voltage: Indoor - Outdoor, S1-S2	VAC	208/230
	Voltage: Indoor - Outdoor, S2-S3	V DC	24
ectrical	Short-circuit Current Rating (SCCR)	kA	5
ecuica	Recommended Fuse/Breaker Size	A	25
	Recommended Wire Size	AWG	14
		AWG	22.1
	Minimum Circuit Ampacity		
	Maximum Overcurrent Protection	A	25
	Fan Motor Full Load Amperage	A	2.43
	Airflow Rate (Cooling / Heating)	CFM	2,287 / 2,382
	Refrigerant Control		LEV
	Defrost Method		Reverse Cycle
	Heat Exchanger Type		Plate fin coil
	Sound Pressure Level, Cooling <sup>1</sup>	dB(A)	51
	Sound Pressure Level, Heating <sup>2</sup>	dB(A)	55 DC INVERTER-driven Twin Rotary
		Compressor Type	
	Compressor Model		SNB220FQGMC
	Compressor Rated Load Amps	A	12
utdoor unit	Compressor Locked Rotor Amps	A	13.7
	Compressor Oil Type // Charge	OZ.	FV50S // 23.7
	Base Pan Heater		Optional
		W: In. [mm]	37-13/32 [950]
	Unit Dimensions	D: In. [mm]	13 [330]
		H: In. [mm]	31-11/32 [796]
		W: In. [mm]	40-15/16 [1,040]
	Package Dimensions	D: In. [mm]	17-11/16 [450]
		H: In. [mm]	40-11/16 [1,033]
	Unit Weight	Lbs.[kg]	137 [62]
	Package Weight	Lbs.[kg]	157 [71]
	Cooling Intake Air Temp (Maximum / Minimum <sup>*</sup> A)	°FDB	115 / 14
Dutdoor unit operating temperature ange	Cooling Thermal Lock-out / Re-start Temperatures	°FDB	10.4 / 14
	Heating Intake Air Temp (Maximum / Minimum)	°FWB	65 / 5
	• • • •		
nge	Heating Thermal Lock-out / Re-start Temperatures	°FDB	1.4 / 5
		Lbs, oz	6.0, 13.0
	Charge		00 0 100 00
efrigerant	Charge Chargeless Piping Length Additional Refrigerant Charge Per Additional Piping Length	Ft. [m] oz./Ft. [g/m]	98.0 [30.0] 0.216 [20]

<sup>4</sup>Heating at 5°F (Indoor // Outdoor) °F 70 DB, 60 WB // 5 DB, 4 WB

\*Applications should be restricted to comfort cooling only; equipment cooling applications are not recommended for low ambient temperature conditions. \*A 5°F DB - 115°F DB when optional wind baffles are installed

For actual capacity performance based on indoor unit type and number of indoor units connected, please refer to MXZ Operational Performance. Although the maximum connectable capacity is 130%, the outdoor unit cannot provide more than 100% of the rated capacity. Please utilize this over capacity capability for load shedding or applications where it is known that all connected units will NOT be operating at the same time.

Conditions

# **SPECIFICATIONS: MXZ-3C24NA3**

	Maximum Nur	Maximum Number of Connected IDU		3	
Indoor unit connection	Minimum Num	m Number of Connected IDU			2
	Minimum conr	ected capacity		BTU/H	12,000
	Maximum con	nected capacity		BTU/H	27,000
Piping	Liquid Pipe Siz	ze O.D. (Flared)		In.[mm]	A,B,C: 1/4 [A,B,C: 6.35]
	Gas Pipe Size	O.D. (Flared)		In.[mm]	A: 1/2; B,C: 3/8 [A: 12.72; B,C: 9.52]
	Total Piping Le	ngth		Ft. [m]	230 [70]
	Maximum Hei	ght Difference, ODU above IDU		Ft. [m]	49 [15]
	Maximum Hei	ght Difference, ODU below IDU		Ft. [m]	49 [15]
	Farthest Pipin	g Length from ODU to IDU		Ft. [m]	82 [25]
	Maximum Nur	nber of Bends for IDU			70
NOTES: AHRI Rated Conditions (Rated data is determined at a fix	ed compressor speed)	<sup>1</sup> Cooling (Indoor // Outdoor) <sup>2</sup> Heating at 47°F (Indoor // Outdoor) <sup>3</sup> Heating at 17°F (Indoor // Outdoor)	°F °F °F	80 DB, 67 WB // 95 DB, 75 WB 70 DB, 60 WB // 47 DB, 43 WB 70 DB, 60 WB // 17 DB, 15 WB	

Conditions

<sup>4</sup>Heating at 5°F (Indoor // Outdoor) <sup>A</sup>Applications should be restricted to comfort cooling only; equipment cooling applications are not recommended for low ambient temperature conditions. <sup>A</sup> 5°F DB - 115°F DB when optional wind baffles are installed

For actual capacity performance based on indoor unit type and number of indoor units connected, please refer to MXZ Operational Performance. Although the maximum connectable capacity is 130%, the outdoor unit cannot provide more than 100% of the rated capacity. Please utilize this over capacity capability for load shedding or applications where it is known that all connected units will NOT be operating at the same time.

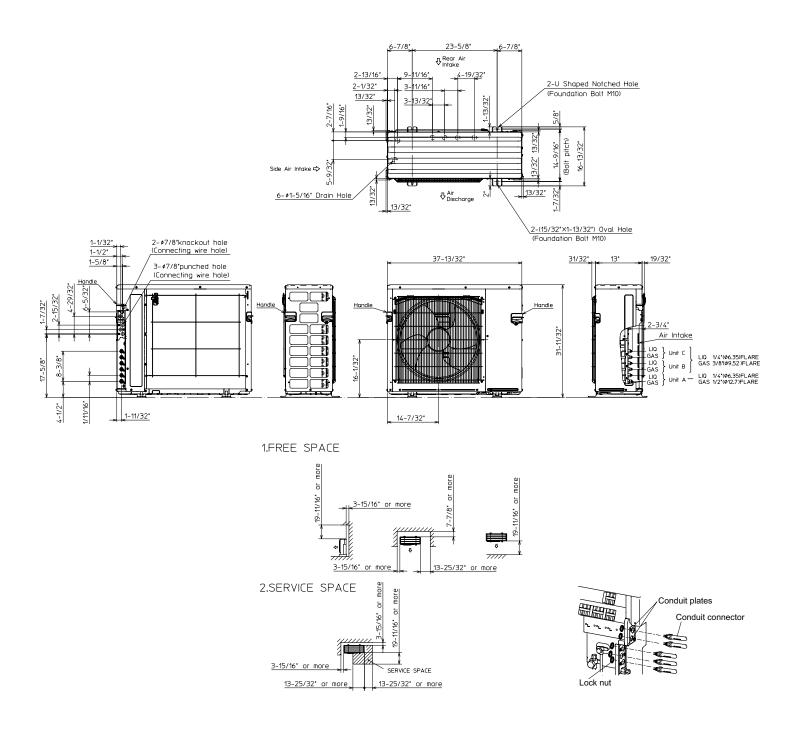
°F 70 DB, 60 WB // 5 DB, 4 WB

# OUTDOOR UNIT ACCESSORIES: MXZ-3C24NA3

Air Outlet Guide	Air Outlet Guide (1 Piece)	PAC-SH96SG-E
Ball Valve	Refrigeration Ball Valve - 1/2"	BV12FFSI2
	Refrigeration Ball Valve - 1/4"	BV14FFSI2
	Refrigeration Ball Valve - 3/8"	BV38FFSI2
	Refrigeration Ball Valve - 5/8"	BV58FFSI2
Control Wire	M-Net Control Wire, 1,000' Roll (16-AWG, Standard, Twisted Pair, Shielded, Jacketed- Plenum rated)	CW162S-1000
Jonuor wire	M-Net Control Wire, 250' Roll (16-AWG, Standard, Twisted Pair, Shielded, Jacketed- Plenum rated)	CW162S-250
Drain Socket	Drain Socket	PAC-SG60DS-E
Hail Guards	Hail Guard	HG-A9
M-NET Converter	M-NET Converter	PAC-IF01MNT-E
	14 Gauge, 4 wire MiniSplit Cable—250 ft. roll	S144-250
	14 Gauge, 4 wire MiniSplit Cable—250 ft. roll	SW144-250
	14 Gauge, 4 wire MiniSplit Cable—50 ft. roll	S144-50
Mini Calit Mira	14 Gauge, 4 wire MiniSplit Cable—50 ft. roll	SW144-50
Mini-Split Wire	16 Gauge, 4 wire MiniSplit Cable—250 ft. roll	S164-250
	16 Gauge, 4 wire MiniSplit Cable—250 ft. roll	SW164-250
	16 Gauge, 4 wire MiniSplit Cable—50 ft. roll	S164-50
	16 Gauge, 4 wire MiniSplit Cable—50 ft. roll	SW164-50
Maximum Dand	Condensing Unit Mounting Pad: 16" x 36" x 3"	ULTRILITE1
Mounting Pad	Outdoor Unit 3-1/4 inch Mounting Base (Pair) - Plastic	DSD-400P
Optional Defrost Heater	Optional Defrost Heater	PAC-645BH-E
	Adaptor: 1/2" x 3/8"	MAC-A455JP-E
Port Adapter	Adaptor: 1/2" x 5/8"	MAC-A456JP-E
	Adaptor: 3/8" x 1/2"	MAC-A454JP-E
	Adaptor: 3/8" x 5/8"	PAC-SG76RJ-E
Stand	18" Single Fan Stand	QSMS1801M
	24" Single Fan Stand	QSMS2401M
	Condenser Wall Bracket	QSWB2000M-1
	Condenser Wall Bracket - Stainless Steel Finish	QSWBSS
	Outdoor Unit Stand — 12" High	QSMS1201M

## OUTDOOR UNIT DIMENSIONS: MXZ-3C24NA3

### Unit: inch (mm)



1340 Satellite Boulevard Suwanee, GA 30024 Toll Free: 800-433-4822 www.mehvac.com



FORM# MXZ-3C24NA3 - 202206

### MSZ-GS09NA 9,000 BTU/H WALL-MOUNTED INDOOR UNIT



### Job Name:

System Reference:



Date:

- GENERAL FEATURES
- Slim wall-mounted indoor units provide zone comfort control
- Dual Barrier Coating applied to the heat exchanger, vanes and fan to prevent hydrophilic and hydrophobic dirt build-up
- Optional Microparticle Filter designed to capture PM2.5
- The outdoor unit powers the indoor unit, and should a power outage occur, the system is automatically restarted when power returns
- · Quiet operation
- Smart Set: recalls a preferred preset temperature setting at the touch of a button
- · Built-in backup/auxiliary heater control available
- Multiple fan speed options: Quiet, Low, Medium, High, Super-high, Auto
- Multiple control options available:
  - Back-lit screen handheld remote controller (provided with the unit)
  - kumo cloud<sup>®</sup> smart device app for remote access
  - Third-party interface options
  - $\circ~$  Wired or wireless controllers

	Specifications		System
Unit Type			MSZ-GS09NA
Cooling Capacity <sup>1, 3</sup>		BTU/H	9,000
leating Capacity <sup>2,3</sup>		BTU/H	10,900
	Voltage, Phase, Frequency		208/230, 1, 60
Electrical	Guaranteed Voltage Range	V AC	187 - 253
	Voltage: Indoor - Outdoor, S1-S2	V AC	208/230
	Voltage: Indoor - Outdoor, S2-S3	V DC	24
	Short-circuit Current Rating [SCCR]	kA	5
	MCA	A	1.0
	Fan Motor Full Load Amperage	A	0.5
	Fan Motor Output	W	30
	Airflow Rate at Cooling, Dry	CFM	134-160-222-307-381
	Airflow Rate at Cooling, Wet	CFM	121-144-200-276-343
	Airflow Rate at Heating, Dry	CFM	134-160-222-307-390
	Sound Pressure Level [Cooling]	dB[A]	19-22-30-37-43
ndoor Unit	Sound Pressure Level [Heating]	dB[A]	19-22-30-37-43
	Drain Pipe Size In.		5/8 [15.88]
	Coating on Heat Exchanger	Dual Barrier Coating	
	External Finish Color		Munsell 1.0Y 9.2/0.2
	Unit Dimensions	W x D x H: In. [mm]	31-7/16 x 9-1/8 x 11-5/8 [798 x 232 x 295]
	Package Dimensions	W x D x H: In. [mm]	33-1/2 x 12 x 14 [850 x 300 x 350]
	Unit Weight	Lbs. [kg]	23 [10.4]
	Package Weight	Lbs. [kg]	26 [11.5]
efrigerant	Туре		R410A
	Gas Pipe Size O.D. [Flared]	In.[mm]	3/8 [9.52]
ping	Liquid Pipe Size O.D. [Flared]	In.[mm]	1/4 [6.35]
DTES: Inditions		67 WB // 95 DB, 75 WB 60 WB // 47 DB, 43 WB	

<sup>3</sup>Capacity varies based on the number of indoor units operating and the model of the Multi-zone Outdoor Unit. For reference to connected capacity charts, please refer Multi-zone Outdoor Unit Operational Performance.

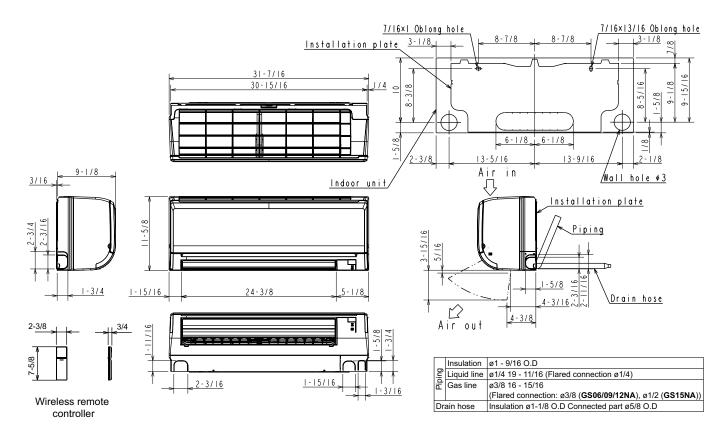
# **INDOOR UNIT ACCESSORIES: MSZ-GS09NA**

Control Interface	BACnet® and Modbus® Interface	PAC-UKPRC001-CN-1
	CN24 Relay Kit	CN24RELAY-KIT-CM3
	IT Extender	PAC-WHS01IE-E
	kumo station <sup>®</sup> for kumo cloud <sup>®</sup>	PAC-WHS01HC-E
	System Control Interface	MAC-334IF-E
	Thermostat Interface	PAC-US444CN-1
	Thermostat Interface	PAC-US445CN-1
	USNAP Adapter	PAC-WHS01UP-E
	Wireless Interface for kumo cloud®	PAC-USWHS002-WF-2
Domoto Sonoor	Wired Remote Sensor	M21EAA307
Remote Sensor	Wireless temperature and humitity sensor for kumo cloud®	PAC-USWHS003-TH-1
	Deluxe Wired MA Remote Controller <sup>†</sup>	PAR-40MAAU
Wired Remote Controller	Simple Ductless Wired Remote Controller	PAC-SDW01RC-1
wired Remote Controller	Simple MA Remote Controller <sup>†</sup>	PAC-YT53CRAU-J
	Touch MA Controller <sup>†</sup>	PAR-CT01MAU-SB
Wireless Remote Controller	kumo touch <sup>™</sup> RedLINK <sup>™</sup> Wireless Controller	MHK2
Wireless Remote Controller	Lockdown bracket for remote controller	RCMKP1CB
	Blue Diamond (Advanced) Mini Condensate Pump w/ Reservoir & Sensor (208/230V) [recommended]	X87-721
	Blue Diamond (MegaBlue Advanced) Condensate Pump w/ Reservoir & Sensor	X87-835
	Blue Diamond Alarm Extension Cable — 6.5 Ft.	C13-192
	Blue Diamond MultiTank — collection tank for use with multiple pumps	C21-014
O	Blue Diamond Sensor Extension Cable — 15 Ft.	C13-103
Condensate	Drain Pan Level Sensor/Control	SS610E
	Fascia Kit for MicroBlue Pump, mounts the MicroBlue and sensor directly beneath indoor unit	T18-016
	Refco Condensate Pump (100-240 VAC)	GOBI-II
	Refco Condensate Pump (100-240 VAC) up to 120,000 BTU/H	СОМВІ
	Sauermann Condensate Pump	SI30-230
	(30A/600V/UL) [fits 2" X 4" utility box] - Black	TAZ-MS303
Disconnect Switch	(30A/600V/UL) [fits 2" X 4" utility box] - White	TAZ-MS303W
<b>5</b> 14	Anti-allergy Enzyme Filter	MAC-408FT-E
Filter	Microparticle (PM2.5) Filter	MAC-EMF515FT-E

NOTES: <sup>†</sup>Requires MAC-334IF-E • M-Series EZ FIT<sup>®</sup> Recessed Ceiling Cassette, Floor-mount and Wall-mount Allows indoor units to connect to an MA Controller: Deluxe MA Remote Controller Simple MA Controller Touch MA Controller

## **INDOOR UNIT DIMENSIONS: MSZ-GS09NA**

#### Unit: inch



1340 Satellite Boulevard Suwanee, GA 30024 Toll Free: 800-433-4822 www.mehvac.com



FORM# MSZ-GS09NA-U1 - 202304

## MSZ-GS12NA 12,000 BTU/H WALL-MOUNTED INDOOR UNIT



### Job Name:

System Reference:



Date:

#### GENERAL FEATURES

- · Slim wall-mounted indoor units provide zone comfort control
- Dual Barrier Coating applied to the heat exchanger, vanes and fan to prevent hydrophilic and hydrophobic dirt build-up
- Optional Microparticle Filter designed to capture PM2.5
- The outdoor unit powers the indoor unit, and should a power outage occur, the system is automatically restarted when power returns
- · Quiet operation
- Smart Set: recalls a preferred preset temperature setting at the touch of a button
- · Built-in backup/auxiliary heater control available
- Multiple fan speed options: Quiet, Low, Medium, High, Super-high, Auto
- Multiple control options available:
  - Back-lit screen handheld remote controller (provided with the unit)
  - kumo cloud<sup>®</sup> smart device app for remote access
  - Third-party interface options
  - $\circ~$  Wired or wireless controllers

Specifications		System	
Unit Type			
Cooling Capacity <sup>1, 3</sup> BTU/H			
	BTU/H	14,400	
Voltage, Phase, Frequency		208/230, 1, 60	
Guaranteed Voltage Range	V AC	187 - 253	
Voltage: Indoor - Outdoor, S1-S2	V AC	208/230	
Voltage: Indoor - Outdoor, S2-S3	V DC	24	
Short-circuit Current Rating [SCCR]	kA	5	
MCA	A	1.0	
Fan Motor Full Load Amperage	A	0.5	
Fan Motor Output	W	30	
Airflow Rate at Cooling, Dry	CFM	134-160-222-307-381	
Airflow Rate at Cooling, Wet	CFM	121-144-200-276-343	
Airflow Rate at Heating, Dry	CFM	134–160–222–307–390	
Sound Pressure Level [Cooling]	dB[A]	19-22-30-37-45	
Sound Pressure Level [Heating]	dB[A]	19-22-30-37-43	
Drain Pipe Size In. [mm]		5/8 [15.88]	
Coating on Heat Exchanger	Dual Barrier Coating		
External Finish Color		Munsell 1.0Y 9.2/0.2	
Unit Dimensions	W x D x H: In. [mm]	31-7/16 x 9-1/8 x 11-5/8 [798 x 232 x 295	
Package Dimensions	W x D x H: In. [mm]	33-1/2 x 12 x 14 [850 x 300 x 350]	
Unit Weight	Lbs. [kg]	23 [10.4]	
Package Weight	Lbs. [kg]	26 [11.5]	
Туре		R410A	
Gas Pipe Size O.D. [Flared]	In.[mm]	3/8 [9.52]	
Liquid Pipe Size O.D. [Flared]	In.[mm]	1/4 [6.35]	
	Unit Type   Voltage, Phase, Frequency   Guaranteed Voltage Range   Voltage: Indoor - Outdoor, S1-S2   Voltage: Indoor - Outdoor, S2-S3   Short-circuit Current Rating [SCCR]   MCA   Fan Motor Full Load Amperage   Fan Motor Output   Airflow Rate at Cooling, Dry   Airflow Rate at Cooling, Wet   Airflow Rate at Cooling]   Sound Pressure Level [Cooling]   Sound Pressure Level [Heating]   Drain Pipe Size   Coating on Heat Exchanger   External Finish Color   Unit Dimensions   Package Dimensions   Unit Weight   Package Weight   Type   Gas Pipe Size O.D. [Flared]	Unit Type     BTU/H   BTU/H     BTU/H   BTU/H     Voltage, Phase, Frequency   Guaranteed Voltage Range   V AC     Guaranteed Voltage Range   V AC   Voltage: Indoor - Outdoor, S1-S2   V AC     Voltage: Indoor - Outdoor, S2-S3   V DC   Short-circuit Current Rating [SCCR]   KA     MCA   A   A   Fan Motor Full Load Amperage   A     Fan Motor Output   W   W   Airflow Rate at Cooling, Dry   CFM     Airflow Rate at Cooling, Dry   CFM   CFM   Sound Pressure Level [Cooling]   dB[A]     Sound Pressure Level [Cooling]   dB[A]   Drain Pipe Size   In. [mm]   Coating on Heat Exchanger     External Finish Color   Unit Dimensions   W x D x H: In. [mm]   Package Dimensions   W x D x H: In. [mm]     Unit Weight   Lbs. [kg]   Package Weight   Lbs. [kg]   Package Weight   Lbs. [kg]     Type   Gas Pipe Size O.D. [Flared]   In.[mm]   In.[mm]   In.[mm]	

<sup>3</sup>Capacity varies based on the number of indoor units operating and the model of the Multi-zone Outdoor Unit. For reference to connected capacity charts, please refer Multi-zone Outdoor Unit Operational Performance.

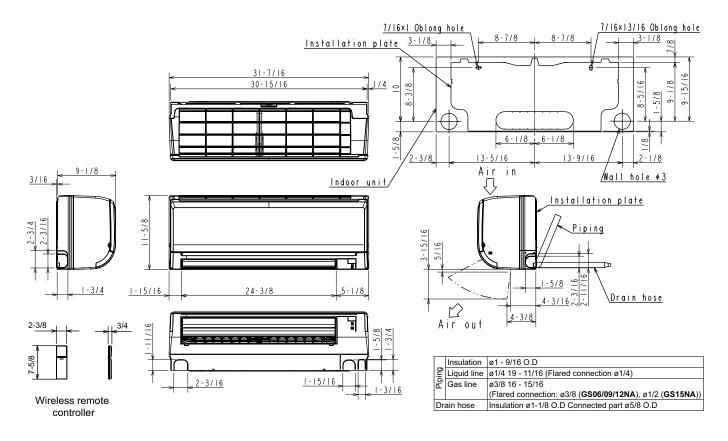
# **INDOOR UNIT ACCESSORIES: MSZ-GS12NA**

Control Interface	BACnet® and Modbus® Interface	PAC-UKPRC001-CN-1
	CN24 Relay Kit	CN24RELAY-KIT-CM3
	IT Extender	PAC-WHS01IE-E
	kumo station <sup>®</sup> for kumo cloud <sup>®</sup>	PAC-WHS01HC-E
	System Control Interface	MAC-334IF-E
	Thermostat Interface	PAC-US444CN-1
	Thermostat Interface	PAC-US445CN-1
	USNAP Adapter	PAC-WHS01UP-E
	Wireless Interface for kumo cloud®	PAC-USWHS002-WF-2
Domoto Sonoor	Wired Remote Sensor	M21EAA307
Remote Sensor	Wireless temperature and humitity sensor for kumo cloud®	PAC-USWHS003-TH-1
	Deluxe Wired MA Remote Controller <sup>†</sup>	PAR-40MAAU
Wired Remote Controller	Simple Ductless Wired Remote Controller	PAC-SDW01RC-1
wired Remote Controller	Simple MA Remote Controller <sup>†</sup>	PAC-YT53CRAU-J
	Touch MA Controller <sup>†</sup>	PAR-CT01MAU-SB
Wireless Remote Controller	kumo touch <sup>™</sup> RedLINK <sup>™</sup> Wireless Controller	MHK2
Wireless Remote Controller	Lockdown bracket for remote controller	RCMKP1CB
	Blue Diamond (Advanced) Mini Condensate Pump w/ Reservoir & Sensor (208/230V) [recommended]	X87-721
	Blue Diamond (MegaBlue Advanced) Condensate Pump w/ Reservoir & Sensor	X87-835
	Blue Diamond Alarm Extension Cable — 6.5 Ft.	C13-192
	Blue Diamond MultiTank — collection tank for use with multiple pumps	C21-014
O	Blue Diamond Sensor Extension Cable — 15 Ft.	C13-103
Condensate	Drain Pan Level Sensor/Control	SS610E
	Fascia Kit for MicroBlue Pump, mounts the MicroBlue and sensor directly beneath indoor unit	T18-016
	Refco Condensate Pump (100-240 VAC)	GOBI-II
	Refco Condensate Pump (100-240 VAC) up to 120,000 BTU/H	СОМВІ
	Sauermann Condensate Pump	SI30-230
	(30A/600V/UL) [fits 2" X 4" utility box] - Black	TAZ-MS303
Disconnect Switch	(30A/600V/UL) [fits 2" X 4" utility box] - White	TAZ-MS303W
<b>5</b> 14	Anti-allergy Enzyme Filter	MAC-408FT-E
Filter	Microparticle (PM2.5) Filter	MAC-EMF515FT-E

NOTES: <sup>†</sup>Requires MAC-334IF-E • M-Series EZ FIT<sup>®</sup> Recessed Ceiling Cassette, Floor-mount and Wall-mount Allows indoor units to connect to an MA Controller: Deluxe MA Remote Controller Simple MA Controller Touch MA Controller

## **INDOOR UNIT DIMENSIONS: MSZ-GS12NA**

#### Unit: inch



1340 Satellite Boulevard Suwanee, GA 30024 Toll Free: 800-433-4822 www.mehvac.com



FORM# MSZ-GS12NA-U1 - 202304