Fresh Living Tip

Refrigerated drawers are the unsung hero of the kitchen. These cold storage models are great for storing large, bulky containers for meal planning and prepping lunches for the week.

FINISH OPTIONS





24" Marvel Refrigerated Drawers

MLDR224

Storage Adaptability

- 5.0 cu. ft. capacity stores (108) 12-oz cans in two large-capacity smooth-glide ball-bearing drawers
- Adjustable quick-grip divider included in top drawer to organize and secure contents

Cooling Performance

- Dynamic cooling technology delivers rapid cool down, frost-free operation and precise temperature stability
- Thermal-efficient cabinet insulates cooling environment and conserves energy while maximizing capacity
- Sound-buffering design

Convenient Controls

- Multifunction controls allow you to select a precise temperature from 34° F to 60° F
- Features easy-to-use settings and options

Fit & Finish

- Elegant midnight black cabinet interior and arctic white drawer interiors
- Arctic white LED lighting brightly illuminates interior for better viewing of contents
- Black toe kick adjustable to 4" with leveling legs

Warranty

• 1-year parts and labor warranty and 5-year sealed system parts warranty



Store as many as 108 cans in two large-capacity smooth-glide drawers. Marvel Refrigerated Drawers offer maximum storage capacity within easy reach and include a convenient quick-grip divider to organize contents.



Stores up to
108
12-ounce cans

DOOR STYLE	MODEL NUMBER		
Solid Stainless Steel	MLDR224-SS61A		
Solid Panel Ready	MLDR224-IS61A		



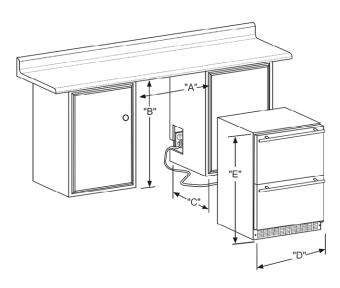


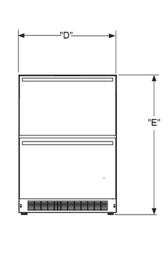


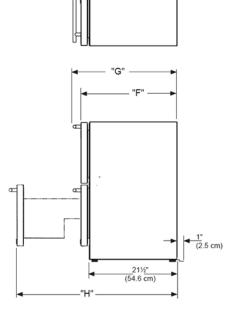












Rough In Dimensions*					
"A"	"B"	"C"			
24"	34-1/4" to 35-1/4"	24"			
(61 CM)	(87 CM to 89.5 CM)	(61 CM)			

Cabinet Dimensions*								
"D"	"E"	"F"	"G"	"H"	"J"			
23-7/8"	33-5/8" TO 34-5/8"	23-5/8"*	26-1/8"*	47-3/4"*	26-1/2"*			
(60.7 CM)	(85.4 CM TO 87.9 CM)	(60 CM)	(66.3 CM)	(146.6 CM)	(67.3 CM)			

^{*}Stainless steel model dimensions only. For panel-ready models, see the owner's guide online at marvelrefrigeration.com.

Capacity5.0 CU. FT.Control TypeElectronicSabbath ModeYesTemperature Range34°F to 60°F

Handle Style Slim (handle not included on panel-ready models)

Hinge Type NA

Interior Lighting White LED

Shelving System Smooth-Glide Drawers

Toe Grille Finish Black

Lock No

Electrical Requirements 115V / 60 Hz / 15A

Cord Length 6 FT.

Shipping Dimensions 28" W x 31" D x 37" H

Shipping Weight 180 LBS
Agency Approval UL
Refrigerant Type R600a

For comprehensive installation instructions, including panel overlay details, please visit marvelrefrigeration.com to access the owner's guide.

