

15" Marvel All Refrigerator

Model # ML15RA

Performance

- Dynamic Cooling Technology[™] delivers the industry's best temperature stability and rapid cool down, tested and proven to cool nearly 2x faster than competitors
- Thermal-efficient cabinet ensures optimum preservation and energy efficiency while maximizing capacity
- Now even quieter operation thanks to exclusive design enhancements to buffer and minimize sound

Storage Capabilities

- 2.7 cu. ft. capacity, stores (72) 12-oz cans
- (2) white steel-framed glass shelves are cantilevered and fully adjustable

Touchpad Controls


- Multifunction Marvel Intuit[™] Integrated Controls allow you to select a precise cabinet temperature from 34° F to 42° F
- Vacation mode conserves energy during times when unit is not in use

Aesthetics

- Pristine white interior easily wipes clean
- Efficient arctic white LED lighting illuminates interior for better viewing
- Easy-to-install panel overlay option features soft-close integrated hinge for a truly flush fit with cabinetry
- Finish options: stainless steel, black or overlay (panel ready)

Additional Convenience

- Close Door Assist System[™] gently and automatically draws door to a close, ensuring door is never accidentally left ajar
- Black toe kick adjustable to 4" with leveling legs
- Filler kit available for 18" wide opening
- 1-year parts and labor warranty, 5-year sealed system parts warranty



Ordering Options

Solid Stainless Steel Door, Right Hinge, Stainless Designer Handle	ML15RAS1RS
Solid Stainless Steel Door, Left Hinge, Stainless Designer Handle	ML15RAS1LS
Black Door, Right Hinge, Black Designer Handle	ML15RAS1RB
Black Door, Left Hinge, Black Designer Handle	ML15RAS1LB
Panel-Ready Solid Overlay Door, Integrated Right Hinge (Handle Not Included)*	ML15RAP2RP
Panel-Ready Solid Overlay Door, Integrated Left Hinge (Handle Not Included)*	ML15RAP2LP

^{*}Easy installation! No panel kit required. Consult your cabinet maker for overlay panel and handle options.



Finish Options



Stainless Steel Frame



Framed Overlay (Panel Ready)*

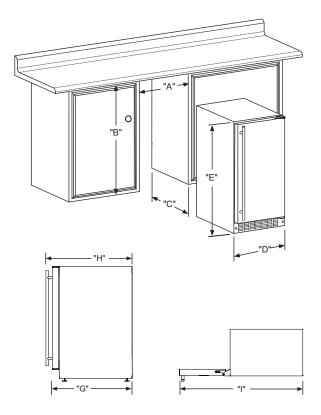


Solid Overlay (Panel Ready)*

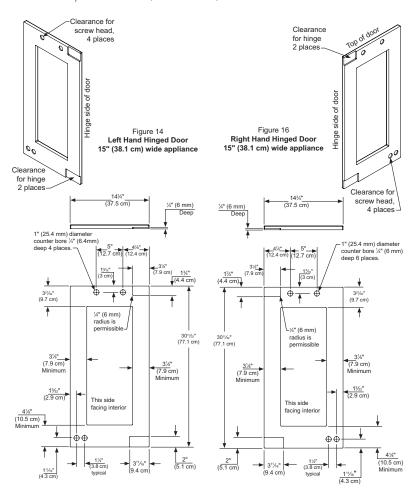


Black Frame

Product Dimensions



Panel Overlay Dimensions (Frame Door)



Rough-In Dimensions

A. Rough-In Width	15"	
B. Rough-In Height	Solid Door	34 to 35"
	Overlay Door	34 1/4 to 35 1/4"
C. Rough-In Depth	24"	

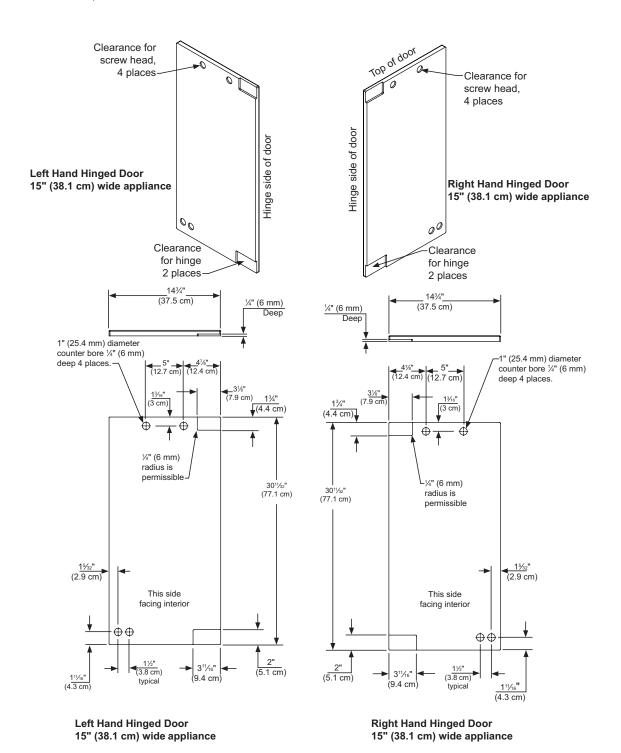
Product Dimensions

D. Width	14 7/8"	
E. Height	Solid Door	33 3/4" to 34 3/4"
	Overlay Door	34" to 35"
F. Depth	21 1/2"	
G. Depth to Front of Door	Solid Door	23 23/32"
	Overlay Door	22 7/8" Without Handle
H. Depth to Handle	25 21/32" (Stainless Steel)	
I. Depth with door at 90°	Solid Door	37 13/32"
	Overlay Door	37 1/2"

Product Features

Interior Cabinet Finish	Black	
Capacity	Up to 72 12-oz cans	
Shelving System	Cantilever	
Shelf Fronts	White Steel-Framed	
Other Storage	NA	
Interior Lighting	White LED	
Toe Grill Finish	Black	
Hinge	Classic Hinge	
Handle	Slim Designer Handle (Panel Overlay Does Not Include Handle)	
Control Type	Intuit [™]	
Temperature Range	34° to 42° F	
Lock	No	
Electrical Requirements	120V / 60Hz / 15A	
Length of Power Cord	6′	
Shipping Weight	125 lbs	
Finishes	Stainless Steel, Overlay, Black	
Vacation Mode	Yes	
Agency Approvals	CSA, ENERGY STAR	

For comprehensive installation instructions, please visit www.marvelrefrigeration.com to access the owner's guide.



For comprehensive installation instructions, please visit www.marvelrefrigeration.com to access the owner's guide.