

12,000 BTU/H SLIM DUCTED IDU

SUBMITTAL COVER SHEET

PROJECT NAME _

LOCATION __


ENGINEER

CONTRACTOR

SUBMITTED BY



DATE _



CAPACITIES		
Cooling Capacity (BTU/hr)	Rated	12000
Heating Capacity (BTU/hr)	Rated	12000
ELECTRICAL DATA		
Voltage/Phase/Frequency	208-230V, 1 Phase, 60 Hz	
LINE SET REQUIREMENTS		
Connection Type	Flare	
Liquid	Ø1/4" (Ø6.35mm)	
Gas	Ø1/2" (Ø12.7mm)	
Drain Port O.D. / Drain Hose I.D.	Ø1" (Ø25mm)	

Width

Depth

Height

Width

Depth

Height

39.2 lbs.

51.0 lbs.

27 9/16"

19 15/16"

7 7/8"

33 7/8"

21 1/4"

11 1/4"

Air Flow (CFM)	Low	177
	Medium	283
	High	353
Туре	DC	
RLA	1.11	
Sound Pressure (dB(A))	Low	33.5
	Medium	36
	High	38
Static Pressure (in wg)	0–0.16	
B	•	

PRODUCT FEATURES

Wired Thermostat Included

INDOOR UNIT FAN DATA

- Auto Restart
- Auto Changeover
- 24-hour Timer



Specifications are subject to change without notice. © 2021 Ferguson Enterprises LLC www.durastar.com

Unit Dimensions

Carton Dimensions

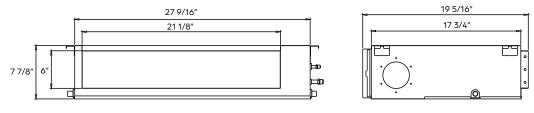
Net Weight

Gross Weight

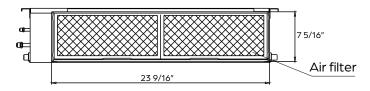


DIMENSIONS - DRAD12F1A

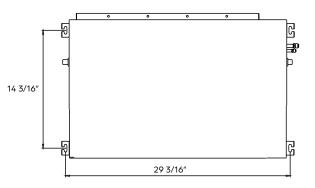
Unit and air outlet dimensions



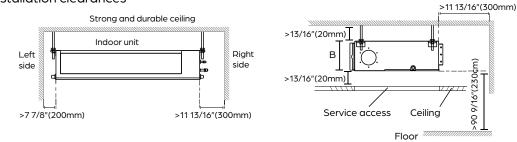
Air inlet dimensions



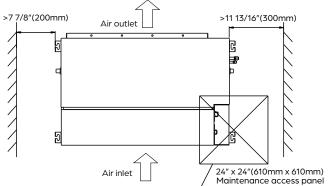
Mounting dimensions for ceiling bolts



Installation clearances



Maintenance access panel




Specifications are subject to change without notice. © 2021 Ferguson Enterprises LLC www.durastar.com



36,000 BTU/H SIRIUS HEAT MULTI-ZONE HEAT PUMP

SUBMITTAL COVER SHEET





PRODUCT FEATURES

- High heating capacity at 0°F
- Variable speed inverter compressor
- Low ambient heating down to -22°F
- Low ambient cooling down to 5°F
- Quiet operation
- Included base pan heater
- Auto restart
- Anti-corrosive coil coating
- Port adaptors included

CAPACIT	TIES	DUCTLESS	MIXED	DUCTED
	Rated ¹	36000	36000	36000
Cooling	at 5°F³	29900	29550	29200
(BTU/hr)	Minimum	15600	16500	17400
	Maximum	41900	42950	44000
	Rated ²	36000	36500	37000
Heating	at 5°F4	36000	34500	33000
(BTU/hr)	Minimum	20000	13650	13300
	Maximum	50300	48650	47000
Nominal ODU Capacity ⁵		360	000	

SYSTEM DATA	
Refrigerant Type	R-410A
Refrigerant Charge (oz.)	162
Design Pressure (PSIG)	550/340
Outdoor Coil Coating	Golden Fin Coating

EFFICIENCY DATA	DUCTLESS	MIXED	DUCTED
SEER2	20.00	19.50	19.00
EER2	12.50	12.10	11.70
HSPF2	9.70	9.85	10.00
SEER	20.00	19.50	19.00
EER	12.50	11.90	11.30
HSPF	10.80	10.90	11.00
COP at 47 °F	3.52	3.63	3.74
COP at 5 °F	1.90	1.80	1.70





DURASTAR

36,000 BTU/H SIRIUS HEAT MULTI-ZONE HEAT PUMP

SPECIFICATIONS - DRA4H36M1A

SIRIUS HEAT

LINE SET REQUIREMENTS		
Connection Type	Flare	
Liquid	4 x Ø1/4" (Ø6.35mm)	
Gas	3 x Ø3/8" (Ø9.52mm) 1 x Ø1/2" (Ø12.7mm)	
Refrigeration Adaptors Included	3 x 3/8"1/2" 1 x 1/2"3/8" 1 x 1/4"3/8" 1 x 1/2"5/8"	
Minimum Indoor Units Connected	2	
Pre-Charge Length	98'	
Maximum Length (combined IDUs)	262'	
Maximum Length (per IDU)	115'	
Minimum Length (per IDU)	10'	
Max. Height Differential between IDU and ODU	49'	
Max. Height Differential between IDUs	33'	
Additional Refrigerant for Ø1/4" Liquid Pipe (oz./ft)	0.161	
Additional Refrigerant for Ø3/8" Liquid Pipe (oz/ft)	0.322	

ELECTRICAL DATA	DUCTLESS DUCTED	
Voltage/Phase/Frequency	208-230V, 1 Phase, 60 H;	
Voltage Range	187-253V	
Recommended Breaker (Amps)	60	
Minimum Circuit Ampacity (Amps)	40	
Communication Wire Size	14*4 AWG Stranded	
Rated Current - Cooling (Amps) ¹	13.2	14.2
Rated Current - Heating (Amps) ²) ² 13.7 12.9	

¹ AHRI Rated at 95°F (AFull).

² AHRI Rated at 47°F (H1Full).

³ Sensible Capacity: Indoor 80°F DB, 67°F WB // Outdoor 5°F DB, 4°F WB ⁴ AHRI Rated Capacity at 5°F (H42)

⁵ If the total indoor unit load exceeds the nominal capacity of the outdoor unit, the practical output capacity of each indoor unit will be correspondingly reduced. This situation is very evident during heating mode.

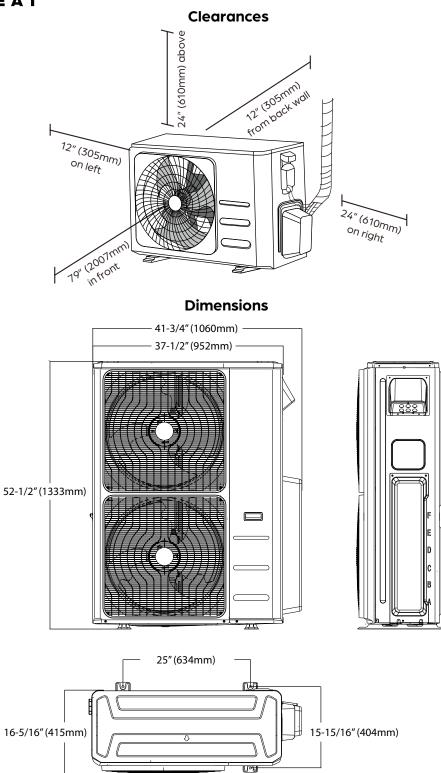
OUTDOOR UNIT DATA		
Unit Dimensions	Width	37-1/2"
	Depth	16-5/16"
	Height	52-1/2"
Carton Dimensions	Width	43-1/8"
	Depth	19–1/2"
	Height	58–1/4"
Net Weight	223 lbs.	
Gross Weight	254 lbs.	
Cooling Operating Temperature	5°F – 122°F	
Heating Operating Temperature	-22°F - 75°F	
Airflow (CFM)	4500	
Sound Pressure (dB(A))	62	
Fan Speed (r/min)	Low	750
	Medium	800
	Medium	850
	High	900
Fan Motor Current Type	DC	

COMPRESSOR	
Туре	DC Inverter Twin Cylinder Rotary
Oil Type	VG74
Oil Charge (oz.)	47 (1400 mL)



36,000 BTU/H SIRIUS HEAT MULTI-ZONE HEAT PUMP

ODU DIMENSIONS - DRA4H36M1A



NOTE

• Illustrations in this document are for explanatory purposes. The actual shape of your mini-split equipment may vary slightly.