

9,000 BTU/H WALL MOUNTED IDU

SUBMITTAL COVER SHEET

PROJECT NAME	
ARCHITECT	
	DATE



SPECIFICATIONS		
Cooling Capacity (BTU/hr)	9000	
Heating Capacity (BTU/hr)	100	000
Voltage/Phase/Frequency	208-230V, 1	Phase, 60 Hz
Voltage Range	187-:	253V
	Low	153
Indoor Unit Air Flow (CFM)	Medium	194
	High	291
Moisture Removal (Pints/day)	37.20	
Drain Port O.D.	Ø5/8" (Ø16mm)	
Recommended Breaker (Amps)	15	
	Low	23.5
Sound Pressure (dB(A))	Medium	35
	High	40
Refrigerant	R410A	

PRODUCT FEATURES

- Wireless Remote Control with "Follow Me" Technology
- Single or Multizone compatible
- High efficiency SEER rating, up to 24
- Sleep Mode
- Turbo Mode
- 24-Hour Timer Feature
- Anti-corrosive fin coating

LINE SET REQUIREMENTS		
Connection Type	Flare	
Liquid	Ø1/4" (Ø6.35mm)	
Gas	Ø3/8" (Ø9.52mm)	

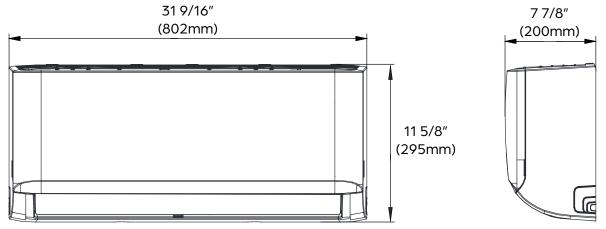
DIMENSIONS AND WEIGHT		
	Width	31 9/16"
Unit Dimensions	Depth	7 7/8"
	Height	11 5/8"
Carton Dimensions	Width	34 7/16"
	Depth	11 1/4"
	Height	14 15/16"
Net Weight	19 lbs.	
Gross Weight	24.	3 lbs.



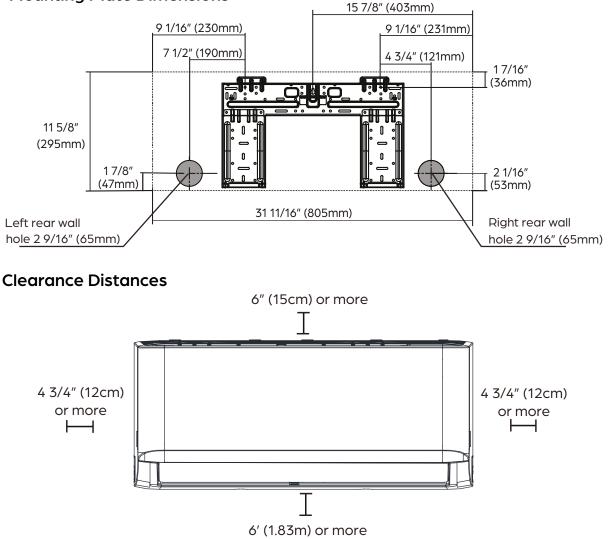


IDU DIMENSIONS - DRAW09F1B

Unit Dimensions



Mounting Plate Dimensions





18,000 BTU/H WALL MOUNTED IDU

SUBMITTAL COVER SHEET

PROJECT NAME _____

ARCHITECT _____

ENGINEER __

SUBMITTED BY

Indoor Unit (IDU):	Wireless Remote
DRAW18F1B	Control

SPECIFICATIONS		
Cooling Capacity (BTU/hr)	180	000
Heating Capacity (BTU/hr)	180	000
Voltage/Phase/Frequency	208-230V, 1	Phase, 60 Hz
Voltage Range	187-3	253V
	Low	382
Indoor Unit Air Flow (CFM)	Medium	459
	High	531
Moisture Removal (Pints/day)	87.36	
Drain Port O.D.	Ø5/8" (Ø16mm)	
Recommended Breaker (Amps)	15	
	Low	25
Sound Pressure (dB(A))	Medium	41
	High	46
Refrigerant	R410A	

_____ DATE _____

PRODUCT FEATURES

- Wireless Remote Control with "Follow Me" Technology
- Single or Multizone compatible
- High efficiency SEER rating, up to 24
- Sleep Mode
- Turbo Mode
- 24-Hour Timer Feature
- Anti-corrosive fin coating

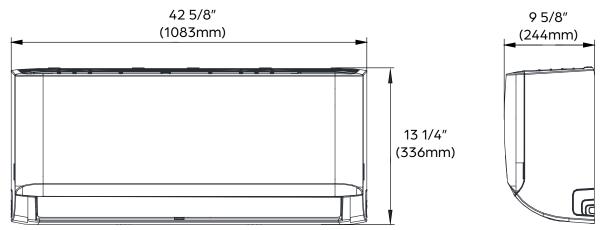
LINE SET REQUIREMENTS		
Connection Type	Flare	
Liquid	Ø1/4" (Ø6.35mm)	
Gas	Ø1/2" (Ø12.7mm)	

DIMENSIONS AND WEIGHT		
	Width	42 5/8"
Unit Dimensions	Depth	9 5/8"
	Height	13 1/4"
Carton Dimensions	Width	45 1/2"
	Depth	12 3/8"
	Height	16 5/16"
Net Weight	29.5 lbs.	
Gross Weight	37.	5 lbs.

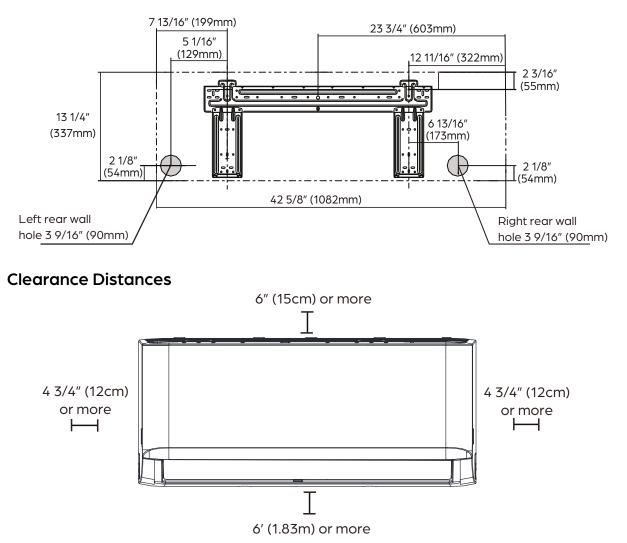




Unit Dimensions




Mounting Plate Dimensions






48,000 BTU/H MULTI-ZONE HEAT PUMP SYSTEM

SUBMITTAL COVER SHEET





PRODUCT FEATURES

- Variable speed inverter compressor
- Quiet operation
- Low ambient heating down to -13 $^{\circ}\text{F}$
- Low ambient cooling down to 5 $^\circ\mathrm{F}$
- Included base pan heater
- Auto restart
- Anti-corrosive coil coating
- Port adaptors included

CAPACITIES		DUCTLESS	MIXED	DUCTED
	Rated ¹	48000	48500	49000
Cooling	at 5 °F³	36410	35280	34150
(BTU/hr)	Minimum	11600	15500	19400
	Maximum	49700	50350	51000
	Rated ²	48000	49000	50000
Heating	at 5 °F4	27040	28180	29320
(BTU/hr)	Minimum	33000	24250	15500
	Maximum	52900	54450	56000
Nominal IDU Capacity ⁵ (Min/Max)		24000/	/60000	

SYSTEM DATA		
Refrigerant Type	R-410A	
Refrigerant Charge (oz.)	162	
Design Pressure (PSIG)	550/340	
Outdoor Coil Coating	Golden Fin Coating	

EFFICIENCY DATA	DUCTLESS	MIXED	DUCTED
SEER2	21.10	20.80	20.50
EER2	11.00	10.90	10.80
HSPF2	9.50	9.60	9.70
SEER	21.00	20.75	20.50
EER	11.00	10.55	10.10
HSPF	10.50	11.00	11.50
COP at 47 °F	3.22	3.39	3.57
COP at 5 °F	1.63	1.67	1.70





1



48,000 BTU/H MULTI-ZONE HEAT PUMP SYSTEM

SPECIFICATIONS - DRA5U48M1B

LINE SET REQUIREMENTS		
Connection Type	Flare	
Liquid	5 x Ø1/4" (Ø6.35mm)	
Gas	3 x Ø3/8" (Ø9.52mm) 2 x Ø1/2" (Ø12.7mm)	
Refrigeration Adaptors Included	3 x 3/8"1/2" 2 x 1/2"3/8" 2 x 1/4"3/8" 2 x 1/2"5/8"	
Minimum Indoor Units Connected	2	
Pre-Charge Length	37.5'	
Maximum Length (combined IDUs)	262'	
Maximum Length (per IDU)	115'	
Minimum Length (per IDU)	10'	
Max. Height Differential between IDU and ODU	33'	
Additional Refrigerant for Ø1/4" Liquid Pipe (oz./ft)	0.161	
Additional Refrigerant for Ø3/8" Liquid Pipe (oz/ft)	0.322	

ELECTRICAL DATA	DUCTLESS	DUCTED
Voltage/Phase/Frequency	208-230V, 1 Phase, 60 Hz	
Voltage Range	187-253V	
Recommended Breaker (Amps)	60	
Minimum Circuit Ampacity (Amps)	40	
Communication Wire Size	14*4 AWG Stranded	
Rated Current - Cooling (Amps) ¹	20	21.5
Rated Current - Heating (Amps) ²	20	18.2

¹ Measured at 95 °F.

² Measured at 47 °F.

 3 Sensible Capacity: Indoor 80 °F DB, 67 °F WB // Outdoor 5 °F DB, 4 °F WB 4 Maximum Capacity: Indoor 70 °F DB, 67 °F WB // Outdoor 5 °F DB, 4 °F WB 5 If the total indoor unit load exceeds the nominal capacity of the outdoor unit, the practical output capacity of each indoor unit will be correspondingly reduced. This situation is very evident during heating mode.

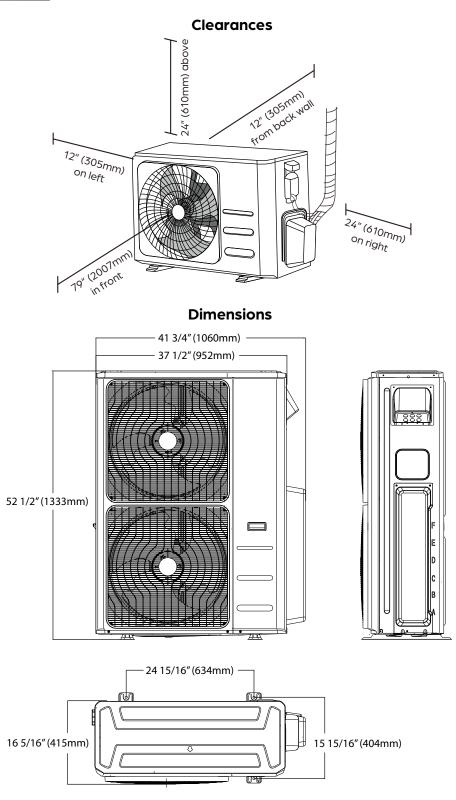
OUTDOOR UNIT DATA		
Unit Dimensions	Width	37 1/2"
	Depth	16 5/16"
	Height	52 1/2"
Carton Dimensions	Width	43 1/8"
	Depth	19 1/2"
	Height	55 1/4"
Net Weight	225 lbs.	
Gross Weight	256 lbs.	
Cooling Operating Temperature	5 °F – 122 °F	
Heating Operating Temperature	–13 °F – 75 °F	
Airflow (CFM)	4500	
Sound Pressure (dB(A))	62	
Fan Speed (r/min)	Low	750
	Medium	800
	Medium	850
	High	900
Fan Motor Current Type	DC	

COMPRESSOR	
Туре	DC Inverter Twin Cylinder Rotary
Oil Type	VG74
Oil Charge (oz.)	47 (1400 ml)



48,000 BTU/H MULTI-ZONE HEAT PUMP SYSTEM

ODU DIMENSIONS - DRA5U48M1B



NOTE

Illustrations in this document are for explanatory purposes. The actual shape of your mini-split equipment may vary slightly.