

# 9,000 BTU/H WALL MOUNTED IDU

SUBMITTAL COVER SHEET

PROJECT NAME		
REFERENCE		
SUBMITTED BY	DATE	

Indoor Unit (IDU):	Wireless Remote	
DRAW09F1B	Control	

### **PRODUCT FEATURES**

- Wireless Remote Control with "Follow Me" Technology
- Single or Multizone compatible
- High efficiency SEER rating, up to 24
- Sleep Mode
- Turbo Mode
- 24-Hour Timer Feature
- Anti-corrosive fin coating

SPECIFICATIONS		
Cooling Capacity (BTU/hr)	9000	
Heating Capacity (BTU/hr)	100	000
Voltage/Phase/Frequency	208-230V, 1	Phase, 60 Hz
Voltage Range	187-2	253V
	Low	153
Indoor Unit Air Flow (CFM)	Medium	194
	High	291
Moisture Removal (Pints/day)	37.20	
Drain Port O.D.	Ø5/8" (Ø16mm)	
Recommended Breaker (Amps)	15	
	Low	23.5
Sound Pressure (dB(A))	Medium	35
	High	40
Refrigerant	R410A	

LINE SET REQUIREMENTS		
Connection Type	Flare	
Liquid	Ø1/4" (Ø6.35mm)	
Gas	Ø3/8" (Ø9.52mm)	

DIMENSIONS AND WEIGHT		
	Width	31 9/16"
Unit Dimensions	Depth	7 7/8"
	Height	11 5/8"
Carton Dimensions	Width	34 7/16"
	Depth	11 1/4"
	Height	14 15/16"
Net Weight	19 lbs.	
Gross Weight	24.3 lbs.	









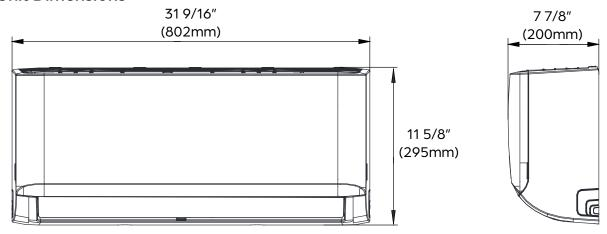
Right rear wall

hole 2 9/16" (65mm)



**IDU DIMENSIONS - DRAW09F1B** 

### **Unit Dimensions**



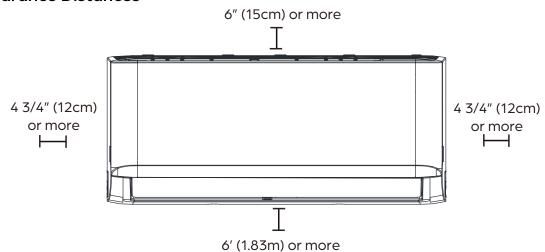
# Mounting Plate Dimensions 9 1/16" (230mm) 7 1/2" (190mm) 11 5/8" (295mm) 17/8" (47mm) 15 7/8" (403mm) 9 1/16" (231mm) 4 3/4" (121mm) 1 7/16" (36mm) 2 1/16" (53mm)

31 11/16" (805mm)

### **Clearance Distances**

Left rear wall

hole 2 9/16" (65mm)






# 36,000 BTU/H MULTI-ZONE HEAT PUMP SYSTEM

SUBMITTAL COVER SHEET

DDO IECT NAME	
PROJECT NAME	
LOCATION	
ARCHITECT	
ENGINEER	
CONTRACTOR	
REFERENCE	
SUBMITTED BY	DATE



### **PRODUCT FEATURES**

- Variable speed inverter compressor
- Quiet operation
- Low ambient heating down to  $-13\,^{\circ}F$
- $\bullet\,$  Low ambient cooling down to 5 °F
- Included base pan heater
- Auto restart
- · Anti-corrosive coil coating
- Port adaptors included

CAPACITIES		DUCTLESS	MIXED	DUCTED
	Rated <sup>1</sup>	36000	36000	36000
Cooling	at 5 °F³	29370	29000	28630
(BTU/hr)	Minimum	9200	8994	8789
	Maximum	40160	40224	40288
	Rated <sup>2</sup>	37000	37000	37000
Heating	at 5 °F <sup>4</sup>	24670	24390	24110
(BTU/hr)	Minimum	8500	7700	6900
	Maximum	46600	46612	46624
Nominal IDU Capacity <sup>5</sup> (Min/Max)		18000/	<sup>7</sup> 48000	

SYSTEM DATA	
Refrigerant Type	R-410A
Refrigerant Charge (oz.)	134.04
Design Pressure (PSIG)	550/340
Outdoor Coil Coating	Golden Fin Coating

EFFICIENCY DATA	DUCTLESS	MIXED	DUCTED
SEER2	23.10	21.55	20.00
EER2	10.60	10.80	11.00
HSPF2	9.60	9.40	9.20
SEER	21.80	20.65	19.50
EER	10.50	10.75	11.00
HSPF	11.50	11.10	10.70
COP at 47 °F	3.00	3.30	3.60
COP at 5 °F	1.77	1.73	1.68







# 36,000 BTU/H MULTI-ZONE HEAT PUMP SYSTEM

SPECIFICATIONS - DRA4U36M1B

LINE SET REQUIREMENTS			
Connection Type	Flare		
Liquid	4 x Ø1/4" (Ø6.35mm)		
Gas	3 x Ø3/8" (Ø9.52mm) 1 x Ø1/2" (Ø12.7mm)		
3 x 3/8"1/2 1 x 1/2"3/8 1 x 1/4"3/8 1 x 1/2"5/8			
Minimum Indoor Units Connected	2		
Pre-Charge Length	30'		
Maximum Length (combined IDUs)	262'		
Maximum Length (per IDU)	115'		
Minimum Length (per IDU)	10'		
Max. Height Differential between IDU and ODU	49'		
Additional Refrigerant for Ø1/4" Liquid Pipe (oz./ft)	0.161		
Additional Refrigerant for Ø3/8" Liquid Pipe (oz/ft)	0.322		

ELECTRICAL DATA	DUCTLESS	DUCTED
Voltage/Phase/Frequency	208–230V, 1 Phase, 60 Hz	
Voltage Range	187-2	253V
Recommended Breaker (Amps)	40	
Minimum Circuit Ampacity (Amps)	25	
Communication Wire Size	14*4 AWG Stranded	
Rated Current – Cooling (Amps) <sup>1</sup>	15.4 14.8	
Rated Current – Heating (Amps) <sup>2</sup>	15.4	13.0

 $<sup>^{\</sup>rm 1}$  Measured at 95 °F.

OUTDOOR UNIT DATA			
	Width	37 1/4"	
Unit Dimensions	Depth	16 1/8"	
	Height	31 7/8"	
	Width	42 15/16"	
Carton Dimensions	Depth	19 11/16"	
	Height	34 13/16"	
Net Weight	169 lbs.		
Gross Weight	181 lbs.		
Cooling Operating Temperature	5 °F – 122 °F		
Heating Operating Temperature	-13 °F - 75 °F		
Airflow (CFM)	2147		
Sound Pressure (dB(A))	63		
	Low	750	
Fan Speed (r/min)	Medium	900	
	High	1000	
Fan Motor Current Type	DC		

COMPRESSOR	
Туре	DC Inverter Twin Cylinder Rotary
Oil Type	VG74
Oil Charge (oz.)	33.8 (1000 ml)

<sup>&</sup>lt;sup>2</sup> Measured at 47 °F.

 $<sup>^3</sup>$  Sensible Capacity: Indoor 80 °F DB, 67 °F WB // Outdoor 5 °F DB, 4 °F WB

<sup>&</sup>lt;sup>4</sup>Maximum Capacity: Indoor 70 °F DB, 67 °F WB // Outdoor 5 °F DB, 4 °F WB

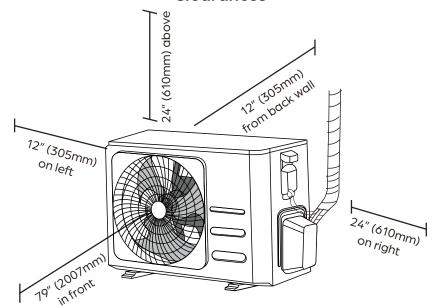
<sup>&</sup>lt;sup>5</sup> If the total indoor unit load exceeds the nominal capacity of the outdoor unit, the practical output capacity of each indoor unit will be correspondingly reduced. This situation is very evident during heating mode.



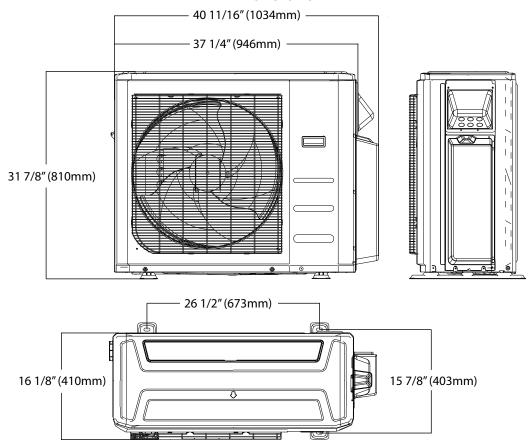
# 38,000 BTU/H MULTI-ZONE HEAT PUMP SYSTEM

ODU DIMENSIONS - DRA4U36M1B

### **Clearances**



# **Dimensions**





### NOTE

Illustrations in this document are for explanatory purposes. The actual shape of your mini–split equipment may vary slightly.