

12,000 BTU/H WALL MOUNTED IDU

SUBMITTAL COVER SHEET

PROJECT NAME	
ARCHITECT	
SUBMITTED BY	DATE

Indoor Unit (IDU):	Wireless Remote
DRAW12F1B	Control

SPECIFICATIONS		
Cooling Capacity (BTU/hr)	12000	
Heating Capacity (BTU/hr)	120	000
Voltage/Phase/Frequency	208-230V, 1	Phase, 60 Hz
Voltage Range	187-:	253V
	Low	153
Indoor Unit Air Flow (CFM)	Medium	194
	High	291
Moisture Removal (Pints/day)	78.24	
Drain Port O.D.	Ø5/8" (Ø16mm)	
Recommended Breaker (Amps)	15	
	Low	25
Sound Pressure (dB(A))	Medium	36
	High	42
Refrigerant	R410A	

PRODUCT FEATURES

- Wireless Remote Control with "Follow Me" Technology
- Single or Multizone compatible
- High efficiency SEER rating, up to 22.2
- Sleep Mode
- Turbo Mode
- 24-Hour Timer Feature
- Anti-corrosive fin coating

LINE SET REQUIREMENTS	
Connection Type	Flare
Liquid	Ø1/4" (Ø6.35mm)
Gas	Ø1/2" (Ø12.7mm)

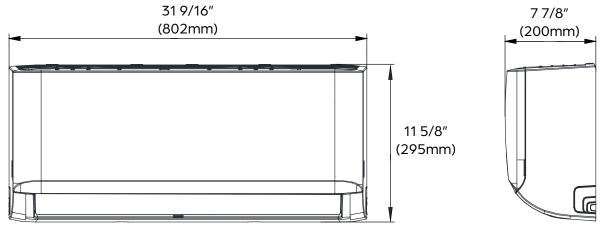
DIMENSIONS AND WEIGHT		
	Width	31 9/16"
Unit Dimensions	Depth	7 7/8"
	Height	11 5/8"
Carton Dimensions	Width	34 7/16"
	Depth	11 1/4"
	Height	14 15/16"
Net Weight	18.7 lbs.	
Gross Weight	24.	3 lbs.



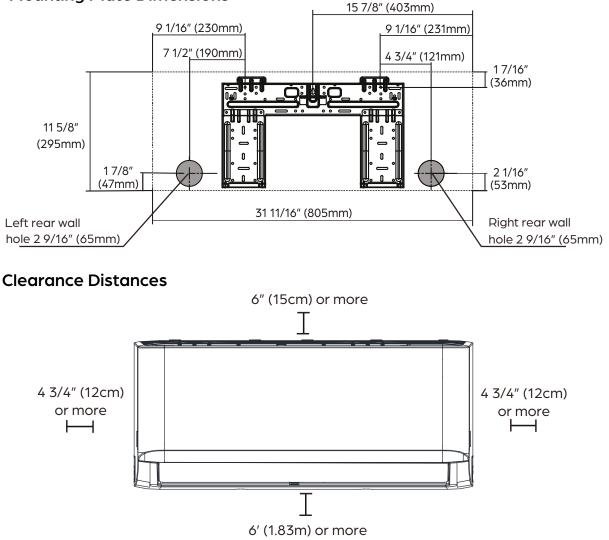


IDU DIMENSIONS - DRAW12F1B

Unit Dimensions




Mounting Plate Dimensions





18,000 BTU/H MULTI-ZONE HEAT PUMP SYSTEM

SUBMITTAL COVER SHEET





PRODUCT FEATURES

- Variable speed inverter compressor
- Quiet operation
- Low ambient heating down to -13 $^{\circ}\text{F}$
- Low ambient cooling down to 5 $^\circ\mathrm{F}$
- Included base pan heater
- Auto restart
- Anti-corrosive coil coating
- Port adaptors included

CAPACIT	TIES	DUCTLESS	MIXED	DUCTED
	Rated ¹	18000	18000	18000
Cooling	at 5 °F³	16100	16320	16540
(BTU/hr)	Minimum	4950	4400	3850
	Maximum	23000	22700	22400
	Rated ²	19000	19000	19000
Heating	at 5 °F4	11280	12290	13300
(BTU/hr)	Minimum	4900	4975	5050
	Maximum	23000	23700	24400
Nominal IDU Capacity ⁵ (Min/Max)		12000/	/24000	

SYSTEM DATA	
Refrigerant Type	R-410A
Refrigerant Charge (oz.)	65.26
Design Pressure (PSIG)	550/340
Outdoor Coil Coating	Golden Fin Coating

EFFICIENCY DATA	DUCTLESS	MIXED	DUCTED
SEER2	21.00	20.00	19.00
EER2	12.50	12.25	12.00
HSPF2	10.20	10.00	9.80
SEER	21.50	20.25	19.00
EER	12.50	12.25	12.00
HSPF	10.60	10.70	10.80
COP at 47 °F	3.70	3.70	3.80
COP at 5 °F	1.85	1.94	2.03







18,000 BTU/H MULTI-ZONE HEAT PUMP SYSTEM

SPECIFICATIONS - DRA2U18M1B

LINE SET REQUIREMENTS	
Connection Type	Flare
Liquid	2 x Ø1/4" (Ø6.35mm)
Gas	2 x Ø3/8" (Ø9.52mm)
Refrigeration Adaptors Included	2 x 3/8"1/2"
Minimum Indoor Units Connected	2
Pre-Charge Length	49'
Maximum Length (combined IDUs)	131'
Maximum Length (per IDU)	82'
Minimum Length (per IDU)	10'
Max. Height Differential between IDU and ODU	49'
Additional Refrigerant for Ø1/4" Liquid Pipe (oz./ft)	0.161

ELECTRICAL DATA	DUCTLESS DUCTED	
Voltage/Phase/Frequency	208-230V, 1 Phase, 60 Hz	
Voltage Range	187-253V	
Recommended Breaker (Amps)	25	
Minimum Circuit Ampacity (Amps)	18	
Communication Wire Size	14*4 AWG Stranded	
Rated Current - Cooling (Amps) ¹	6.4 6.7	
Rated Current - Heating (Amps) ²	6.7 6.5	

¹ Measured at 95 °F.

OUTDOOR UNIT DATA		
	Width	35 1/16"
Unit Dimensions	Depth	13 7/16"
	Height	26 1/2"
	Width	40 9/16"
Carton Dimensions	Depth	17 1/4"
	Height	29 1/2"
Net Weight	100.3 lbs.	
Gross Weight	108.7 lbs.	
Cooling Operating Temperature	5 °F – 122 °F	
Heating Operating Temperature	–13 °F – 75 °F	
Airflow (CFM)	1765	
Sound Pressure (dB(A))	58.5	
	Low	500
Fan Speed (r/min)	High	750
Fan Motor Current Type	DC	

COMPRESSOR	
Туре	DC Inverter Twin Cylinder Rotary
Oil Type	VG74
Oil Charge (oz.)	15.2 (450 ml)

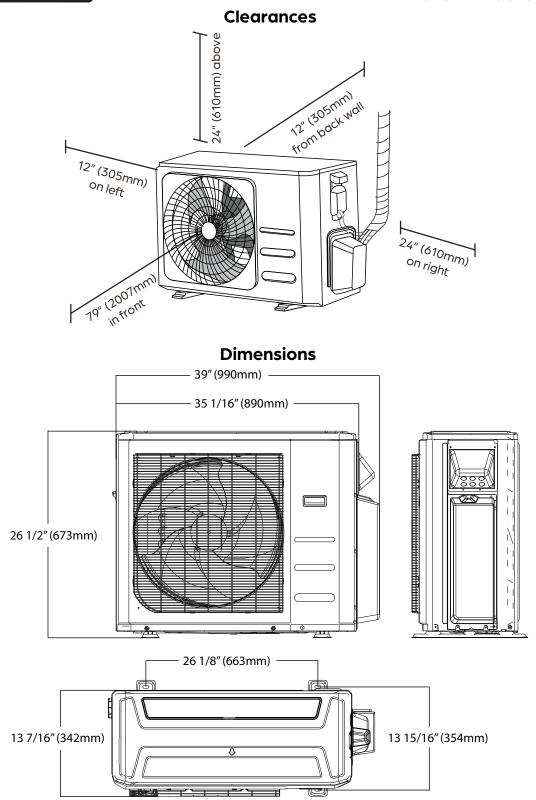
 $^{^{\}rm 2}$ Measured at 47 °F.

³ Sensible Capacity: Indoor 80 °F DB, 67 °F WB // Outdoor 5 °F DB, 4 °F WB ⁴ Maximum Capacity: Indoor 70 °F DB, 67 °F WB // Outdoor 5 °F DB, 4 °F WB ⁵ If the total indoor unit load exceeds the nominal capacity of the outdoor unit, the practical output capacity of each indoor unit will be correspondingly reduced. This situation is very evident during heating mode.



18,000 BTU/H MULTI-ZONE HEAT PUMP SYSTEM

ODU DIMENSIONS - DRA2U18M1B



NOTE

Illustrations in this document are for explanatory purposes. The actual shape of your mini-split equipment may vary slightly.