


9,000 BTU/H SLIM DUCTED IDU

SUBMITTAL COVER SHEET

PROJECT NAME		
LOCATION		
LOCATION		
ARCHITECT		
ENGINEER		
CONTRACTOR		
REFERENCE		
CUDAUTTED DV	D.4TE	
SUBMITTED BY	DATE	



CAPACITIES		
Cooling Capacity (BTU/hr)	Rated 9000	
Heating Capacity (BTU/hr)	Rated	10000
ELECTRICAL DATA		
Voltage/Phase/Frequency	208-230V, 1 Phase, 60 Hz	
LINE SET REQUIREMENTS		
Connection Type	Flare	
Liquid	Ø1/4" (Ø6.35mm)	
Gas	Ø3/8" (Ø9.52mm)	
Drain Port O.D. / Drain Hose I.D.	Ø1" (Ø25mm)	
INDOOD UNIT DIMENSIONS		

INDOOR UNIT DIMENSIONS		
Unit Dimensions	Width	27 9/16"
	Depth	19 15/16"
	Height	7 7/8"
Carton Dimensions	Width	33 7/8"
	Depth	21 1/4"
	Height	11 1/4"
Net Weight	39.0 lbs.	
Gross Weight	50.0 lbs.	

INDOOR UNIT FAN DATA		
	Low	177
Air Flow (CFM)	Medium	283
	High	353
Туре	DC	
RLA	1.11	
	Low	32
Sound Pressure (dB(A))	Medium	35
	High	38
Static Pressure (in wg)	0-0.16	

PRODUCT FEATURES

- Wired Thermostat Included
- Auto Restart
- Auto Changeover
- 24-hour Timer



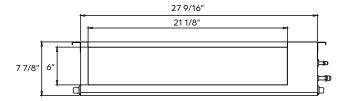


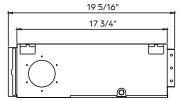


9,000 BTU/H SLIM DUCTED IDU

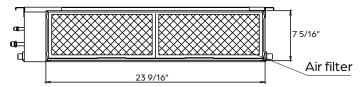
DIMENSIONS - DRAD09F1A

Unit and air outlet dimensions

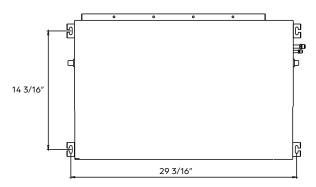




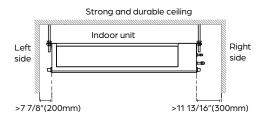
Air inlet dimensions

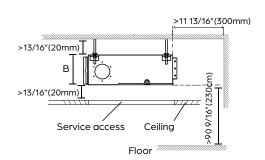


Mounting dimensions for ceiling bolts

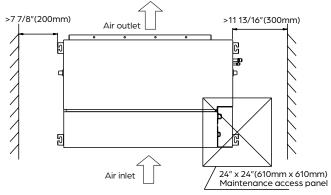


Installation clearances





Maintenance access panel





18,000 BTU/H MULTI-ZONE HEAT PUMP SYSTEM

SUBMITTAL COVER SHEET

DDG IECTAIANE	
PROJECT NAME	
LOCATION	
ARCHITECT	
ENGINEER	
CONTRACTOR	
REFERENCE	
SUBMITTED BY	DATE



PRODUCT FEATURES

- Variable speed inverter compressor
- Quiet operation
- Low ambient heating down to $-13\,^{\circ}F$
- $\bullet\,$ Low ambient cooling down to 5 °F
- Included base pan heater
- Auto restart
- · Anti-corrosive coil coating
- · Port adaptors included

CAPACIT	ΓIES	DUCTLESS	MIXED	DUCTED
	Rated ¹	18000	18000	18000
Cooling	at 5 °F³	16100	16320	16540
(BTU/hr)	Minimum	4950	4400	3850
	Maximum	23000	22700	22400
	Rated ²	19000	19000	19000
 Heating	at 5 °F ⁴	11280	12290	13300
(BTU/hr)	Minimum	4900	4975	5050
	Maximum	23000	23700	24400
Nominal IDU Capacity ⁵ (Min/Max)		12000/	/24000	

SYSTEM DATA	
Refrigerant Type	R-410A
Refrigerant Charge (oz.)	65.26
Design Pressure (PSIG)	550/340
Outdoor Coil Coating	Golden Fin Coating

EFFICIENCY DATA	DUCTLESS	MIXED	DUCTED
SEER2	21.00	20.00	19.00
EER2	12.50	12.25	12.00
HSPF2	10.20	10.00	9.80
SEER	21.50	20.25	19.00
EER	12.50	12.25	12.00
HSPF	10.60	10.70	10.80
COP at 47 °F	3.70	3.70	3.80
COP at 5 °F	1.85	1.94	2.03







18,000 BTU/H MULTI-ZONE HEAT PUMP SYSTEM

SPECIFICATIONS - DRA2U18M1B

LINE SET REQUIREMENTS		
Connection Type	Flare	
Liquid	2 x Ø1/4" (Ø6.35mm)	
Gas	2 x Ø3/8" (Ø9.52mm)	
Refrigeration Adaptors Included	2 x 3/8"1/2"	
Minimum Indoor Units Connected	2	
Pre-Charge Length	49'	
Maximum Length (combined IDUs)	131'	
Maximum Length (per IDU)	82'	
Minimum Length (per IDU)	10'	
Max. Height Differential between IDU and ODU	49'	
Additional Refrigerant for Ø1/4" Liquid Pipe (oz./ft)	0.161	

ELECTRICAL DATA	DUCTLESS	DUCTED
Voltage/Phase/Frequency	208–230V, 1 Phase, 60 Hz	
Voltage Range	187-2	253V
Recommended Breaker (Amps)	25	
Minimum Circuit Ampacity (Amps)	18	
Communication Wire Size	14*4 AWG Stranded	
Rated Current – Cooling (Amps) ¹	6.4 6.7	
Rated Current - Heating (Amps) ² 6.7 6.5		6.5

 $^{^{\}rm 1}$ Measured at 95 °F.

OUTDOOR UNIT DATA		
	Width	35 1/16"
Unit Dimensions	Depth	13 7/16"
	Height	26 1/2"
	Width	40 9/16"
Carton Dimensions	Depth	17 1/4"
	Height	29 1/2"
Net Weight	100.3 lbs.	
Gross Weight	108.7 lbs.	
Cooling Operating Temperature	5 °F - 122 °F	
Heating Operating Temperature	-13 °F - 75 °F	
Airflow (CFM)	1765	
Sound Pressure (dB(A))	58.5	
Fave Cannel (w/main)	Low	500
Fan Speed (r/min)	High	750
Fan Motor Current Type	DC	

COMPRESSOR	
Туре	DC Inverter Twin Cylinder Rotary
Oil Type	VG74
Oil Charge (oz.)	15.2 (450 ml)

 $^{^{2}}$ Measured at 47 °F.

³ Sensible Capacity: Indoor 80 °F DB, 67 °F WB // Outdoor 5 °F DB, 4 °F WB

⁴Maximum Capacity: Indoor 70 °F DB, 67 °F WB // Outdoor 5 °F DB, 4 °F WB

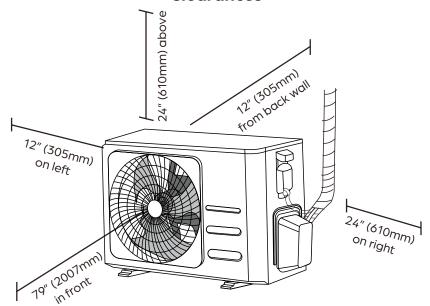
⁵ If the total indoor unit load exceeds the nominal capacity of the outdoor unit, the practical output capacity of each indoor unit will be correspondingly reduced. This situation is very evident during heating mode.



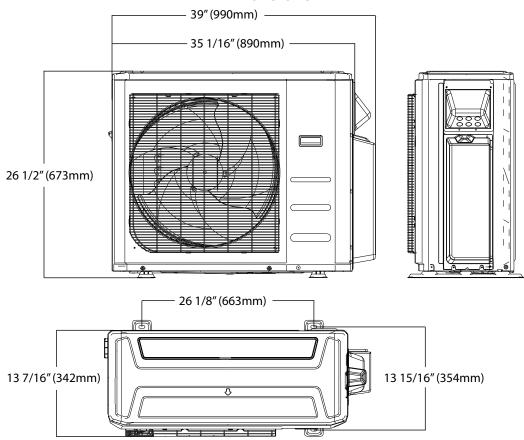
18,000 BTU/H MULTI-ZONE HEAT PUMP SYSTEM

ODU DIMENSIONS - DRA2U18M1B

Clearances



Dimensions





NOTE

Illustrations in this document are for explanatory purposes. The actual shape of your mini–split equipment may vary slightly.