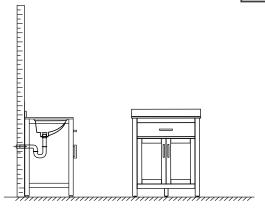
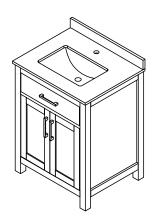
WYNDHAM COLLECTION



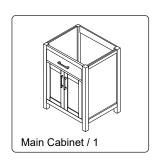
- Prior to installation please check received items against the "Packing List".
 Please report any missing items to your retailer immediately.
- Protect all surfaces from sharp objects, high heat sources, direct prolonged sunlight and chemical hazards.
- Professional installation recommended.



PACKING LIST

(Not all components may be included, depending upon your purchase)

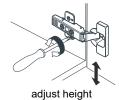


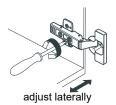


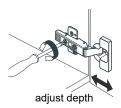
HOW TO ADJUST HINGES (if required)







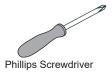




REQUIRED TOOLS NOT IN BOX



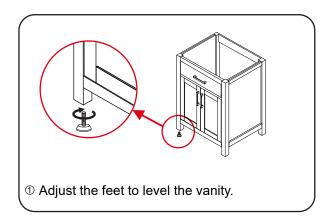


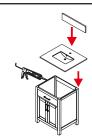


WC-2424-30-SGL Installation Guide



INSTALLATION INSTRUCTIONS





②Install the counter. Seal around the top of the cabinet with clear silicone sealant. Do not over apply. Allow to dry 24 hours for proper curing.

WC-2424-30-SGL Installation Guide