# **WO122C**

Hilo Two Handle Centerset Bathroom Faucet w/ Pop-up

# WINDON BAY

## **MODELS:**

- W0122C: Chrome
- W0122BN: Brush Nickel

### **FAUCET CONSTRUCTION:**

- Ceramic disc cartridges.
- Cast brass one piece underbody.
- Cast brass plated spout.
- Plated metal handles.
- Brass supply connections with 1/2" IPS threads.

#### **OPERATION:**

- Twin lever handles.
- Handles require less than 5 lb. force to operate valve.
- 90° turn from full off to full on.
- 1.2 GPM (4.5 L/min) aerator.

#### STOCK FINISH:



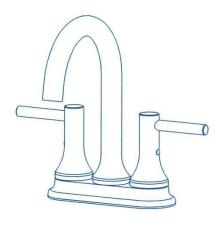
#### **STANDARDS:**

IAPMO/UPC CERTIFIED:

- ASME A112.18.1-2012/CSA B125.1-12
- NSF/ANSI 61-2012
- NSF/ANSI 372-2011 (LEAD FREE)
- WATERSENSE

## MOUNTING SURFACE **REQUIREMENTS:**

- Surface thickness 1/8" min to 1-1/4" maximum.
- With pop-up -three (1-1/8" min to 1-1/2" max dia) holes 2" on center.





Information continues on next page

All dimensions are in inches (millimeters) unless otherwise specified and are subject to change without notice.

Architect/Engineer Approval Space:

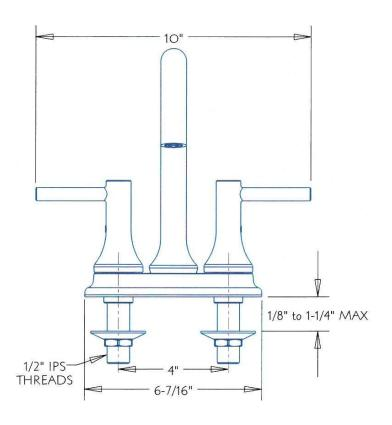
**P:** 800-537-2107 **F:** 800-977-2747

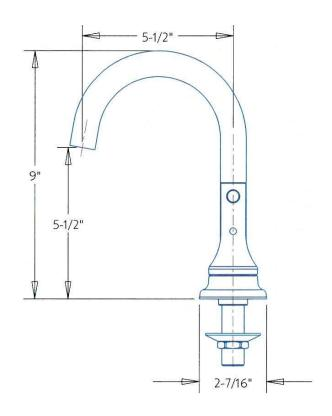
W: WWW.SPEAKMAN.COM R: 01-FEBRUARY 2018

# **WO122C**

Hilo Two Handle Centerset Bathroom Faucet w/ Pop-up







All dimensions are in inches (millimeters) unless otherwise specified and are subject to change without notice.