For Commercial and Industrial Applications

Job Name	Contractor
Job Location	Approval
Engineer	Contractor's P.O. No.
Approval	Representative

LEAD FREE*

Series LFFBV-3C, LFFBVS-3C

2-Piece, Full Port, Lead Free* Brass Ball Valves

Sizes: 1/4" - 4" (8 - 100mm)

Series LFFBV-3C 2-piece, full port, Lead Free* brass ball valves are used in commercial and industrial applications for a full range of liquids and gases. They feature a bottom-loaded blowout proof stem, virgin PTFE seats, thrust washer, and adjustable stem packing gland, stem packing nut, chrome plated Lead Free* brass ball, brass adapter, and steel handle. The Series LFFBV-3C, LFFBVS-3C features Lead Free* construction to comply with Lead Free* installation requirements.

Features

- Lead Free* brass body and adapter
- Certified to NSF/ANSI standard 61/8
- CSA approved threaded valves only 1/4" 3" (15 80mm)
- UL/FM approved threaded valves ½" − 2" (15 − 50mm)
- UL Listed solder valves 1/2" 2" (15 50mm)
- Fluorocarbon elastomer stem O-ring prevents stem leaks
- Adjustable stem packing gland
- PTFE stem packing seal, thrust washer, and seats
- Bottom loaded blowout proof stem
- Machined chrome plated Lead Free* brass ball
- Valves comply to MSS-SP-110 standard

Models

LFFBV-3C: $\frac{1}{4}$ " – 4" (8 – 100mm) with threaded connections **LFFBVS-3C:** $\frac{1}{2}$ " – 3" (15 – 80mm) with solder connections

Pressure - Temperature

Temperature Range: -40°F to 400°F (-40°C to 204°C)

Pressure Ratings

LFFBV-3C: 1/4" - 2" (8 - 50mm) 600psi (41 bar) WOG, non-shock 150psi (10.3 bar) WSP 21/2" - 4" (65 - 100mm) 400psi (27.5 bar) WOG, non-shock

LFFBVS-3C: ½" - 2" (15 - 50mm) 600psi (41 bar) WOG, non-shock

125psi (8.6 bar) WSP

150psi (10.3 bar) WSP 2½" – 3" (65 – 80mm) 400psi (27.5 bar) WOG, non-shock 125osi (8.6 bar) WSP

**This valve is designed to be soft soldered into lines without disassembly, using a low temperature solder to 420°F (216°C). Higher temperature solders may damage the seat material.



NOTE: Apply heat with the flame directed **AWAY** from the center of the valve body. Excessive heat can harm the seats. After soldering, the packing nut may have to be tightened.

Approvals

1/4" - 4" (8 - 100mm) LFFBV-3C Certified to NSF/ANSI standard 61/8*



½" – 3" (15 – 80mm) LFFBVS-3C Certified to NSF/ANSI standard 61/8* *Domestic cold water at 73°F (23°C)



½" - 2" (15 - 50mm) LFFBV-3C UL/FM approved





½" - 2" (15 - 50mm) LFFBVS-3C UL Listed

Gas Approvals (Threaded Valves Only)

 $\frac{1}{2}$ " - 2" (15 - 50mm) ASME B16.33, CSA



½ psig, 5psig, and 125psig (14, 34 and 862 kPa) @ -40°F to 125°F (-40°C to 52°C)

21/2" - 3" (65 - 80mm)

ASME B16.38, CSA



½ psig, 5psig, and 125psig (14, 34 and 862 kPa) @ -40°F to 125°F (-40°C to 52°C)

Specifications

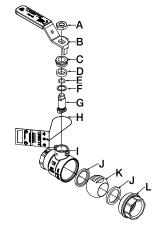
Approved valves shall be 2-piece full port design constructed using Lead Free* brass body and end adapter. Lead Free* ball valves shall comply with state codes and standards, where applicable, requiring reduced lead content. Seats and stem packing shall be virgin PTFE. Stem shall be bottom loaded, blowout proof design with fluorocarbon elastomer O-ring to prevent stem leaks. Valve shall have chrome plated Lead Free* brass ball and adjustable packing gland. Threaded valves ½" – 3" shall be CSA approved to ½, 5, and 125psig (14, 34 and 862 kPa), UL/FM approved and certified to NSF/ANSI standard 61/8. Solder valves to be UL listed and certified to NSF/ANSI standard 61/8. Valve sizes ½" – 2" shall be rated to 600psi (41 bar) WOG non-shock and 150psi (10.3 bar) WSP. Valve sizes 2½" – 4" threaded, shall be rated to 400psi (27.5 bar) WOG non-shock and 125psi (8.6 bar) WSP. Valve sizes 2½" – 3" solder shall be rated to 400psi (27.5 bar) WOG non-shock and 125psi (8.6 bar) WSP. Valve shall be a Watts Series LFFBV-3C (threaded) or LFFBVS-3C (solder).

*The wetted surface of this product contacted by consumable water contains less than one quarter of one percent (0.25%) of lead by weight.



Watts product specifications in U.S. customary units and metric are approximate and are provided for reference only. For precise measurements, please contact Watts Technical Service. Watts reserves the right to change or modify product design, construction, specifications, or materials without prior notice and without incurring any obligation to make such changes and modifications on Watts products previously or subsequently sold.

Materials



A. Handle NutB. Handle AssemblyZinc plated carbon steel with

vinyl insulator
C. Packing Nut
D. Stem Packing
Vinyl insulator
Lead Free* brass
Virgin PTFE

E. O-ring Fluorocarbon elastomer (FKM)

F. Thrust Washer Virgin PTFE

G. Stem Machined Lead Free* brass

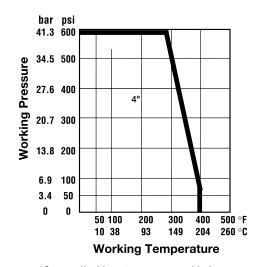
H. Tag Cardboard, Mylar coated both sides

I. Body Forged Lead Free* brass

J. Seats Virgin PTFE

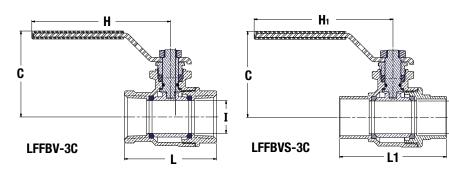
K. Ball Chrome plated Lead Free* brassL. Adapter Forged Lead Free* brass

Temperature - Pressure



*See applicable note on reverse side for solder end valves with regards to pressure/ temperature rating.

Dimensions - Weights



SIZE (DN) DIMENSIONS												WEIGHT			
		C		Н		H ₁		I		L		L1			
in.	mm	in.	mm	in.	mm	in.	mm	in.	mm	in.	mm	in.	mm	lbs.	kg.
1/4	8	1 ¹³ ⁄16	46	3 ⁷ /16	87	-	-	1/2	12.9	13/4	45	ı	-	0.4	0.2
3/8	10	1 ¹³ ⁄16	46	3 ⁷ / ₁₆	87	-	-	1/2	12.9	13/4	45	ı	-	0.4	0.2
1/2	15	1 ¹³ ⁄16	46	3 ⁷ / ₁₆	87	37/16	87	1/2	12.9	1 ¹⁵ ⁄16	50	21/16	52	0.4	0.2
3/4	20	21/4	57	4	101	4	101	3/4	19.2	2 ⁵ ⁄16	59	2 ¹¹ / ₁₆	68	0.8	0.3
1	25	25/8	67	41/4	108	41/4	108	1	25.5	2 ¹³ / ₁₆	72	31/4	83	1.2	0.5
11/4	32	2 ¹³ /16	71	41/4	108	41/4	108	11/4	31.9	3 ³ ⁄ ₁₆	81	311/16	94	1.8	8.0
11/2	40	3 ³ ⁄16	80	5 ¹ / ₄	134	55/16	135	11/4	38.0	31/2	88	41/4	108	2.6	1.2
2	50	31/2	89	6	153	6	153	2	50.9	41/8	105	5 ⁵ / ₁₆	135	3.7	1.7
21/2	65	41/16	104	73/8	187	73/8	188	21/2	63.6	5 ⁵ ⁄16	134	61/4	158	7.1	3.2
3	80	41/2	114	73/4	197	73/4	197	3	76.3	6 ¹ / ₁₆	154	73//8	185	11.3	4.7
4	100	53/8	136	95/8	245	-	-	4	101.6	77/16	189	-	-	17.7	8.0



