

Product Details

Description:

Ratings:

Mounting:

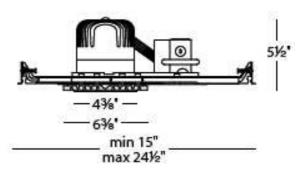
615 South Street Garden City, NY 11530 Tel:516-515-5000 Fax:516-515-5050 www.waclighting.com

| CATALOG NUMBER | <u>TYPE</u> |
|----------------|-------------|
| PROJECT | |

4" LEDme™ INVISIBLE TRIM™ DOWNLIGHT

HR-LED418-N-SQ





| Ordering Mat | rix | | | | |
|--------------|------|-----------------|----------------------|-----------|------------------------|
| Series | Lamp | Model Number | Installation Type | Trim | Color Temperature |
| | | | | | |
| HR | LED | 418 | N = New construction | SQ=Square | W = 3000K C = 4500K |

Ordering Example (series - lamp - model - installation type - color temperature): HR-LED418-N-SQC

4 inch LED NON-IC new construction Invisible Trim™ housing with 6

| | LED lamp | | | |
|------------|--|--|-------|--|
| Materials: | Die-cast aluminum painted black heat sink. Housing and junction box is 20 gauge steel, Frame and hanger bars are heavy gauge galvanized steel. | | | |
| J-Box: | | Seven knockouts and four non-metallic sheathed cable style wiring connectors provided for ease of installation. Rated for branch wiring. | | |
| Driver: | | Input Voltage: 120V AC /60Hz, Power Factor > 0.9 | | |
| | Dimming with thermal | protection. | | |
| | Load: MAX 18W | | | |
| Lamping: | Using 6 LED lamps | | | |
| | Color Temperature: | 3000K | 4500K | |
| | CRI: | 80 | 75 | |

IC rated. Can be completely covered with insulation
U.L. and C.U.L. listed.

Supplied with hanger bars, adjustable from 12"-24" to accommodate various joist construction and grid sizes. Hanger bars include a captive mounting "screw-nail" for ease of installation.

Specification Features

- Provides 70% average lumen maintenance at 50,000 hrs.
- Provided with Push-in wire connector for easy installation.
- Accommodate up to a 3/4" ceiling thickness.
- Dimming range from 100% to 1%.
- ANSI compliant Warm/Neutral LEDs.
- 35° Visual cut off angle.
- Replacement modules
- Far more resistant to vibration than incandescent or fluorescent downlights.
- 5 year WAC Lighting product warranty.

Approved dimmer

Lutron Leviton SELV-300P-WH VPE04

Compatible Trims (Sold Separately):

HR-LED451TL Square Open Invisible

Trim

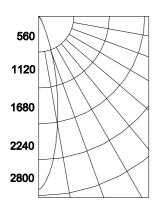
| 111111 | | |
|--------|----------|-------------------|
| Finish | Interior | Trim |
| BK/WT | Black | White |
| BK/BN | Black | Brushed Nickel |
| WT/WT | White | White |



Photometry

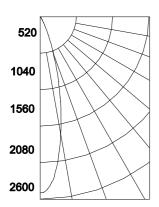
18W 4500K OPEN TRIM

Candlepower Distribution



| ANGLE | MEAN CP | LUMENS |
|-------|---------|--------|
| 0 | 2723 | 0 |
| 5 | 2517 | 59 |
| 10 | 1949 | 142 |
| 15 | 1343 | 163 |
| 20 | 800 | 138 |
| 25 | 395 | 89 |
| 30 | 183 | 49 |
| 35 | 87 | 28 |
| 40 | 46 | 16 |
| 45 | 29 | 11 |
| 50 | 19 | 8 |
| 55 | 15 | 7 |
| 60 | 13 | 6 |
| 65 | 11 | 5 |
| 70 | 8 | 4 |
| 75 | 6 | 3 |
| 80 | 4 | 2 |
| 85 | 2 | 1 |
| 90 | 0 | 1 |

18W 3000K OPEN TRIM



| ANGLE | MEAN CP | LUMENS |
|-------|---------|--------|
| 0 | 2512 | 0 |
| 5 | 2301 | 56 |
| 10 | 1694 | 132 |
| 15 | 1082 | 147 |
| 20 | 560 | 115 |
| 25 | 252 | 69 |
| 30 | 102 | 37 |
| 35 | 53 | 21 |
| 40 | 32 | 12 |
| 45 | 20 | 9 |
| 50 | 12 | 6 |
| 55 | 11 | 5 |
| 60 | 10 | 5 |
| 65 | 8 | 4 |
| 70 | 6 | 3 |
| 75 | 4 | 3 |
| 80 | 3 | 2 |
| 85 | 2 | 1 |
| 90 | 0 | 0 |



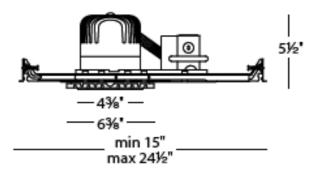
615 South Street Garden City, NY 11530 Tel:516-515-5000 Fax:516-515-5050 www.waclighting.com

| CATALOG NUMBER | <u>TYPE</u> |
|----------------|-------------|
| PROJECT | |

4" LEDme™ INVISIBLE TRIM™ DOWNLIGHT

HR-LED418-NIC-SQ





| Ordering Mat | rix | | | | _ |
|--------------|------|-----------------|----------------------|-----------|------------------------|
| Series | Lamp | Model Number | Installation Type | Trim | Color Temperature |
| | | | | | |
| HR | LED | 418 | N = New construction | SQ=Square | W = 3000K C = 4500K |

Ordering Example (series - lamp - model - installation type &options- color temperature): HR-LED418-NIC-SQW

| Ŀ | 'n | 0 | a | u | Ct | Ŀ | <i>р</i> е | ta | Ш | 3 |
|---|----|---|---|---|----|---|------------|----|---|---|
| | | | | | | | | | | |

Description: 4 inch LED IC new construction Invisible Trim[™] housing with 6 LED

lamp

Materials: Die-cast aluminum painted black heat sink. Housing and junction box

is 20 gauge steel, Frame and hanger bars are heavy gauge galvanized

steel.

J-Box: Seven knockouts and four non-metallic sheathed cable style wiring

connectors provided for ease of installation. Rated for branch wiring.

Driver: Input Voltage: 120V AC /60Hz, Power Factor > 0.9

Dimming with thermal protection .

Load: MAX 11W

Lamping: 6 LED lamps

Color Temperature: 3000K 4500K CRI: 80 75

Ratings: IC rated. Can be completely covered with insulation

U.L. and C.U.L. listed.

Mounting: Supplied with hanger bars, adjustable from 12"-24" to accommodate

various joist construction and grid sizes. Hanger bars include a captive

mounting "screw-nail" for ease of installation.

Specification Features

- Provides 70% average lumen maintenance at 50,000 hrs.
- Provided with Push-in wire connector for easy installation.
- Accommodate up to a 3/4" ceiling thickness.
- Dimming range from 100% to
- ANSI compliant Warm/Neutral LEDs.
- 35° Visual cut off angle.
- Replacement modules
- Far more resistant to vibration than incandescent or fluorescent downlights.
- 5 year WAC Lighting product warranty.

Approved dimmer

Lutron Leviton SELV-300P-WH VPE04

Compatible Trims (Sold Separately):

HR-LED451TL Square Open Invisible Trim

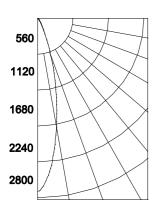
| 1111111 | | |
|---------|----------|-------------------|
| Finish | Interior | Trim |
| BK/WT | Black | White |
| BK/BN | Black | Brushed Nickel |
| WT/WT | White | White |
| | | |



Photometry

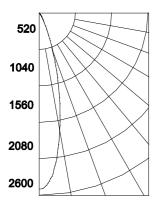
11W 4500K OPEN TRIM

Candlepower Distribution



| ANGLE | MEAN CP | LUMENS |
|--------------|---------|--------|
| 0 | 2010 | 0 |
| 5 | 1829 | 44 |
| 10 | 1408 | 105 |
| 15 | 1000 | 122 |
| 20 | 576 | 103 |
| 25 | 304 | 68 |
| 30 | 142 | 38 |
| 35 | 64 | 22 |
| 40 | 35 | 12 |
| 45 | 23 | 8 |
| 50 | 14 | 6 |
| 55 | 12 | 6 |
| 60 | 10 | 5 |
| 65 | 8 | 4 |
| 70 | 6 | 3 |
| 75 | 5 | 3 |
| 80 | 3 | 2 |
| 85 | 2 | 1 |
| 90 | 0 | 0 |

11W 3000K OPEN TRIM Candlepower Distribution



| ANGLE | MEAN CP | LUMENS |
|-------|---------|--------|
| 0 | 1913 | 0 |
| 5 | 1700 | 42 |
| 10 | 1232 | 100 |
| 15 | 808 | 111 |
| 20 | 433 | 88 |
| 25 | 202 | 54 |
| 30 | 82 | 29 |
| 35 | 42 | 16 |
| 40 | 25 | 10 |
| 45 | 17 | 7 |
| 50 | 10 | 5 |
| 55 | 9 | 4 |
| 60 | 8 | 4 |
| 65 | 6 | 3 |
| 70 | 5 | 3 |
| 75 | 3 | 2 |
| 80 | 2 | 1 |
| 85 | 1 | 1 |
| 90 | 0 | 0 |