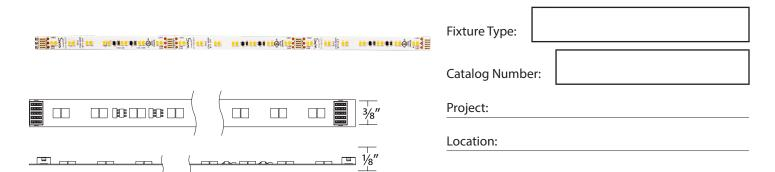
InvisiLED® CCT

WAC LIGHTING

Color Temperature Adjustable Tape



PRODUCT DESCRIPTION

Architectural grade white tape light that delivers precise color consistency and brightness throughout the strip. 5 CCTs selectable and best-in-lighting quality make it perfect for applications like bright coves or task lighting in dry or damp locations.

FEATURES

- · May be cut and easily reconnected every 4 inches
- Select and choose desirable CCT with matching CCT selectable power supply
- InvisiCoat, a UV stabilized protective coating, protects LEDs and circuitry for long term use in Damp Locations
- Equal brightness for an entire light strip
- Strong adhesive bonding with the 3M adhesive VHB
- Gold plated connector protects from corrosion, heat, and ensures a reliable connection
- 100 ft max distance between the power supply and beginning of InvisiLED®
- Closet Rated options (T24-CS1 & T24-CS2)

SPECIFICATIONS

Construction: Flexible strip light

Cutting Interval: 4"

Input: 24VDC

Lumens: Up to 600 lm/ft

Max Run: Refer to ordering table

Dimming: ELV, 0-10V

CRI: 95 McAdams Steps: 2

Color Temp: 2700K / 3000K / 3500K / 4000K / 5000K

Rated Life: 50,000 hours

Operating Temp: -4°F to 104°F (-20°C to 40°C)

Standards: UL & cUL listed, Damp Location listed, Title 24 Compliant

TAPE SELECTIONS

System		Max Run	Power	Length (in feet)			Color Temp		Finish			
T24-CS1	100+lm/ft	60 ft	1.2W/ft	01	05	10	20	60		2700K		
T24-CS2	200+lm/ft	40 ft	2.4W/ft	01	05	10	20	40		3000K		
T24-CS3	300+lm/ft	30 ft	3.0W/ft	01	05	10	20	30	2750	3500K	WT	White
T24-CS4	400+lm/ft	20 ft	4.6W/ft	01	05	10	20	N/A		4000K		
T24-CS6	600+lm/ft	15 ft	6.3W/ft	01	05	10	15	N/A		5000K		

Example: T24-CS-10-2750WT

Power Supplies and Accessories



	MODEL	Finish			
	T24-MM-WT	White	Tape to Tape Connector Connects tape sections		
NACE NACE NA	T24-TI-WT		Tape to Tape T Connector Connects tape sections		
The state of the s	T24-XI-WT	White	Tape to Tape X Connector Connects power feed to tape section		
Haro	T24-LI-WT	White	Tape to Tape L Connector Connects tape sections		
	T24-FF-WT	White	Joiner Cable Extender Connects joiner cable to joiner cable, female on both sides		
	T24-Y-WT T24-Y-BK	White Black	Flex Tape to Tape Y Connector Connects tape sections		
	T24-CT-CL1	Clear	Plastic Mounting Clip For installation on non-flat surfaces Include 10 pcs plastic mounting clip and 10 screws		
and the same of th	T24-X-WT T24-X-BK	White Black	Flex Tape to Tape X Connector Connects tape sections		
	T24-IC-002 T24-IC-006 T24-IC-012 T24-IC-036 T24-IC-072 T24-IC-144 T24-IC-240	WT White BK Black	In Wall Rated Joiner Cable Connects tape sections, 2 male ends	2 in 6 in 1 ft 3 ft 6 ft 12 ft 20 ft	Example: T24-IC-002-WT
	T24-EX3-072 T24-EX3-144 T24-EX3-240 T24-EX3-1200	WT White BK Black	In Wall Rated Extension Cable Extends distance between a hard wire power supply or a wiring box to a tape section	6 ft 12 ft 20 ft 100 ft	Example: T24-EX3-072-WT

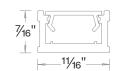
Power Supply

MODEL	Input	Output	Dimming	
PS-24DC-U60R-CS-SM PS-24DC-U96R-CS-SM	120V-277VAC	24VDC 60W 24VDC 96W	ELV/0-10V	7 11/16" x 3 7/8" x 1 3/8" > 0.9 pf Overload and short circuit protection Includes 6ft lead wire with connector

/AC LIGHTING

Indoor Aluminum Channels





LED-T-CH 5 feet **LED-T-CH-EC** 2 pcs

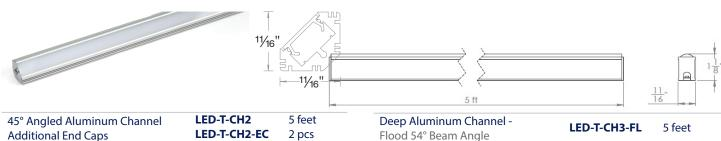
Diffuses light from InvisiLED® tape Includes a diffuser, two end caps, and five screws

Aluminum Channel

Additional End Caps



Eliminates visible hot spots Includes a diffuser, two end caps, and five screws



Includes a diffuser, two end caps, and five screws





Deep Aluminum Channel -**LED-T-CH3-SP** 5 feet Spot 9° Beam Angle. LED-T-CH1-EC 2 pcs Additional End Cap

Eliminates visible hot spots / 9° beam angles

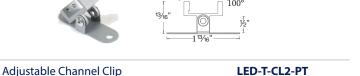


Eliminates visible hot spots / 84° beam angles



Fixed Angle Channel Clip **LED-T-CL3-PT**

Includes 2 pieces, 4 screws. Use to mount Aluminum Channel



Includes 2 pieces, 4 screws. Used to mount Aluminum Channel. Adjusts 50° from center either way



Can be bent to create fixed curves or used as a glare shield

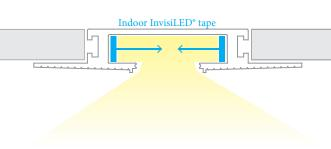


For installation on non-flat surfaces Includes: 10 pcs plastic mounting clips and

Symmetrical Recessed Channel

WAC LIGHTING

Installs within 5/8" drywall depth
Linear channel can be field cut
Accommodates either one or two runs of InvisiLED® indoor tape
Includes a translucent white acrylic diffuser
Dense foam insert to be removed in installation after spackling

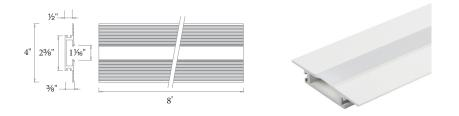


8ft Linear Channel

LED-T-RCH1-WT

Includes: 1 diffuser

8 perforated metal sheets



Power Feed

LED-T-RBOX1-WT

The end cap may be placed on either side

Hanger bars may be installed on any side of the wiring box

Kit includes: 1 wiring box

2 hanger bars

4 five-pin InvisiLED® adapters

2 end cap

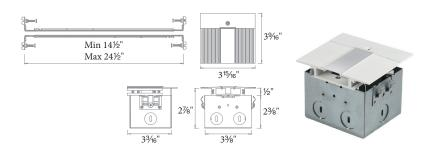
1 diffuser

2 channel connector

1 counter sink drill bit

1 drill bit

1 installation tool

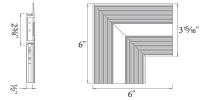


Lateral Corner

LED-T-CTC1-WT

Includes: Diffuser

2 channel connectors 2 perforated metal sheets





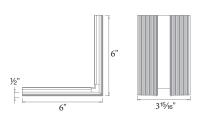
Perpendicular Corner

LED-T-WTC1-WT

Transitions between walls or wall to ceiling

Includes: Diffuser

2 channel connectors 2 perforated metal sheets





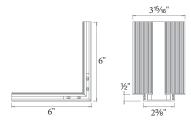
Outside Corner

LED-T-WTW1-WT

Transitions around columns, bump outs, or soffits

Includes: Diffuser

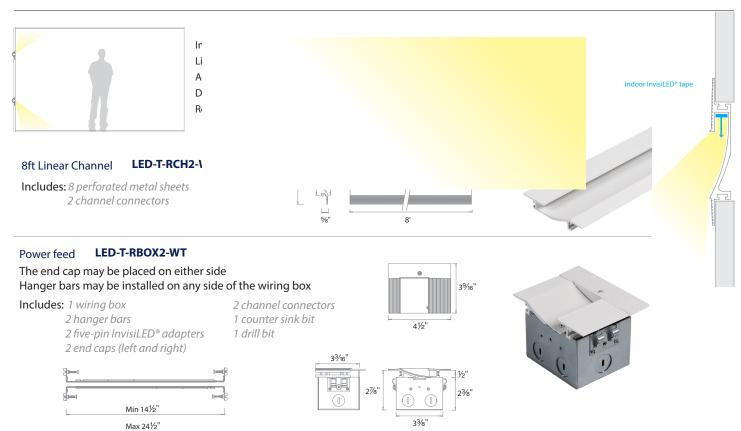
2 channel connectors 2 perforated metal sheets





VAC LIGHTING


Asymmetrical Recessed Channel



Indirect Recessed Channel



Linear channel can be field cut Accommodates up to four runs of InvisiLED® indoor tape Dense foam insert to be removed in installation after spackling Allows option to use different color InvisiLED® in one channel and switch them separately



2 channel connectors


1 counter sink drill bit

1 drill bit



8ft Linear Channel LED-T-RCH3-WT

Includes: 10 perforated metal sheets 2 channel connectors



LED-T-RBOX3-WT Power feed

The end cap may be placed on either side

Hanger bars may be installed on any side of the wiring box

Includes: 1 wiring box 2 hanger bars

4 five-pin InvisiLED® adapters

1 end cap

