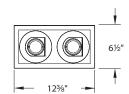
MT-5LD225 - 2 Lights

Tesla LED Multiple Spots Energy Star®

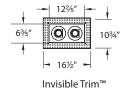
WAC LIGHTING

Responsible Lighting®









PRODUCT DESCRIPTION

High brightness, individually retractable & adjustable spot lights.

FEATURES

- Energy Star® rated
- · Non-IC rated, airtight housings
- Invisible Trim™ is designed to sit flush with the ceiling for a clean, architectural look
- Spot and Flood beam spreads
- 45° vertical adjustment and 365° horizontal rotation
- · Accepts one replacement lens
- 50,000 hour rated life
- 5 year WAC Lighting product warranty

FIXTURE PERFORMANCE

Model #	Beam	CCT	Watts	Lumens	Efficacy	CRI	
MT-5LD225T-S927	25°	2700K	45W	2190	48.5 Lm/W	90	
MT-5LD225T-F927	40°	2700K		2210	49 Lm/W		
MT-5LD225T-S27	25°	2700K	00K 45W	2490	55 Lm/W	85	
MT-5LD225T-F27	40°	2700K		2490	55 Lm/W	00	
MT-5LD225T-S930	25°	3000K	3000K 45W	2150	48 Lm/W	90	
MT-5LD225T-F930	45°	3000K		2190	48.5 Lm/W		
MT-5LD225T-S30	25°	3000K	3000K 45W	2780	62 Lm/W	85	
MT-5LD225T-F30	45°	3000K	4377	2670	59 Lm/W		
MT-5LD225T-S35	25°	3500K	45W	2700	60 Lm/W	85	
MT-5LD225T-F35	40°	3300K	4377	2660	59 Lm/W	65	
MT-5LD225T-S40	25°	4000K	45W	3030	67 Lm/W	85	
MT-5LD225T-F40	40°		4377	2900	64 Lm/W	65	

Fixture Type: Catalog Number: Project: Location:

SPECIFICATIONS

Construction: Die-cast aluminum heat sink painted white. Trim, housing and junction box are 20 gauge steel. Frame and hanger bars are heavy gauge galvanized steel.

J-Box: Seven knockouts and four Romex® style wiring connectors provided for ease of installation. Rated for branch wiring.

Driver: Universal Input (120V - 277V)

Light Source: High output LED

Dimming: Dim to 10% with electronic low voltage (ELV) dimmer (120V only). 0-10V dimming for 120V and 277V.

Mounting: Supplied with hanger bars, adjustable from $14\frac{1}{2}$ "-25" to accommodate various joist construction and grid sizes. Includes butterfly brackets which mount to $\frac{1}{2}$ " emt or channel and are vertically adjustable. $11^{\frac{1}{2}}$ %" × $6\frac{1}{2}$ " cutout with trim, $13\frac{1}{2}$ %" × $7\frac{1}{2}$ " cutout for Invisible Trim™. See instruction sheet for details on installation using spackle ring.

Finish: Abrasion resistant powder coat paint in White (WT).

Standards: ETL & cETL Damp Location listed

COLOR LENSES LENSES

Color Lens	LENS-16	BLU GRN RED	Amber Blue Green Red Yellow	

LENSES

Clear Lens	
Frosted Lens	LENS-16-CL
Spread Lens	LENS-16-FR
Beam Soft Lens	LENS-16-SPR
Beam Elongating	LENS-16-BSL
Lens	LENS-16-BEL
Infrared Filter Lens	LENS-16-IR
UV/Infrared Filter	LENS-16-UI
Lens	

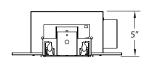
ACCESSORIES

Honeycomb Louver	LENS-16-HCM
Cross Louver	LENS-16-CRL
2" Snoot	LENS-16-SNOOT

HOUSING ORDER NUMBER

Non-IC Rated, Airtight New Construction

MT-5LD225H-NA





TRIM ORDER NUMBER

Model #		В	eam	Colo	r Temp	Rated	Finis	sh
				927	2700K (90 CRI)			
				27	2700K			
MT-5LD225T	Trim	S	25°	930	3000K (90 CRI)	Non-IC	WIT	White
MT-5LD225TL	Invisible Trim™	F	40°	30	3000K	INOIT-IC	VV 1	vviille
				35	3500K			
				40	4000K			
TACT TACT								

Example: MT-5LD225T-S30-WT

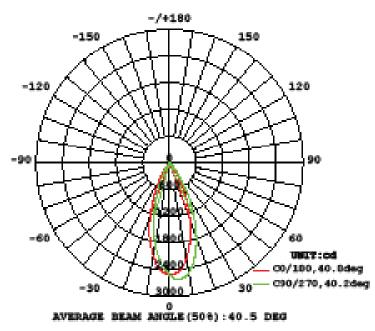
WAC Lighting www.waclighting.com Phone (800) 526.2588 • Fax (800) 526.2585

Headquarters/Eastern Distribution Center 44 Harbor Park Drive • Port Washington, NY 11050 Phone (516) 515.5000 • Fax (516) 515.5050 Western Distribution Center

1750 Archibald Avenue • Ontario, CA 91760 Phone (800) 526.2588 • Fax (800) 526.2585

Tesla LED Multiple Spots Energy Star®

40° Flood Beam Angle



25° Spot Beam Angle

