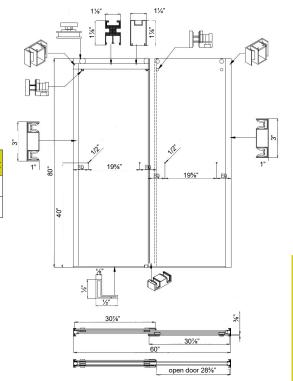


Brooklyn By-Pass Shower Door BYPT

FEATURES

- An attractive, frameless smooth sliding Bypass door that features a special Nano Protected surface treatment that keeps glass looking clean.
- New TruMotion technology features premium engineered rolling mechanism system for easy gliding and quiet sliding door.
- Unique double 304 stainless steel rollers and frame for easy gliding and quiet sliding.
- Optional side wall profiles give up to 3/8" out-of-plumb adjustment on each side.
- Walk-in opening: 26-3/8" to 28-3/8".
- · Clearance height is 75-5/8".
- · Can be trimmed up to 2" width adjustment.
- · Tempered glass is ANSI Z97.1. certified.
- Glass thickness: 3/8" (10mm) available in Clear and Low Iron.
- Hardware finishes: Polished Chrome, Brushed Stainless, Champagne Bronze, and Matte Black.
- Shower base threshold minimum requirement is 3-3/8" wide.
- · Various handle selection of your choice.
- · Easy to install.
- · Limited Lifetime Warranty for residential and 1 year for commercial.
- IMPORTANT! All measurements should be taken only AFTER walls are finished (tile, back walls, etc.); Professional installation recommended.

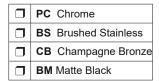
TruMOTION (((i)))



Specify Model

	Size	Model	Glass	Width	Height	Depth	Weight
	60" x 80"	SMBYPT608010C-	Clear (10mm)	60"	80"	3.07"	209
	60" x 80"	SMBYPT608010C-	Low Iron (10mm)	60"	80"	3.07"	209

To Be Specified: Hardware Color











Chrome Brushed Stainless Champagne Bronze Matte Black

To Be Specified: Glass





Frosted



FEATURES

- · Handles are available in 3 distinctive series.
- Handle size is 19.69" (500mm) center hole to center hole.
- Finish: Polished Chrome (PC), Brushed Stainless (BS), Matte Black (MB) and Champagne Bronze (CB).
- · Limited Lifetime Warranty for residential use and 1 year when used commercially.

Pinnacle, Diamond & Meridian Series Shower Door Handles

Our extensive collection of high end handles add a distinctive look to your shower door and bathroom.



^{*} Matching grab bar available in different sizes.

1. Specify Model: Series & Style

	1. Opecity model, belies & style							
	Model	Style	Weight					
PI	PINNACLE SERIES							
	PH-BPD-	Pinnacle Bypass Handles (Pair)	6 lbs.					
	PH-BND-D-	Pinnacle Barn Door Double Sided	6 lbs.					
	PH-BND-K-	Pinnacle Barn Door Handle & Knob	4 lbs.					
DI	DIAMOND SERIES							
	DH-BPD-	Diamond Bypass Handles (Pair)	4 lbs.					
	DH-BND-D-	Diamond Barn Door Double Sided	3 lbs.					
	DH-BND-K-	Diamond Barn Door Handle & Knob	2 lbs.					
MERIDIAN SERIES								
	MH-BPD-	Meridian Bypass Handles (Pair)	4 lbs.					
	MH-BND-D-	Meridian Barn Door Double Sided	3 lbs.					

Meridian Barn Door Handle & Knob



2. To Be Specified: Handle Name

PINNACLE SERIES

☐ MH-BND-K-

N Niles

DIAMOND SERIES

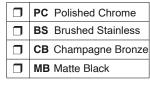
☐ J Justin ☐ BP *Bella Plain ☐ BK *Bella Knurled

MERIDIAN SERIES

T Turin
S Sabrina
C Catherine
R Riley

3. To Be Specified: Color

2 lbs.









nrome Brushed Stainless Champagne Bronze Matte Black

^{*} Bella Plain handles are only available in Chrome finish.

Bella Knurled handles are available in Brushed Nickel, Matte Black and Champagne Bronze.