



Shower Wall Kits PWK Transition Wall Kits: PWKX

FEATURES

- Shower Walls available in 4 fashionable easy care patterns.
- 3.5 mm thick compression molded solid surface material for lightweight, yet superior strength, beauty and easy cleaning.
- Easier to install than tile. Walls glue right over existing surface. Ideal for remodel or new construction. Walls are trimmable for custom fit.
- PWK Standard wall kit includes three wall panels, brushed aluminum inside corner trim, and finished end trim pieces.
- PWKX Transition wall kit includes three wall panels 72" or 84"H, three extension panels 24" or 12"H, brushed aluminum inside corner trim and horizontal seam trim, and finished end trim pieces.
- Prodigy® solid surface material has color all the way through for a renewable, scratch resistant and repairable surface.
- 10 Year Limited Residential Warranty / 3 Year Commercial Warranty

PATTERNS & COLORS

- 3"x 8" Subway Tile in White
- 12"x 24" Vertical Tile in White and Dark Grey
- Herringbone Tile in White and Dark Grey
- Hexagon Tile in Gloss White

OPTIONS

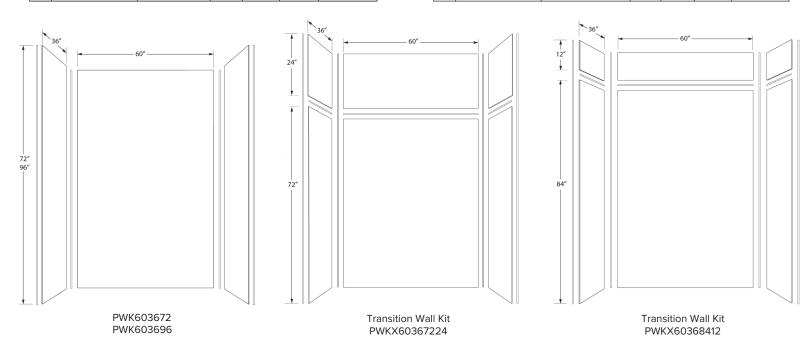
 Storage pods & caddies, grab bars, storage shelves, shower seats & benches are available to coordinate with the walls.

Specified Model:

	SIZE	MODEL NO.	Width	Depth	Height	Weight(lbs)	
SHOWER WALL KITS 72"							
	60" x 36" x 72"	PWK603672	60"	36"	72"	106	
SHOWER WALL KITS 96"							
	60" x 36" x 96"	PWK603696	60"	36"	96"	126	

Transition Wall Kits Specified Model:

	SIZE	MODEL NO.	Width	Depth	Height	Weight(lbs)		
TRA	TRANSITION SHOWER WALL KIT 72"/24"							
	60"x36"x72"/24"	PWKX60367224	60"	36"	72"	126		
TRANSITION SHOWER WALL KIT 84"/12"								
	60"x36"x84"/12"	PWKX60368412	60"	36"	84"	126		







Single Panel Specified Model:

	SIZE	MODEL NO.	DESCRIPTION	Width	Height	Weight(lbs)	
SHOWER WALL SINGLE PANEL 96"							
	36" x 96"	PW3696	Shower Wall	36"	96"	35	
	60" x 96"	PW6096	Shower Wall	60"	96"	59	
SHOWER WALL PANEL 96" (10 PACK)							
	36" x 96"	PW369610	Shower Wall	36"	96"	350	
	60" x 96"	PW609610	Shower Wall	60"	96"	590	

OPTIONAL STORAGE PODS shown below

Available for on-site installation. Must be ordered separately.

SMC Vertical Storage Caddies designed to run between stud walls.




One-piece storage solution made from sturdy sheet molding compound.


EWSV1627, EWSV1639, and EWSV1496 Wall Storage Caddies available in White-31, Cameo-32, and Grey-39

EWSV1627-31 pictured



To Be Specified: Pattern and Color







Glossy Hexagon Tile Pattern

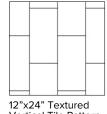








☐ Dark Grey 440







Vertical Tile Pattern

White 231

Dark Grey 240

STV Vertical Storage Pods - frames made from stainless steel.





STH Horizontal Storage Pods - frames made from stainless steel.

