

## PERFORMANCE · QUALITY · CUSTOMER SERVICE

#### **INDUSTRY LEADING PERFORMANCE**

- 1200 CFM internal blower in 36", 42", and 48" models
- 2300 CFM internal blowers in 54", 60", and 72" models
- Optional in-line blower delivers 1266 CFM
- Easy conversion to horizontal ducting

### **OPTIMAL SMOKE CAPTURE AREA**

- Full grill coverage of 32" front to back
- 24" tall for increased capture area
- Double bank of S/S baffle filters for better capture

#### **EASE OF OPERATION**

- 3-speed blower control (internal blower models)
- Variable blower control (in-line/remote models)
- Dimmable 50-watt halogen lights
- Slip-resistant control knobs



\*SHOWN WITH OPTIONAL 42" WIDE DUCT COVER

#### **DISTINCTIVE DESIGN**


- Straight-sided hood shape with optional telescopic duct cover to 10' ceiling
- Optional telescopic 12' ceiling duct cover
- Decorative clavos design

## **EASY CLEANING**

- Dishwasher-safe commercial-style baffle filters with 2 easy-grip handles
- Detergent inlet holes and grease exit holes in baffle filters for superior dishwasher cleaning

## **ENDURING QUALITY**

 Commercial grade stainless steel (#304 grade) and galvanized steel construction



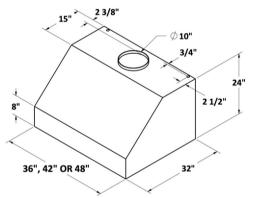
\*SHOWN WITH OPTIONAL 18" WIDE DUCT COVER



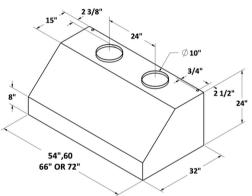


# 7200 SERIES BARBECUE GRILL HOODS

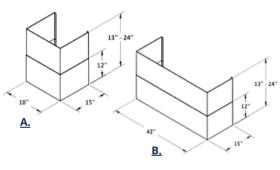
MODEL	DRAWING BELOW	FRONT TO BACK	WIDTH	COLOR	CFM	3-SPEED INTERNAL BLOWER	IN-LINE OR REMOTE BLOWER	HALOGEN LIGHTS	S/S BAFFLE FLITERS	CONVERTIBLE DUCTING	DUCT COLLAR	DIMMABLE LIGHT CONTROL
7236	А	32"	36"	S/S			√	2	√	√	10"	√
723612	А	32"	36"	S/S	1200	√		2	√	√	10"	√
7242	А	32"	42"	S/S			√	2	√	√	10"	√
724212	А	32"	42"	S/S	1200	√		2	√	√	10"	√
7248	А	32"	48"	S/S			√	3	√	√	10"	√
724812	А	32"	48"	S/S	1200	√		3	√	√	10"	√
7254	В	32"	54"	S/S			√	3	√	√	2 X 10"	√
725423	В	32"	54"	S/S	2300	√		3	√	√	2 X 10"	√
7260	В	32"	60"	S/S			√	4	√	√	2 X 10"	√
726023	В	32"	60"	S/S	2300	√		4	√	√	2 X 10"	√
7272	В	32"	72"	S/S			√	4	√	√	2 X 10"	√
727223	В	32"	72"	S/S	2300	√		4	√	√	2 X 10"	√



**A. RANGE HOODS** (36", 42", 48")

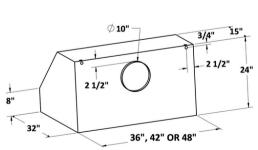


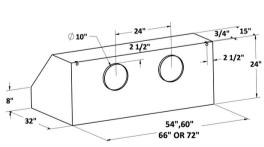
**B. RANGE HOODS** (54", 60", 66", 72")

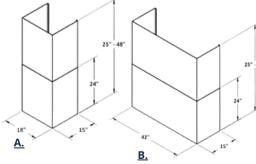


**DUCT COVERS:** MODEL #: **A.** DC7201S; **B.** DC7201D

\*Sold separately for ceilings 9' to 10'







DOCT COVERS! MODEL W.

DUCT COVERS: MODEL #: A. DC7200S; B. DC7200D

\*Sold separately for ceilings 10' to 12'



**B. REAR OPTION CONVERSION** 



800 WEST GRANT STREET PHOENIX, AZ 85007

1 - 8 0 0 - 9 5 5 - 5 7 3 7 6 0 2 - 9 0 0 - 8 5 0 0

T-WUSA.COM



TRADE-WIND Manufacturing, LLC has a policy of continuous improvements and reserves the right to modify (at any time without notice) any or all of its products, features, designs, components and specifications. For further information on installation and wiring, see the installation instructions included with the product or visit us on the web.

© 2023 TRADE-WIND MANUFACTURING, LLC

PROVERBS 22:29