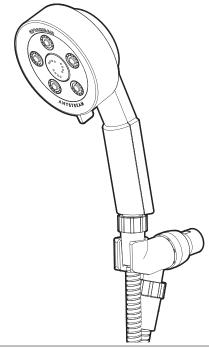
# **SPEAKMAN**<sup>®</sup>

## VSR-3010 SERIES

## **INSTALLATION INSTRUCTIONS**

### Neo Hand Shower



## **TOOLS & SUPPLIES NEEDED**

Thread Seal Tape (INCLUDED)



#### Adjustable Wrench



#### IMPORTANT

#### SAFETY TIPS:

Be sure to read and understand all instructions before beginning installation.

Inspect all connections after installation.

Cover the drain to avoid loss of parts. Be sure to wear proper eye protection.

Do NOT over tighten any connections or damage may occur.

Shut OFF water supplies before beginning installation.

Observe all local plumbing and building codes.

This product is not equipped with a backflow prevention device. A certified backflow prevention device may need to be installed to your product to make it compliant with the relevant backflow requirements of your local plumbing code or UPC.

MAINTENANCE

Periodic cleaning using a mild soap and warm

To help restore the finish, occasionally apply a non-abrasive wax to your shower (follow

its original condition.

manufacturers' instructions).

finish other than Chrome.

cleaners.

necessary.

water will help keep your shower's appearance in

For best results, dry immediately with a soft, clean cloth. DO NOT USE harsh and/or abrasive

On CHROME PLATED SHOWERS, a two (2) part white vinegar, one (1) part water solution can be

used to break down excessive mineral deposits on the sprays. Let the hand shower soak in the solution for about 1/2 hour then rinse thoroughly. Brush off any remaining mineral deposits if

DO NOT USE the vinegar/water treatment on any

#### APPLY THREAD SEAL TAPE

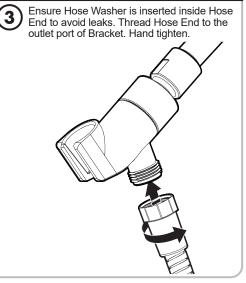
Apply the included Thread Seal Tape to the outlet side of shower arm in a clockwise direction.

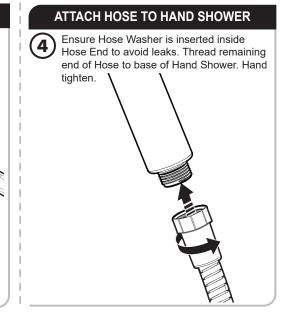


#### **INSTALL BRACKET**

Thread Bracket onto shower arm by turning it 2 in a clockwise direction. Tighten with Adjustable Wrench.







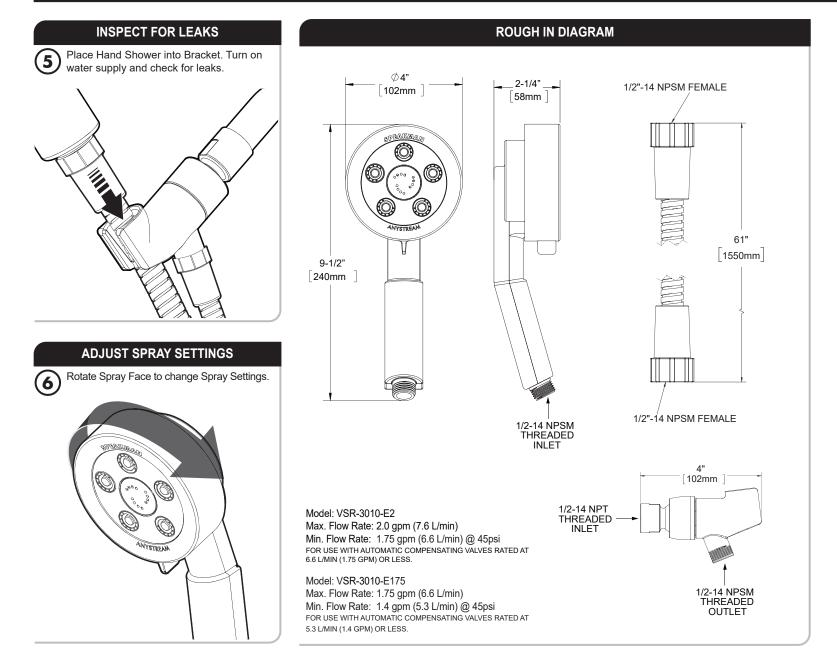
## NEED HELP? For additional assistance or service please contact:



www.speakman.com | n |

### 92-VSR-3010-01

# **SPEAKMAN**<sup>®</sup>



www.speakman.com

ĺпľ

عَنْ 800-537-2107

92-VSR-3010-01