SIGNATURE

CITCHEN SUIT



GOURMET AI[™] & WIFI-ENABLED

Innovative Gourmet AI[™] technology identifies your food and automatically makes delicious recipe (10) suggestions. The high-definition Gourmet AI Camera allows you to remotely view inside the wall oven in realtime via your smart device, record time-lapses, take pictures and even share them online. Gourmet AI gets even smarter with LG's ThinQ UP cloud updates that continuously enhance food recognition for even better cooking results.

STEAM-COMBI CONVECTION OVEN

Versatile oven combines steam and convection cooking for gourmet results. The convection system cooks food quickly and evenly while steam helps to preserve texture, appearance and taste.

STEAM SOUS VIDE COOKING MODE

Enjoy sous vide results right in the spacious oven, without preheating. Achieve delicious results that are moist and tender on the inside, crisp and flaky on the outside, all with minimal effort.

SPEED-CLEAN™

Makes fast work of cleaning a lightly-soiled oven with just a ten minute cycle, using only water.

GLIDESHUT™ DOOR

The door opens and closes gently with grace and elegance.

Innovation

Wi-Fi-Enabled for ThinQ® Control with iPhone / Android App	Yes
ThinQ Care	Yes
ThinQ UP	Yes
Voice Control	Yes (Google Assistant, Amazon Alexa)
Scan-to-Cook	Yes
Smart Recipe (3rd Party Apps)	Yes (Sidechef)
Gourmet Al™ Camera	Yes

Gourmet Al[™] Features

Identify Foods and Make Recipe Recommendations (10), Real-Time Monitoring, Image Capturing, Cooking Time-Lapse

Remote Operation	Yes
Smart Diagnosis	Yes

Style

Color	Satin Stainless Steel
Handle Design	Transitional
Door Feature	InstaView® Window
GlideShut™ Door	Yes

Oven Features & Performance

Oven Type	Steam-Combi Convection
Capacity	4.7 cu. ft.

Cooking Modes

Convection Bake, Convection Roast, Bake, Broil, Steam Cook (Steam-Combi, Steam Sous Vide), Warm, Proof, RapidHeat Roast+, Auto Cook, Air Fry

Interior Color	Blue
Oven Cleaning	Self Cleaning & Speed-Clean™
Variable Cleaning Time	Self Cleaning (3,4,5 hrs), Speed-Clean™ (10 min.)

© 2024 Signature Kitchen Suite. All rights reserved. Design, features and specifications are subject to change without notice. Specifications are for planning purposes only. Consult the product's installation instructions for final dimensional data and other details prior to making cutouts or custom panels. Consult with a heating and ventilation engineer for your specific ventilation requirements. Non-metric weights and measurements are approximate. Smart features require Internet access. 1-855-790-6655 | www.signaturekitchensuite.com

SIGNATURE

Oven Features & Performance (Continued)

-	· · · · · · · · · · · · · · · · · · ·
Variable Broil	Yes (Full,Center / High,Med,Low)
Broil Element	2,900 W / 1,500 W
Bake Element	2,500 W
Steam Element	1,960 W
Oven Racks	2 Gliding, 1 Heavy Duty
Rack Positions	5
Oven Meat Probe	Yes
Automatic Shut Off (After 12 hrs.)	Yes
Star-K Certified Sabbath Mode	Yes
Interior Oven Lights (Auto & Manual)	4 LED, 2 Halogen
Convection System	True Convection
Convection Conversion	Yes
Convection Element	2,000 W
Proof	Yes
Variable Warm	Yes (High: 200°F, Med: 170°F, Low: 140°F)
	1

Technical Specs

Rating (240V / 208V)	6.1 kW / 4.6 kW
Required Power Supply	240V / 208V, 30 Amp

Dimensions and Weight

Overall Width (inches)	29 3/4
Overall Depth Including Door (inches)	24 5/8
Overall Depth Including Handle (inches)	26 7/8
Overall Depth with Door Open (inches)	45 5/8
Overall Height (inches)	29 7/16
Size of Water Tank	1 Liter
Net Weight (approx.)	154 lbs
Shipping Weight (approx.)	169 lbs

Accessories

Included Accessories

Broiler Pan, Grid, Meat Probe, Heavy Duty Rack, Offset Rack, 2 Gliding Racks, Air Fry Rack

Warranty Summary*

Limited Warranty, Parts & Labor

3 Years

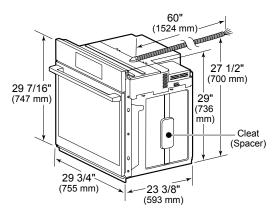
Controls

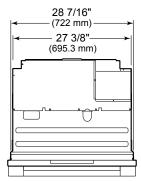
Oven Controls & Display	7 Inch TFT LCD Touch Screen
Electronic Clock & Timer	Yes
Lock Out Function	Yes
Delay Start Time	Yes
My Recipe Menu	40
Preheat Alarm Light	Yes
Audible Preheat Signal	Yes
Cooking Complete Reminder	Yes (Mute, Low, High)
Temperature Display (F or C)	Yes
Language Options	English, Spanish, French
Smart Function	Wi-Fi / Smart Buzzer

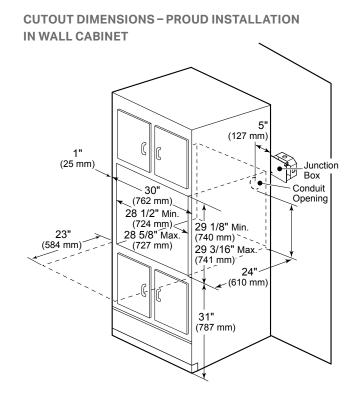
*These warranties give you specific legal rights and you may have other rights that vary from state to state. For complete warranty details, refer to your Use & Care manual.



PRODUCT DIMENSIONS







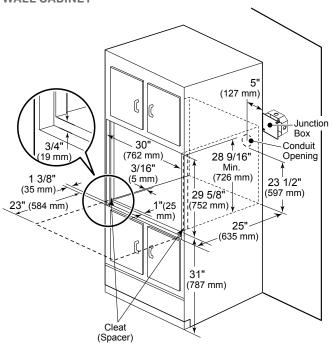
CUTOUT DIMENSIONS - UNDER-COUNTER PROUD INSTALLATION

Gas or electric cooktops may be installed over this oven. See cooktop installation instructions for cutout size. See label on top of oven for approved cooktop models. 240 V / 208 V junction box location For a 30" (762 mm) gas cooktop, gas 25" (Junction box may be in adjacent cabinet.) (635 mm) and electrical connections must be located in an adjacent accessible location to the right. 5 For a 36" (914 mm) gas cooktop, the connections may be made to the left. 88 D 29 1/8" Min. (740 mm) -36" 23 1/2" Min. 29 3/16" Max. (914 mm) (597 mm) (741 mm) typical above support countertop platform 28 1/2" Min. height (724 mm) -28 5/8" Max. ß (727 mm) Top and/or side fillers may be necessary if unit is positioned between existing cabinets. Be sure they are 24" (610 mm) attached securely, because they will anchor the oven in the cabinets. 2 3/4" (70 mm) ~ 4" (102 mm) Allow 11/16" (1.7 cm) overlap on top of oven,

11/16" (1.7 cm) overlap on side edges of cutout and 11/16" (1.7 cm) overlap on bottom of oven.



CUTOUT DIMENSIONS – FLUSH INSTALLATION IN WALL CABINET



CUTOUT DIMENSIONS - UNDER-COUNTER FLUSH INSTALLATION

Gas or electric cooktops may be installed over this oven. See cooktop installation instructions for cutout size. See label on top of oven for approved cooktop models.

