ELITA FREESTANDING TUB FAUCET WITH HAND SHOWER - LEVER HANDLE

SKU: 955083-L

Code: SHEL441007, SHEL441008, SHFSR2000, SHFSR2000WS



FEATURES

Material: Metal construction for strength and durability

Faucet Centers: Single-Hole Installation Type: Floor Mount

Hand Shower Flow Rate: 1.75 gpm (6.6 L/min) @ 80 psi

Spray Type: Full, Massage, Massage + Full

Swivel Spout: No

Required for Installation: Requires rough-in valve: SHFSR2000 or

SHFSR2000WS, Handle: SHEL441008 or SHEL441009

ASME A112.18.1/CSA B125.1, NSF/ANSI/CAN 61-9:Q≤1, CEC Listed, WaterSense by IAPMO, Massachusetts Accepted, LISTED ID: SHEL441007*, SHEL441008*, SHFSR2000, SHFSR2000WS





ADDITIONAL FEATURES

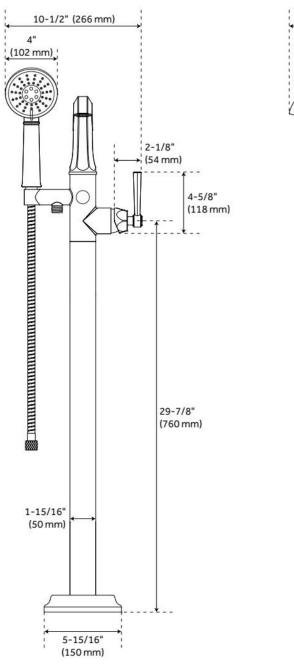
- 3 function hand shower (full spray, massage spray, full & massage spray).
- Integral diverter to hand shower.
- Hand shower includes factory installed backflow prevention check valve.
- Installation on an existing concrete slab will require cutting and concrete removal.
- When paired with SHFSR2000WS, flow rate is 11.4 gpm (43.2 L/min) @ 80 psi.
- When paired with SHFSR2000, flow rate is 11.6 gpm (43.9 L/min) @ 80 psi.

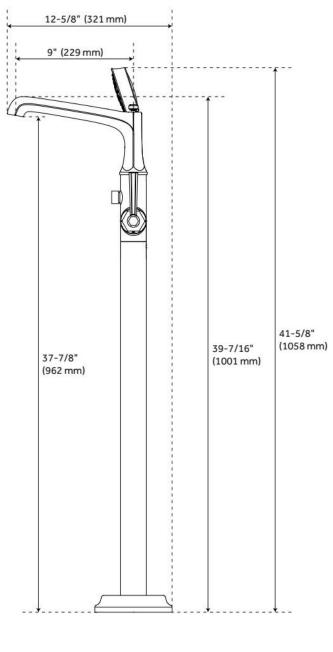
REVISED 8/26/2024

ELITA FREESTANDING TUB FAUCET WITH HAND SHOWER - LEVER HANDLE

SKU: 955083-L

Code: SHEL441007, SHEL441008, SHFSR2000, SHFSR2000WS





REVISED 7/17/2024

FREESTANDING TUB FAUCET ROUGH-IN VALVE

SKU: 446521 Code: SHFSR2000

FEATURES

Material: Metal construction for strength and durability



ASME A112.18.1/CSA B125.1, Massachusetts Accepted, LISTED ID: SHFSR2000



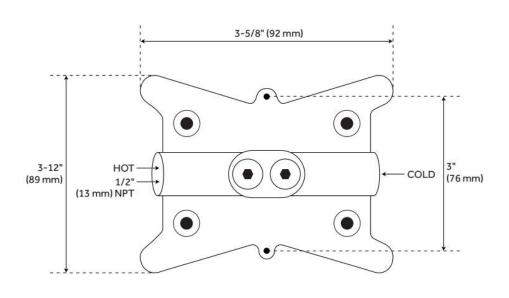
ADDITIONAL FEATURES

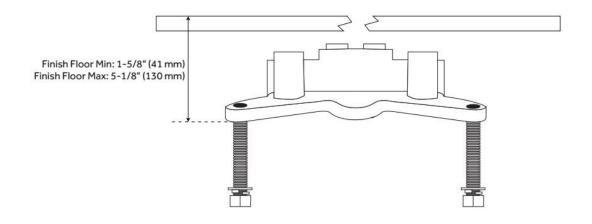
• Not compatible with Ryle, Napier, Keswick, Copper and Cybelle Freestanding Tub Faucets.

REVISED 6/6/2024

FREESTANDING TUB FAUCET ROUGH-IN VALVE

SKU: 446521 Code: SHFSR2000





REVISED 6/6/2024

FREESTANDING TUB FAUCET ROUGH-IN VALVE WITH STOPS

SKU: 448006

Code: SHFSR2000WS

FEATURES

Material: Metal construction for strength and durability



ASME A112.18.1/CSA B125.1, Massachusetts Accepted, LISTED ID: SHFSR2000WS



ADDITIONAL FEATURES

• Not compatible with the Ryle, Napier, Keswick, Cooper, and Cybelle Freestanding Tub Faucets.

REVISED 5/13/2024

FREESTANDING TUB FAUCET ROUGH-IN VALVE WITH STOPS

SKU: 448006

Code: SHFSR2000WS

