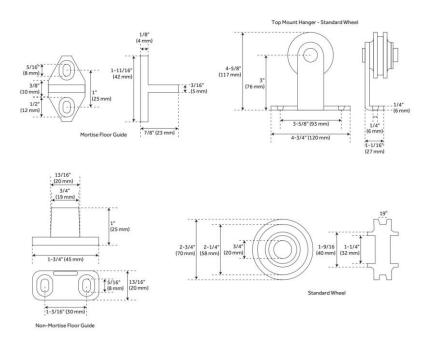
120" BOWDEN TOP-MOUNT BARN DOOR HARDWARE KIT

SKU: 950681 Code: HBD5030X120, HBD5911



FEATURES

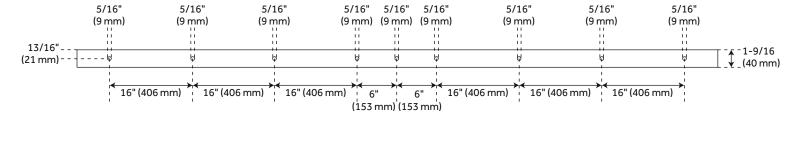
Material: Steel


ADDITIONAL FEATURES

- Black barn door hardware kits are made of steel.
- Stainless steel barn door hardware kit is made of stainless steel.
- For doors up to 60" wide.
- Wheel: 2-3/4" diameter.
- Steel 1-1/4" diameter roller bearings.
- Track Size: 1/4" Steel, 1-1/2" x 60" (2).
- Strap Size: 1/4" Steel, 4" x 1-1/2".
- Optional Soft Close Adapter:
 - Door weight needs to be 66-132 lbs and not exceeding 176 lbs for the soft-close function to work properly.

120" BOWDEN TOP-MOUNT BARN DOOR HARDWARE KIT

SKU: 950681





120" Flat Rail

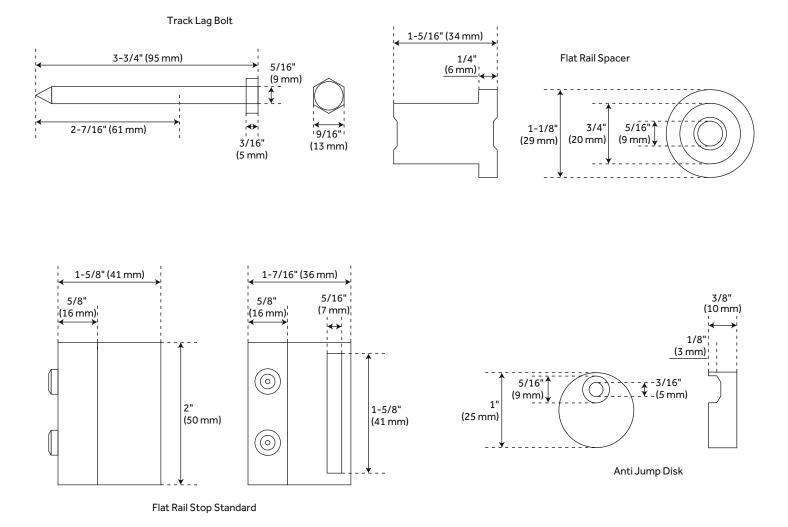
All dimensions and specifications are nominal and may vary. Use actual products for accuracy in critical situations.



See Website For Warranty Information signaturehardware.com/warranty

120" BOWDEN TOP-MOUNT BARN DOOR HARDWARE KIT

SKU: 950681



All dimensions and specifications are nominal and may vary. Use actual products for accuracy in critical situations.



See Website For Warranty Information signaturehardware.com/warranty

signature hardware.com