48" RAKSHA STAINLESS STEEL JAPANESE SOAKING TUB

SKU: 953051

Code: SH473910, SH473911, SH473912, SH473909, SH479925, SH473902, SH473908, SH473913



FEATURES

Tub Material: Stainless Steel Product Finish: Stainless Steel

Shape: Oval

Tub Drain Placement: End Drain Included: Optional

Water Depth to Overflow: 26-1/2" Water Capacity (Gallons): 242

Built-In Adjusters: No

Tub Weight Uncrated (lbs): 332 Optional Accessory: 428473

LISTED ID: 327547, 510724, SHRKSS4833, 510720, 510721, 510729





ADDITIONAL FEATURES

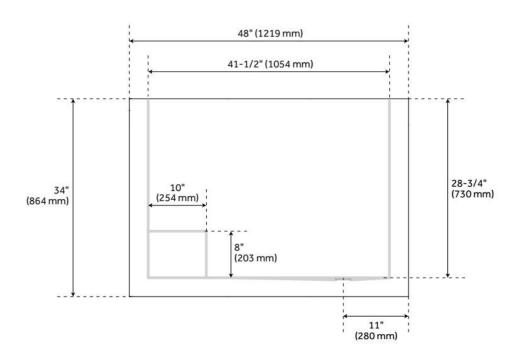
- Made of 16-gauge stainless steel.
- Requires wall-mount or floor-mount tub filler.
- Tub is handmade and therefore unique. Expect slight variations in finish and dimensions.(± 1").
- Overflow drain includes a Standard overflow which remains open to allow water into the drain.
- Optional Quick Connect Drop-In Drain Kit Includes:
 - Floor Plate, 1-1/2" PVC Pipe, 2" x 1-1/2" Trap Adapters, 1 Brass Threaded, 1 Brass Unthreaded Tailpiece and Plug.
 - Installs above your subfloor, but underneath your cement floor or tile, so you do not need access below the fixture.

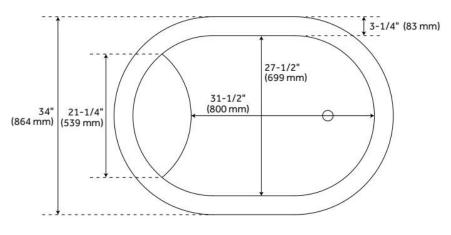
REVISED 7/11/2024

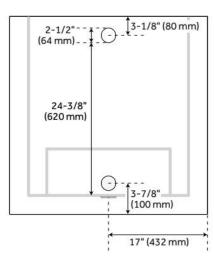
48" RAKSHA STAINLESS STEEL JAPANESE SOAKING TUB

SKU: 953051

Code: SH473910, SH473911, SH473912, SH473909, SH479925, SH473902, SH473908, SH473913







REVISED 7/11/2024