GUNTHER PRESSURE BALANCE SHOWER SET WITH SLIDE BAR AND HAND SHOWER

SKU: 953361

Code: SHGU8010, SHRSA123, SHRSB820RG, SHHS4150G, SHH1010, SHWE2040, SHSB3040, SHGU9005, SH4001, SH6103



ASME A112.18.1/CSA B125.1 ASSE 1016 Type P CEC Listed WaterSense by IAPMO



FEATURES

Features: Hand Shower Included; Pressure-Balanced **Design: Industrial** Material: Brass Assembly Required: No Shape: Round Handle Type: Lever Shower Head Installation Type: Wall Shower Head Diameter: 8" Shower Head Material: Brass Shower Head Spray: Rainfall Shower Arm Included: Yes Shower Arm Extension: 12" Shower Head IPS: 1/2" Shower Head Swivel: Yes Slide Bar Length: 28" Hand Shower Hose Length: 60" Hand Shower Flow Rate: 1.8 gpm (6.8 L/min) @ 80 psi Water Connection Included: Yes **Diverter Included: Yes Diverter Outlets: 3** Shower Head Flow Rate: 1.8 gpm (6.8 L/min) @ 80 psi

GUNTHER PRESSURE BALANCE SHOWER SET WITH SLIDE BAR AND HAND SHOWER

SKU: 953361

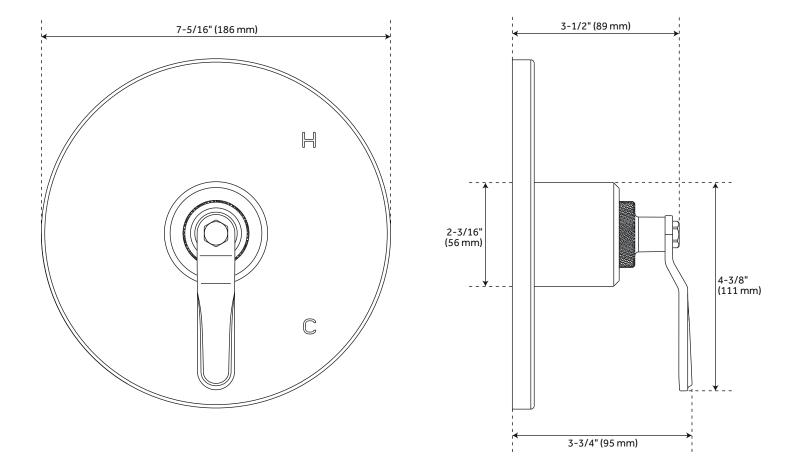
Code: SHGU8010, SHRSA123, SHRSB820RG, SHHS4150G, SHH1010, SHWE2040, SHSB3040, SHGU9005, SH4001, SH6103



ADDITIONAL FEATURES

- All dimensions are (± 1/2").
- Metal handles.
- Solid brass shower arm.
- Single function shower head with easy-clean silicone nozzles.
- Single function hand shower.
- 60" 72" stretchable metal shower hose.
- Pressure Balanced rough-in valves:
 - Pressure balance valve features a one-piece cartridge design for ease of maintenance, back-to-back capability, a ceramic disc cartridge, cast bronze valve body, adjustable temperature limit stop, a quick remove plaster guard, easy mounting brackets and integral stops.
 - Diverter valve features a ceramic disc cartridge and brass valve body. An available Single-Function Diverter Valve Cartridge restricts water flow to one outlet at a time.

GUNTHER PRESSURE BALANCE SHOWER VALVE TRIM



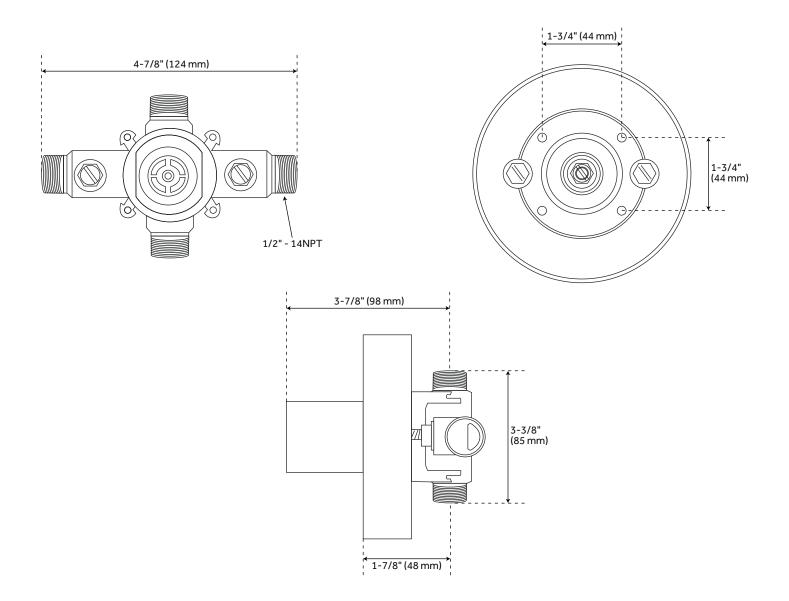
All dimensions and specifications are nominal and may vary. Use actual products for accuracy in critical situations.

Code: SHGU8010

(ISI) SIGNATURE HARDWARE

See Website For Warranty Information signaturehardware.com/warranty

GUNTHER OPTIONAL ROUGH-IN VALVE FOR PRESSURE BALANCE VALVE TRIM

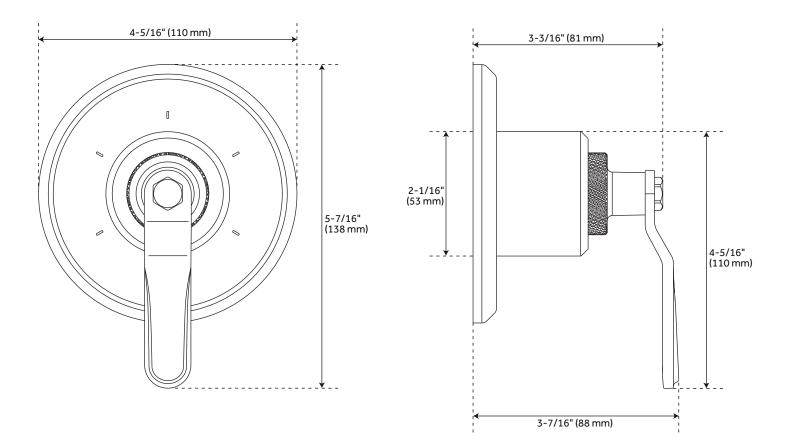


All dimensions and specifications are nominal and may vary. Use actual products for accuracy in critical situations.

Code: SH4001



See Website For Warranty Information signaturehardware.com/warranty

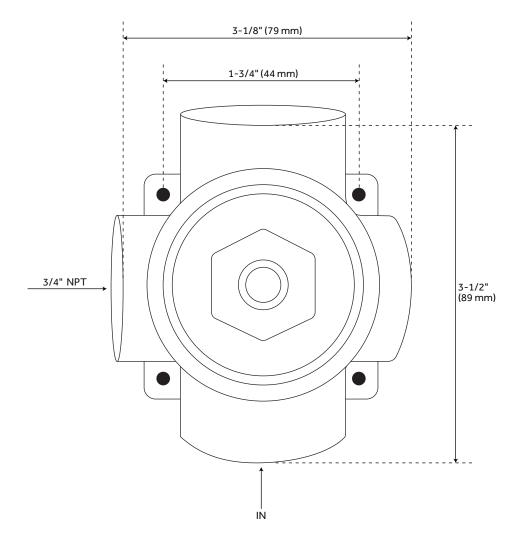


Code: SHGU9005

(ISI) SIGNATURE HARDWARE

See Website For Warranty Information signaturehardware.com/warranty

GUNTHER OPTIONAL ROUGH-IN VALVE FOR DIVERTER VALVE TRIM



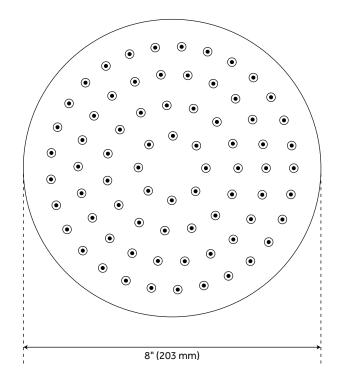
All dimensions and specifications are nominal and may vary. Use actual products for accuracy in critical situations.

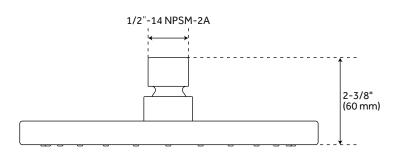
Code: SH6103



See Website For Warranty Information signaturehardware.com/warranty

GUNTHER WALL-MOUNT SHOWER HEAD



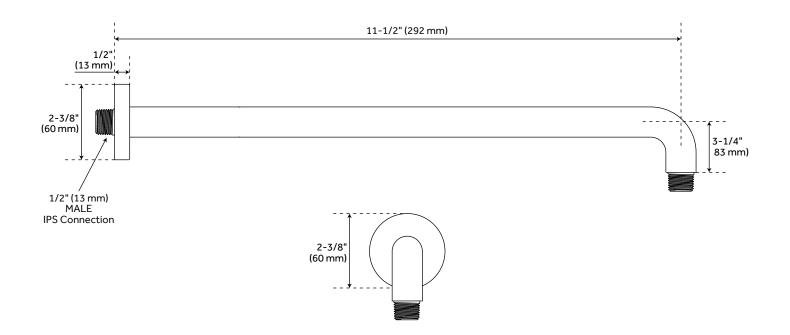


All dimensions and specifications are nominal and may vary. Use actual products for accuracy in critical situations.

Code: SHRSB820RG

(ISI) SIGNATURE HARDWARE

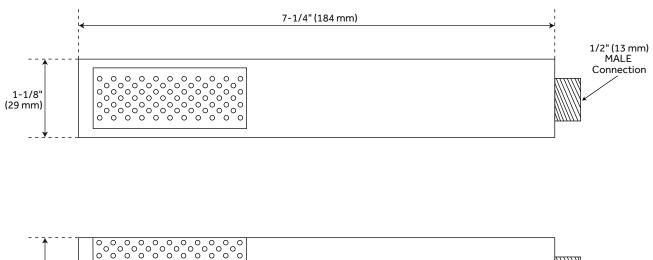
See Website For Warranty Information signaturehardware.com/warranty



Code: SHRSA120

(ISI) SIGNATURE HARDWARE

See Website For Warranty Information signaturehardware.com/warranty

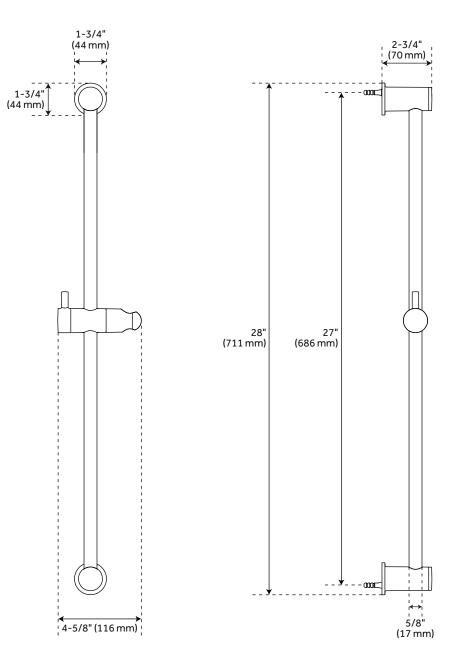




Code: SHHS4150G



See Website For Warranty Information signaturehardware.com/warranty

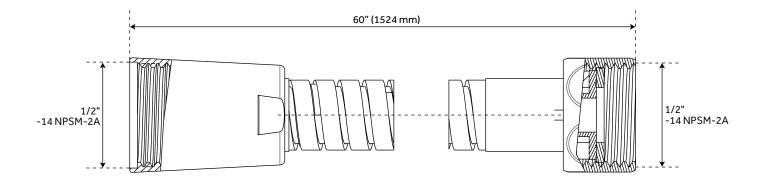


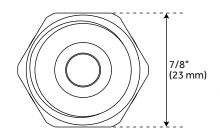
Code: SHSB3040

(ISI) SIGNATURE HARDWARE

See Website For Warranty Information signaturehardware.com/warranty

GUNTHER HAND SHOWER HOSE



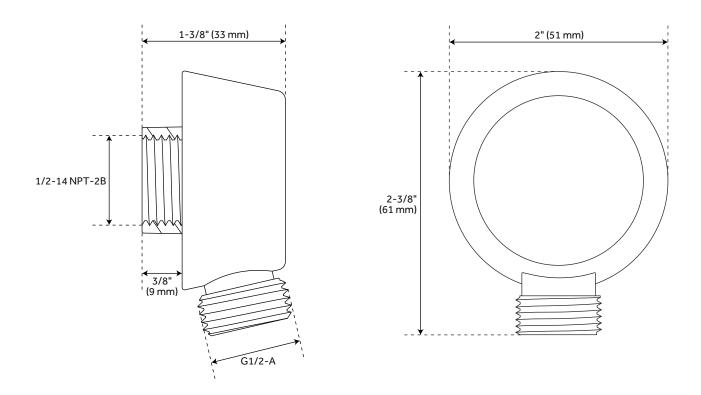


All dimensions and specifications are nominal and may vary. Use actual products for accuracy in critical situations.

Code: SHH1010



See Website For Warranty Information signaturehardware.com/warranty



Code: SHWE2040

(ISI) SIGNATURE HARDWARE

See Website For Warranty Information signaturehardware.com/warranty