BOSTONIAN RAINFALL NOZZLE SHOWER HEAD WITH S-TYPE ARM

SKU: 913044

Code: SH400625, SH276675, SH400626, SH276677, SH400627, SH276678, SH400629, SH400630, SH400631



FEATURESMaterial: Brass

ASME A112.18.1/CSA B125.1, CEC Listed, Massachusetts Accepted, LISTED ID: 515395, 515399, 515394, 515398, 515396, 515397, 515403, 515404, 515405



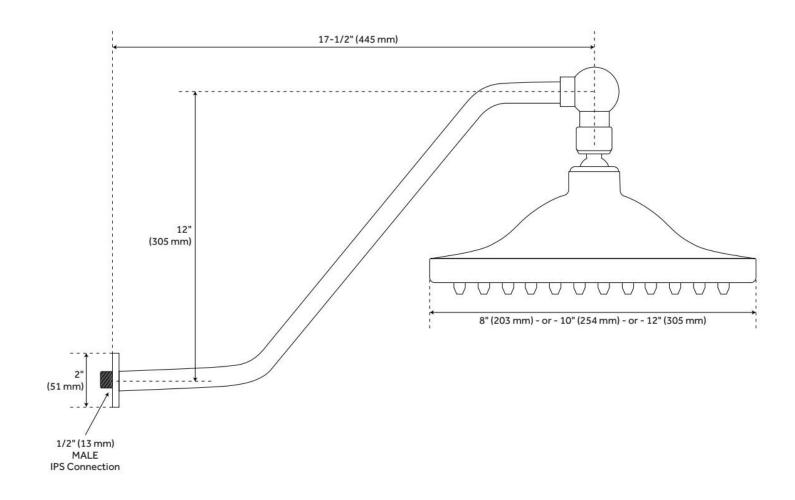
ADDITIONAL FEATURES

- 8" and 10" shower heads are adjustable and feature a swivel connection.
- 12" shower head is stationary and does not swivel.

BOSTONIAN RAINFALL NOZZLE SHOWER HEAD WITH S-TYPE ARM

SKU: 913044

Code: SH400625, SH276675, SH400626, SH276677, SH400627, SH276678, SH400629, SH400630, SH400631



REVISED 6/12/2024

LOW PATTERN SURE GRIP FLANGE

SKU: 902337

Code: SH272, SH271, SH484081, SH484082, SH485508, SH485507



WaterSense by IAPMO



ADDITIONAL FEATURES

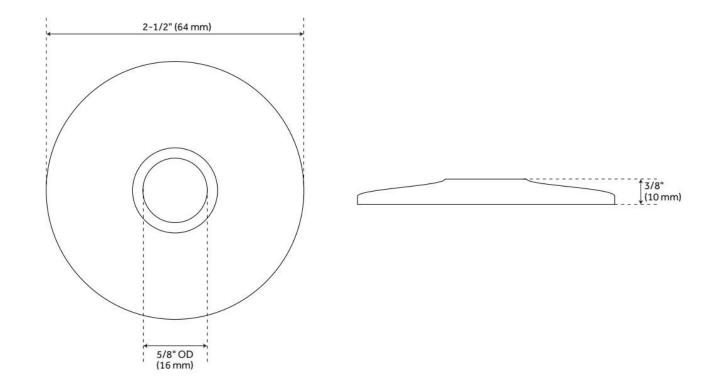
- Choose from 5/8" OD or 1/2" IPS.
- For use with standard shower arms, select 1/2".

REVISED 6/3/2024

LOW PATTERN SURE GRIP FLANGE

SKU: 902337

Code: SH272, SH271, SH484081, SH484082, SH485508, SH485507



REVISED 6/3/2024

BOSTONIAN RAINFALL NOZZLE SHOWER HEAD

SKU: 926392

Code: SH250950, SH250941, SH250942, SH250953, SH250944, SH250947, SH250954, SH250946, SH482193, SH250949, SH250951, SH482194, SH250948, SH250956, SH482191, SH250945, SH482192, SH250943, SH250940, SH250958, SH250955, SH250959



FEATURES

Material: Brass

LISTED ID: 515394, 515395, 515396, 564662, 515397, 564663, 515398, 564664, 515399, 564665, 515401, 515402, 515403, 515404, 515405



ADDITIONAL FEATURES

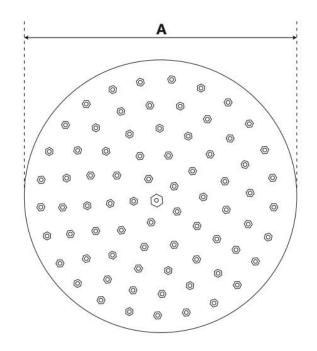
- Can be installed on a ceiling-mount or wall mount shower arm.
 - o 6", 8" and 10" shower heads are adjustable and feature a swivel connection.
 - 12" shower head is stationary and does not swivel.

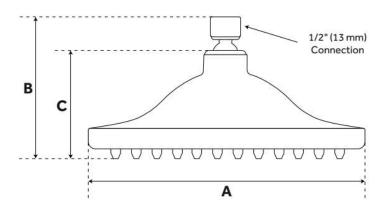
REVISED 6/5/2024

BOSTONIAN RAINFALL NOZZLE SHOWER HEAD

SKU: 926392

Code: SH250950, SH250941, SH250942, SH250953, SH250944, SH250947, SH250954, SH250946, SH482193, SH250949, SH250951, SH482194, SH250948, SH250956, SH482191, SH250945, SH482192, SH250943, SH250940, SH250958, SH250955, SH250959





Reference A	Reference B	Reference C
5-1/4"	3"	2"
(133 mm)	(76 mm)	(51 mm)
7-3/4"	3-1/2"	2-1/2"
(197 mm)	(89 mm)	(64 mm)
10"	3-1/2"	3"
(254 mm)	(89 mm)	(76 mm)
12"	4-1/4"	3-1/4"
(305 mm)	(108 mm)	(83 mm)

REVISED 6/5/2024