BIANCA

POLISHED NICKEL-PLATED HAMMERED COPPER SINK

SKU: 926801



CONTENTS

14" SINK	 PAGE 2
16" SINK	 PAGE 3
18" SINK	 PAGE 4
OPTIONAL DRAIN	 PAGE 5

FEATURES

Sink Material: Copper Sink Installation: Drop-In Product Color: Polished Nickel Faucet Centers: No Faucet Hole Interior Treatment: Hammered Metal Gauge/Thickness: 16 Gauge

Drain Included: Optional Faucet Included: No

Undermount or drop-In Installation.

Hand-Polished Finish.

Plated with High Gloss Nickel.

Small Dimensions: 14" Diameter \times 8-1/4" H (\pm 1/2"). Medium Dimensions: 16" Diameter \times 8-1/4" H (\pm 1/2"). Large Dimensions: 18" Diameter \times 8-1/4" H (\pm 1/2").

SIGNATURE HARDWARE LIFETIME WARRANTY

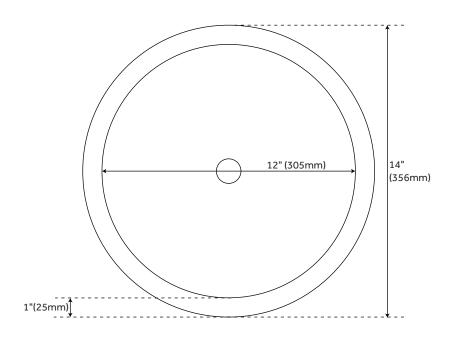
See website for warranty information

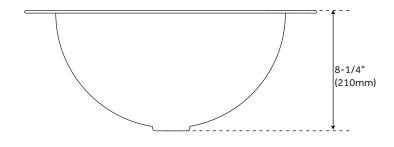
REVISED 01/05/2021

14" BIANCA

POLISHED NICKEL-PLATED HAMMERED COPPER SINK

SKU: 926801





FEATURES

Length: 14" Width: 14" Height: 8-1/4" Basin Length: 12" Basin Width: 12" Drain Size: 1-1/2" Smooth, Flat 1" Rim.

PRODUCT IMAGE



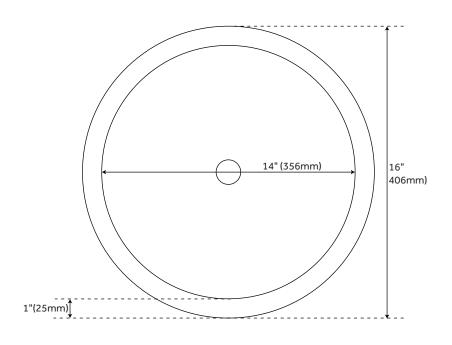
All dimensions and specifications are nominal and may vary. Use actual products for accuracy in critical situations.

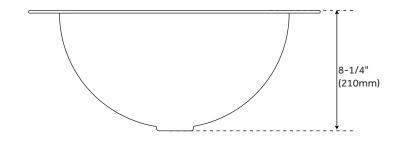


16" BIANCA

POLISHED NICKEL-PLATED HAMMERED COPPER SINK

SKU: 926801





FEATURES

Length: 16" Width: 16" Height: 8-1/4" Basin Length: 14" Basin Width: 14" Drain Size: 1-1/2" Smooth, Flat 1" Rim.

PRODUCT IMAGE



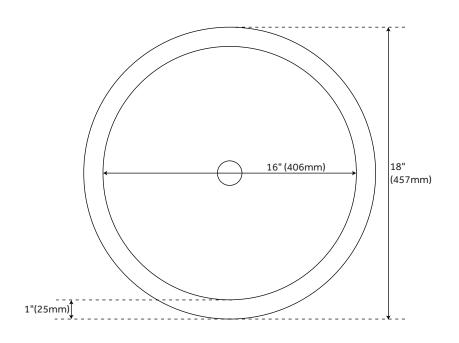
 $All\ dimensions\ and\ specifications\ are\ nominal\ and\ may\ vary.\ Use\ actual\ products\ for\ accuracy\ in\ critical\ situations.$

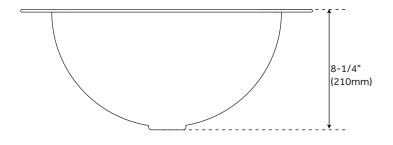


18" BIANCA

POLISHED NICKEL-PLATED HAMMERED COPPER SINK

SKU: 926801





FEATURES

Length: 18" Width: 18" Height: 8-1/4" Basin Length: 16" Basin Width: 16" Drain Size: 1-1/2" Smooth, Flat 1" Rim.

PRODUCT IMAGE



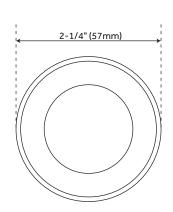
 $All \ dimensions \ and \ specifications \ are \ nominal \ and \ may \ vary. \ Use \ actual \ products \ for \ accuracy \ in \ critical \ situations.$

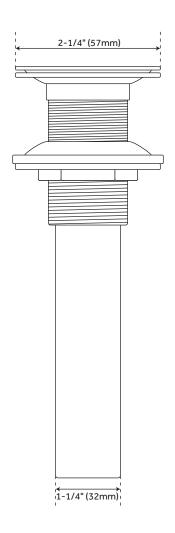




OPTIONAL POP-UP

BATHROOM DRAIN - 1-1/2" WITHOUT OVERFLOW





FEATURES

Material: Brass
Fits Drain Hole Size: 1-1/2"
Made Of Solid Brass
Completely Finished With Plated Parts
Fits Standard Sinks With 1-1/2" Drain Holes
1-1/4" Tailpiece
Overflow Hole: No

PRODUCT IMAGE



 $All \ dimensions \ and \ specifications \ are \ nominal \ and \ may \ vary. \ Use \ actual \ products \ for \ accuracy \ in \ critical \ situations.$