THERMOSTATIC SHOWER VALVE WITH VOLUME CONTROL HANDLE SKU: 948805

CONTENTS

VOLUME CONTROL	 PAGE 2
VOLUME CONTROL VALVE	 PAGE 3
THERMOSTATIC TRIM	 PAGE 4
THERMOSTATIC VALVE	 PAGE 5

FEATURES

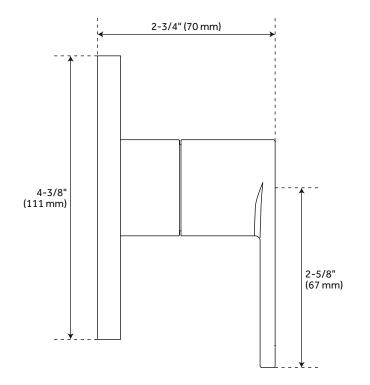
Material: Brass Handle Type: Lever Features: Thermostatic Assembly Required: No Installation Type: Wall Metal Handles Mounting Hardware Included: Yes Temperature Outlet Factory Preset to 104 Degrees Fahrenheit Temperature Can Be Easily Adjusted Up and Down to User's Comfort Level Scald Guard Protection High Temperature Limit Stop Thermostatic Technology Keeps Shower Temperature Within 1 Degree Celsius Optional Rough-in Valve

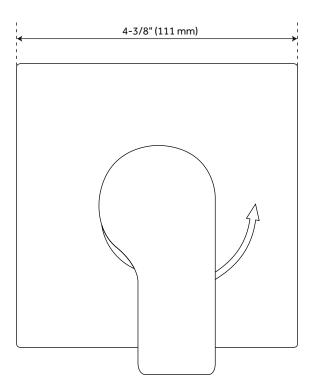
REVISED 10/05/2020

See Website For Warranty Information www.signaturehardware.com/warranty

IN-WALL SHOWER VOLUME CONTROL HANDLE

SKU: 948805





FEATURES

Width: 4-3/8" Height: 4-3/8" Depth: 2-3/4" Wall Thickness Range: 1" to 1-3/4"

CODES/STANDARDS

cUPC ASME A112.18.1/CSA B125.1 ICC/ANSI A117.1 (when installed according to ADA standards) Massachusetts Accepted

PRODUCT IMAGE





All dimensions and specifications are nominal and may vary. Use actual products for accuracy in critical situations.

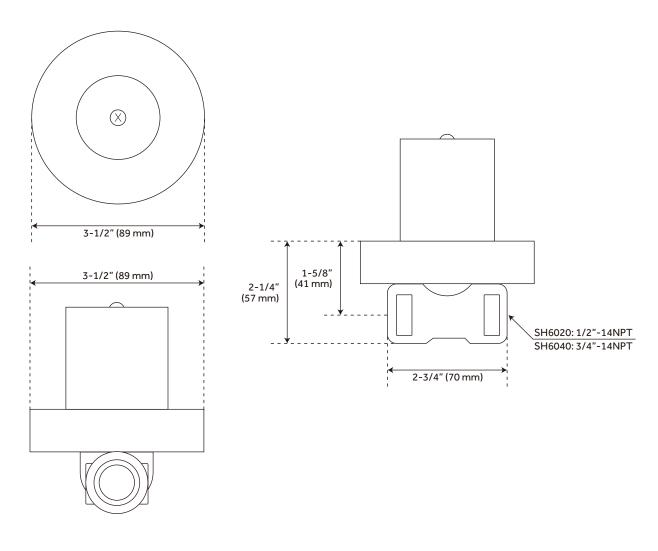
PAGE 2 Code: SHHB9007

ISI) SIGNATURE HARDWARE

See Website For Warranty Information www.signaturehardware.com/warranty

OPTIONAL VOLUME CONTROL VALVE WITH 1/2" -OR- 3/4" CONNECTION

SKU: 948805



FEATURES

Brass Valve Body Ceramic Cartridge Recommended Valve Installation Depth 1-5/8" to 2-3/8"

CODES/STANDARDS

cUPC ASME A112.18.1/CSA B125.1 Massachusetts Accepted **PRODUCT IMAGE**





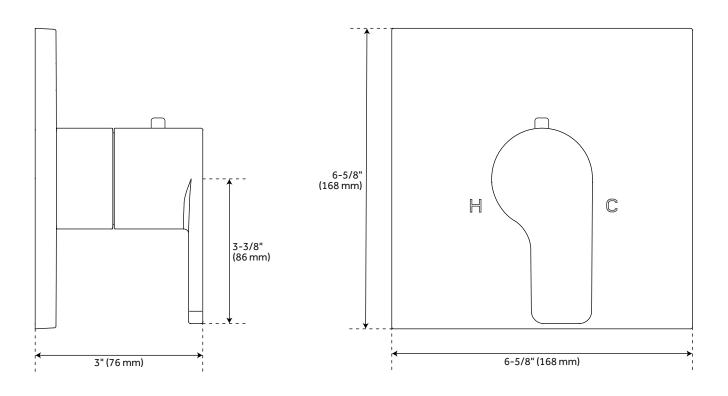
All dimensions and specifications are nominal and may vary. Use actual products for accuracy in critical situations.

PAGE 3 Code: SH6020, SH6040

SI) SIGNATURE HARDWARE

See Website For Warranty Information www.signaturehardware.com/warranty

THERMOSTATIC SHOWER VALVE SKU: 948805



FEATURES

Width: 6-5/8" Height: 6-5/8" Depth: 3" Wall thickness range: 1" to 1-3/4"

CODES/STANDARDS

cUPC ASME A112.18.1/CSA B125.1 Massachusetts Accepted **PRODUCT IMAGE**





All dimensions and specifications are nominal and may vary. Use actual products for accuracy in critical situations.

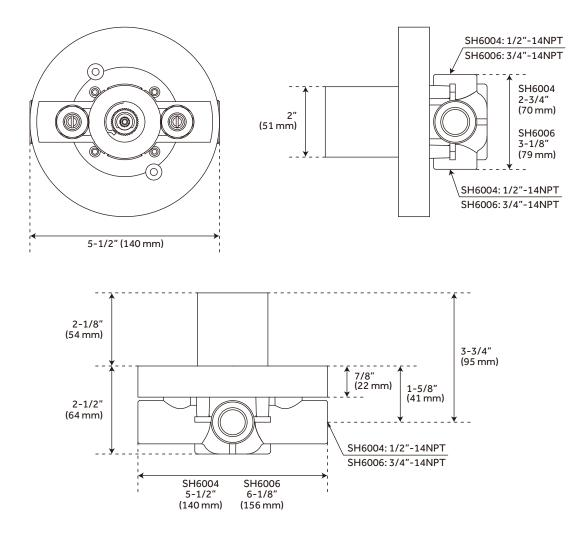
PAGE 4 Code: SHHB9009



See Website For Warranty Information www.signaturehardware.com/warranty

OPTIONAL THERMOSTATIC VALVE WITH 1/2" -OR- 3/4" CONNECTION

SKU: 948805



FEATURES

ISI

Bronze Valve Body Ceramic Cartridge Integral Water Stops and Check Valve Recommended Valve Installation Depth 1-5/8" to 2-3/8" Must Be Installed in Accordance With Provided Installation Instructions

CODES/STANDARDS

cUPC ASME A112.18.1/CSA B125.1 ASSE 1016 Type T Massachusetts Accepted

PRODUCT IMAGE





All dimensions and specifications are nominal and may vary. Use actual products for accuracy in critical situations.

PAGE 5 Code: SH6004, SH6006

SIGNATURE HARDWARE

See Website For Warranty Information www.signaturehardware.com/warranty