ST. MARTIN

IN-WALL SHOWER DIVERTER SKU: 948906



CONTENTS

DIVERTER	 PAGE 2
VALVE	 PAGE 3

FEATURES

Shape: Round Handle Type: Lever Assembly Required: No Installation Type: Wall Metal Handle Not Intended as a Shut Off Valve Six Total Settings Allow For Shared Water Flow Between Outlets, Giving You the Ability to Use Two Functions at Once Optional Rough-In Valve

SIGNATURE HARDWARE Lifetime Warranty

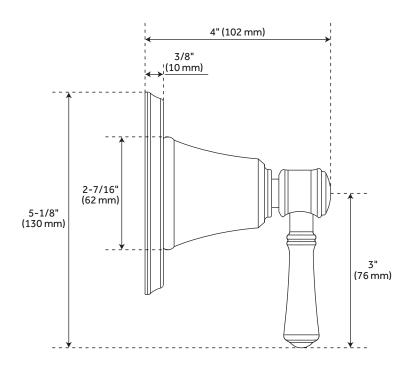
See website for detailed warranty information.

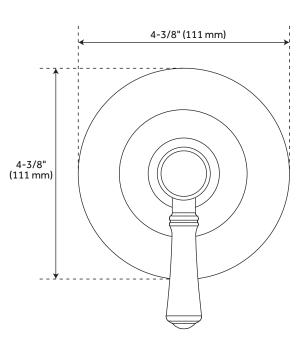
REVISED 01/16/2020

ST. MARTIN

IN-WALL SHOWER DIVERTER

SKU: 948906





FEATURES

Material: Brass Width: 4-3/8" Height: 4-3/8" Depth: 4" NPT Connection: 3/4"

CODES/STANDARDS

cUPC ASME A112.18.1/CSA B125.1 ADA compliant (when installed according to ADA standards) Massachusetts Accepted

SIGNATURE HARDWARE LIFETIME WARRANTY See website for warranty information

RO

PAGE 2 Code: SHSM9005BN/SHSM9005CP SHSM9005ORB/SHSM9005PN

UPCR

All dimensions and specifications are nominal and may vary. Use actual products for accuracy in critical situations.

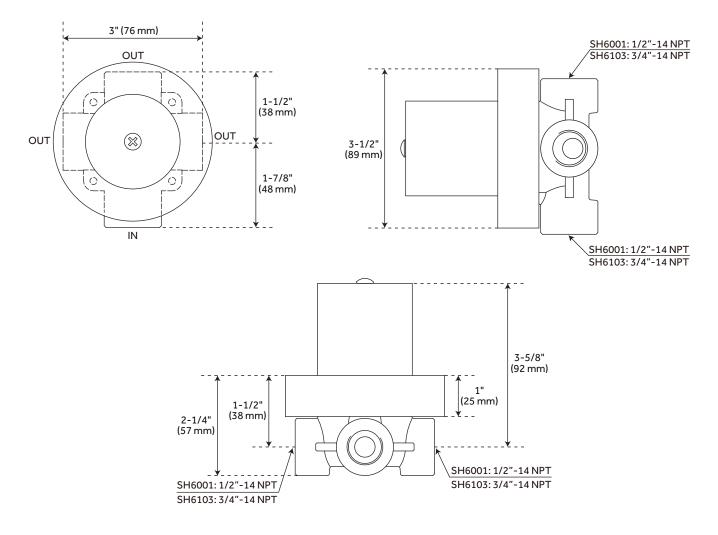


customer service 1.800.221.3379 signature**hardware**.com

ST. MARTIN

OPTIONAL 3-WAY IN-WALL DIVERTER ROUGH-IN VALVE

SKU: 948906



FEATURES

Material: Brass NPT Connection: 3/4" Available Single-Function Diverter Valve Cartridge Restricts Water Flow to One Outlet at a Time Ceramic Cartridge Must Be Installed in Accordance With Provided Installation Instructions CODES/STANDARDS

cUPC ASME A112.18.1/CSA B125.1 Massachusetts Accepted SIGNATURE HARDWARE LIFETIME WARRANTY See website for warranty information





All dimensions and specifications are nominal and may vary. Use actual products for accuracy in critical situations.

PAGE 3 Code: SH6103