PROVINCETOWN PRESSURE BALANCE SHOWER VALVE

SKU: 948894

Code: SHPR8010, SH4001



FEATURES

Installation Type: Wall Mount Features: Pressure-Balanced

Design: Modern Material: Brass

Assembly Required: No

Shape: Round Handle Type: Lever

Installation Type: Wall Mount

NPT Connection: 1/2"
Valve Trim Width: 6-3/4"
Valve Trim Height: 6-3/4"
Valve Trim Diameter: 6-3/4"

ASME A112.18.1/CSA B125.1 ASSE 1016 Type P



PROVINCETOWN PRESSURE BALANCE SHOWER VALVE

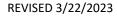
SKU: 948894

Code: SHPR8010, SH4001



ADDITIONAL FEATURES

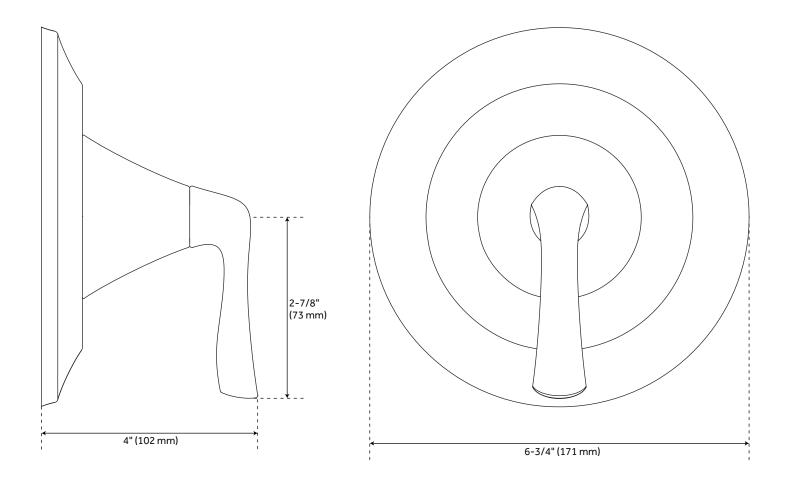
- Metal handle.
- Optional Rough-in Valve:
 - Pressure balance valve with integral stops.
 - One-piece cartridge design for ease of maintenance.
 - · Back-to-back capability.
 - · Ceramic disc valve cartridge.
 - Cast bronze valve body.
 - · Adjustable temperature limit stop.
 - Quick remove plaster guard.
 - · Easy mounting brackets.



PROVINCETOWN PRESSURE BALANCE SHOWER VALVE

SKU: 948894

SHPR8010, SHPR8010Z

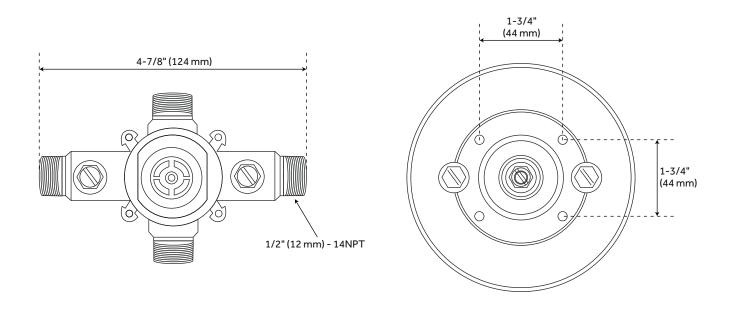


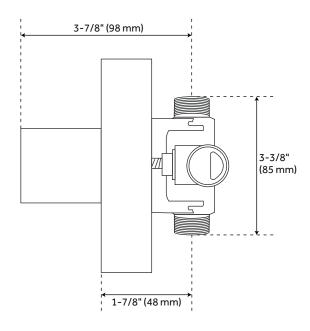
All dimensions and specifications are nominal and may vary. Use actual products for accuracy in critical situations.

PROVINCETOWN OPTIONAL PRESSURE BALANCE TUB & SHOWER ROUGH-IN VALVE

SKU: 948894

SH4001





All dimensions and specifications are nominal and may vary. Use actual products for accuracy in critical situations.