## THERMOSTATIC SHOWER VALVE WITH VOLUME CONTROL

SKU: 948779



### **CONTENTS**

VOLUME CONTROL	 PAGE 2
VOLUME CONTROL VALVE	 PAGE 3
THERMOSTATIC TRIM	 PAGE 4
THERMOSTATIC VALVE	 PAGE 5

#### **FEATURES**

Material: Brass Handle Type: Lever Features: Thermostatic Assembly Required: No Installation Type: Wall Mount Metal Handle

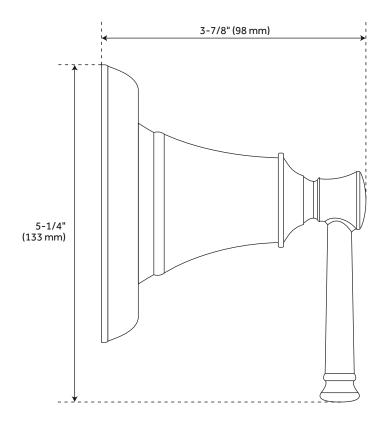
Optional Rough-In Valve

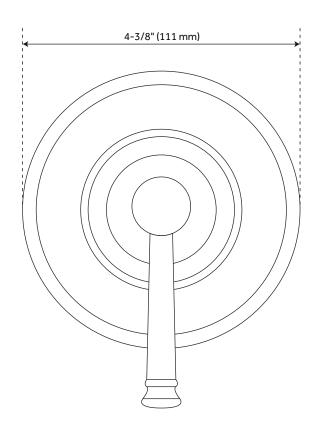
Mounting Hardware Included: Yes
Temperature Outlet Factory Preset to 104
Degrees Fahrenheit
Scald Guard Protection
High Temperature Limit Stop
Thermostatic Technology Keeps Shower
Temperature Within 1 Degree Celsius
Factory-Calibrated Comfort Setting at 104 Degrees
Farenheit

REVISED 10/05/2020

# SHOWER VOLUME CONTROL

SKU: 948779





### **FEATURES**

Width: 4-3/8" Height: 5-1/4" Depth: 3-7/8"

Valve Trim Diameter: 4-3/8" Wall Thickness Range: 1" to 1-3/4"

#### **CODES/STANDARDS**

cUPC ASME A112.18.1/CSA B125.1 ICC/ANSI A117.1 (when installed according to ADA standards) Massachusetts Accepted

#### **PRODUCT IMAGE**





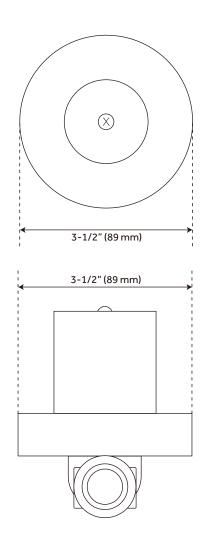
 $All \ dimensions \ and \ specifications \ are \ nominal \ and \ may \ vary. \ Use \ actual \ products \ for \ accuracy \ in \ critical \ situations.$ 

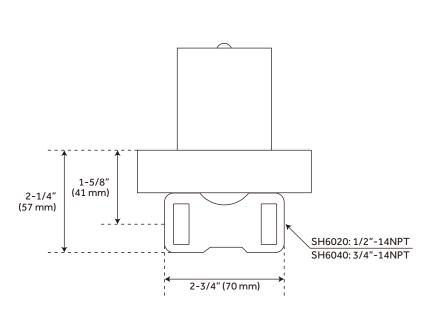
PAGE 2 Code: SHBE9007



# OPTIONAL VOLUME CONTROL VALVE WITH 1/2" -OR- 3/4" CONNECTION

SKU: 948779





### **FEATURES**

Brass Valve Body Ceramic Cartridge Recommended Valve Installation Depth 1-5/8" to 2-3/8"

## CODES/STANDARDS

cUPC ASME A112.18.1/CSA B125.1 Massachusetts Accepted

#### **PRODUCT IMAGE**



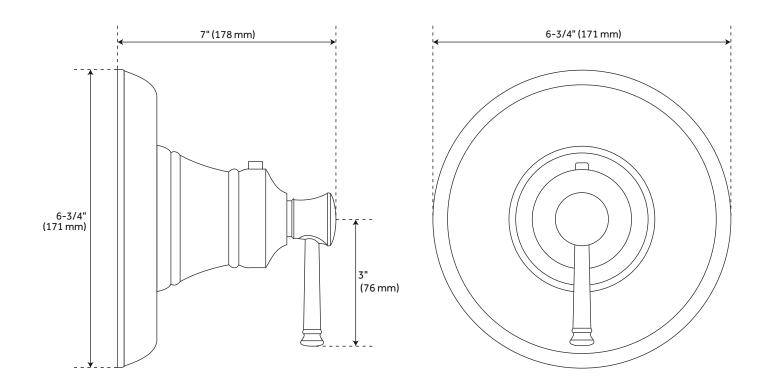


 $All \ dimensions \ and \ specifications \ are \ nominal \ and \ may \ vary. \ Use \ actual \ products \ for \ accuracy \ in \ critical \ situations.$ 

PAGE 4 Code: SH6020, SH6040

## THERMOSTATIC SHOWER VALVE

SKU: 948779



### **FEATURES**

Diameter: 6-3/4" Depth: 7"

Wall Thickness Range: 1" to 1-3/4"

#### **CODES/STANDARDS**

cUPC ASME A112.18.1/CSA B125.1 Massachusetts Accepted

#### **PRODUCT IMAGE**



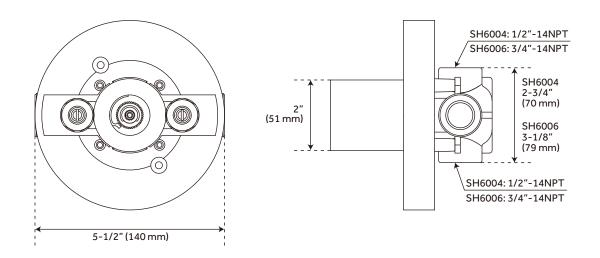


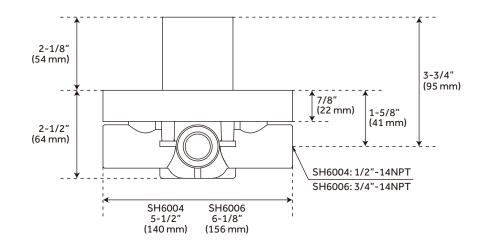
 $All \ dimensions \ and \ specifications \ are \ nominal \ and \ may \ vary. \ Use \ actual \ products \ for \ accuracy \ in \ critical \ situations.$ 

PAGE 3 Code: SHBE9009

## OPTIONAL THERMOSTATIC VALVE WITH 1/2" -OR- 3/4" CONNECTION

SKU: 948779





#### **FEATURES**

Bronze Valve Body
Ceramic Cartridge
Integral Water Stops and
Check Valve
Must Be Installed in Accordance
With Provided Installation
Instructions

#### **CODES/STANDARDS**

cUPC ASME A112.18.1/CSA B125.1 ASSE 1016 Type T Massachusetts Accepted

#### **PRODUCT IMAGE**





All dimensions and specifications are nominal and may vary. Use actual products for accuracy in critical situations.

PAGE 5 Code: SH6004, SH6006