ATLAS

36" ATLAS 60/40 OFFSET DOUBLE-BOWL STAINLESS STEEL FARMHOUSE SINK -CURVED APRON - PEWTER SKU: 944667



CONTENTS

SINK	 PAGE 2
GRID	 PAGE 3

FEATURES

Sound insulation coating/pads on sides and bottom. Rear drain location. Material: Stainless Steel Basin Split: 60/40 Apron Design: Curved Faucet Centers: No Faucet Hole Number Of Basins: 2 Product Color: Pewter Metal Gauge/thickness: 16 Gauge Faucet Included: No Drain Included: Optional Sink Installation: Farmhouse

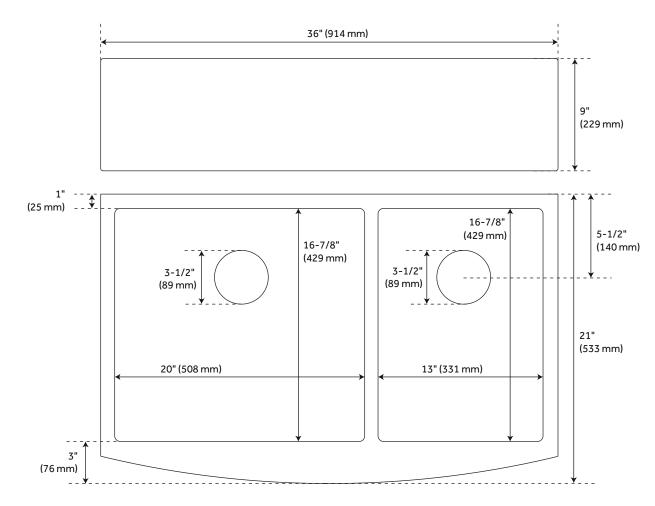
REVISED 04/21/2021

(ISI) SIGNATURE HARDWARE

ATLAS

36" ATLAS 60/40 OFFSET DOUBLE-BOWL STAINLESS STEEL FARMHOUSE SINK -CURVED APRON - PEWTER

SKU: 944667



FEATURES

Length: 36" Width: 21" Height: 9" Large Bowl Length: 20" Large Bowl Width: 16-7/8" Small Bowl Width: 16-7/8" Small Bowl Width: 16-7/8" Water Depth To Rim: 8-5/8" Apron Front Rim Thickness: 3" Side And Back Rim Thickness: 1" Fits Drain Hole Size: 3-1/2" **PRODUCT IMAGE**



PAGE 2

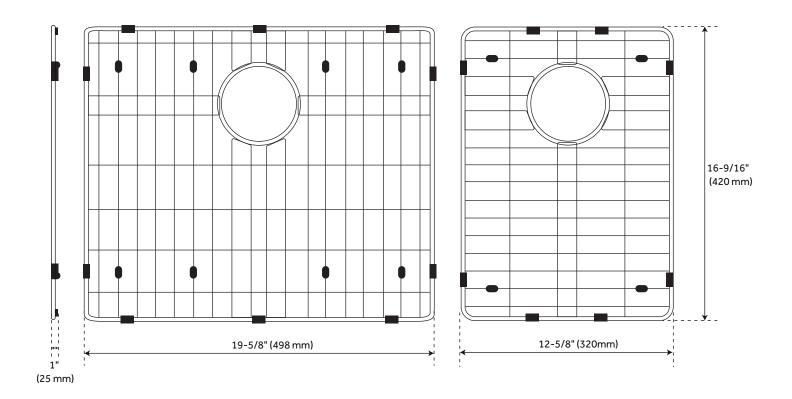
All dimensions and specifications are nominal and may vary. Use actual products for accuracy in critical situations.



See Website For Warranty Information www.signaturehardware.com/warranty

ATLAS

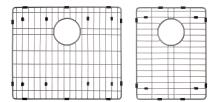
DOUBLE BOWL SINK GRIDS SKU: 951154



FEATURES

Large Grid Length: 19-5/8" Large Grid Width: 16-9/16" Small Grid Length: 12-5/8" Small Grid Width: 16-9/16" Height: 1" Fits Drain Hole Size: 3-1/2"

PRODUCT IMAGE



PAGE 2

All dimensions and specifications are nominal and may vary. Use actual products for accuracy in critical situations.

TAGE 2

Code: 536225



See Website For Warranty Information www.signaturehardware.com/warranty