

TRIMBLE DUAL SHOWER HEAD SHOWER SYSTEM

WITH HAND SHOWER

SPECIFICATIONS

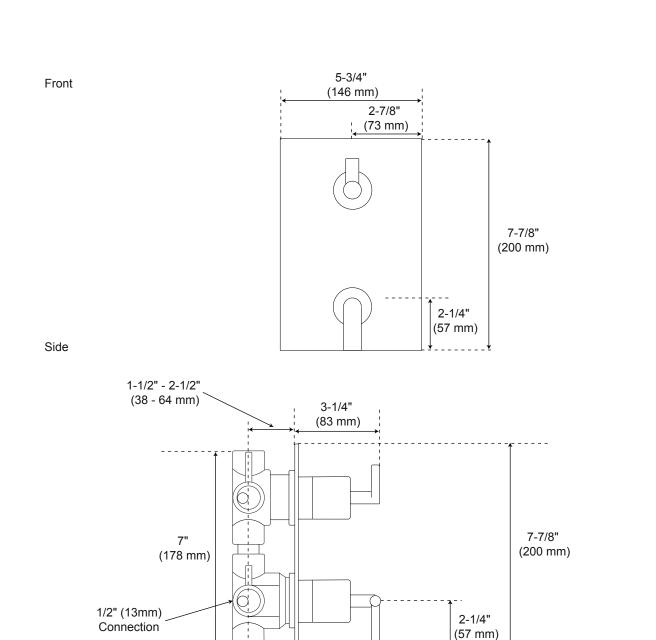
CONTENTS

Diverter	2
Wall Shower Head	3
Overhead Shower Head	
Handshower	5





Diverter

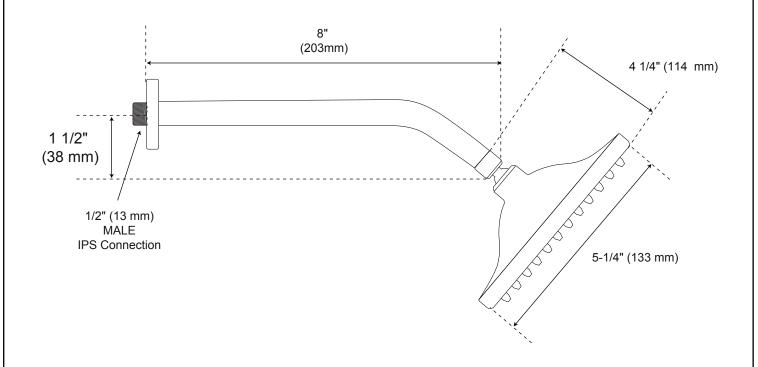






Wall Shower Head

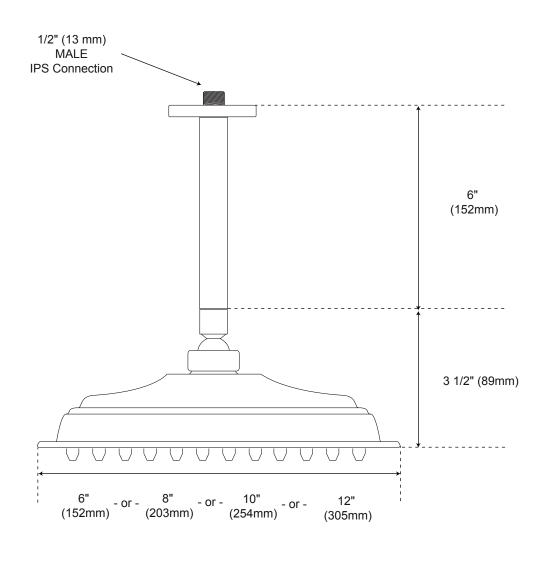
Side







Overhead Shower Head







Handshower

Side Front 3-1/2" (89mm) 1" (25mm) 00**0**00 00000 00000 00**0**00 00**0**00 9" 7-7/8" (229mm) (200mm) 1/2" (13mm) MALE 2-1/8" (55mm) **IPS** Connection 5' Hose All product dimensions are nominal.



customer service: 1.866.855.2284 signature**hardware**.com



