
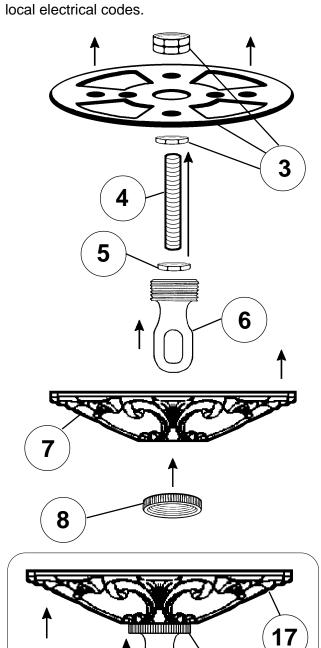
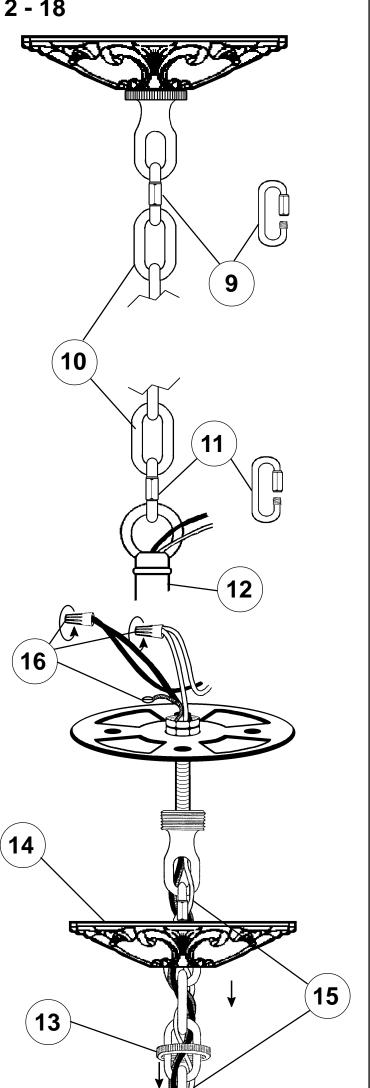
## Instructions for electrician **STEPS 2 - 18**

WARNING: THIS LUMINAIRE MUST BE MOUNTED OR SUPPORTED INDEPENDENTLY OF AN OUTLET BOX.




All electrical components must be installed by a licensed electrician in accordance with the National Electric Code and the appropriate





## CHANDELIER 5010- \_\_\_ TRIM DIAGRAM

(Finish Option)



## **SCHONBEK**®

See diagram on back page Follow steps in exact order Save this trim diagram for future reference



Four-digit number on outside of carton. PACKER # See crystal package label.

See crystal package label. ORDER # \_\_\_





## Instructions for crystal trimming STEPS 19 - 35

