DV22K6800EW

SAMSUNG

Samsung 24" Front-Load Electric Dryer

4.0 cu. ft. Capacity DOE



Signature Features

Smart Care

• Smart Care interacts with your washer and dryer to perform an immediate diagnosis and offer quick solutions.

Sensor Dry

• Optimizes cycle time and temperature to dry clothes thoroughly, while preventing heat damage.

12 Preset Drying Cycles

• Covers almost any drying need for your active family.

Available Color

White



Smart Care



Sensor Dry

Features

- Smart Care
- Sensor Dry
- 12 Preset Dry Cycles
- 8 Options
- Stainless Steel Drum
- 5 Temperature Settings
- 5 Timed Dry Settings
- 4-Way Venting
- Dryer Drum Light
- Reversible See-Through Door

Convenience

- Child Lock
- Filter Check Indicator

Rating 260 kWh/yr

DV22K6800EW

SAMSUNG

Samsung 24" Front-Load Electric Dryer

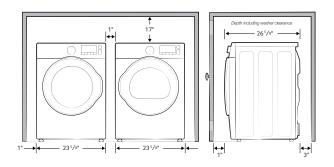
4.0 cu. ft. Capacity DOE

Installation Specifications

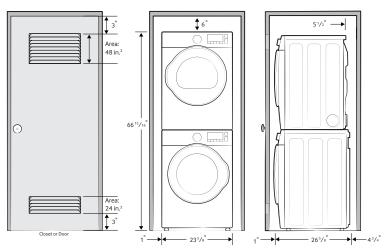
If the washer and dryer are installed together or the dryer alone, the closet front must have two unobstructed air openings for a combined minimum total area of 72-inch² (see stacked build below). Your washer alone does not require a specific air opening.

1. Alcove or closet installation

Minimum Clearance for Closet and Alcove Installations:

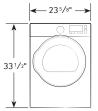


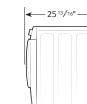
2. With stacked washer and dryer



Dimensions

Required Dimensions for Installation with Pedestal:







4-Way Venting

12 Preset Dry Cycles:

Normal, Heavy Duty, Towels, Permanent Press, Active Wear, Delicates, Wool, Sanitize, Time Dry, Air Fluff, Quick Dry, Wrinkle Release

8 Options:

Mixed Load Bell, Wrinkle Prevent, My Cycle, Adjust Time, Sound, Child Lock, Smart Care, Drum Light

5 Temperature Settings:

High, Medium, Medium Low, Low, Extra Low

5 Dry Levels:

Very Dry, More Dry, Normal Dry, Less Dry, Damp Dry

Warranty One (1) Year Parts and Labor

Product Dimensions & Weight (WxHxD)

Dimensions: 23⁵/₈" x 33¹/₂" x 25¹³/₁₆" Weight: 88 lbs

Shipping Dimensions & Weight (WxHxD)

Dimensions: $26^{1}/_{4}$ " x 35" x $27^{1}/_{2}$ " Weight: 93 lbs

Electric White	Model # DV22K6800EW	UPC Code 887276124537	
Matching Washer			
White	WW22K6800AW	887276126876	

Optional Stacking Kit	
Sold separately SK-DH	887276151052

Optional Side Vent Kit Sold separately DV-2A/XAA 887276146416

Actual color may vary. Design, specifications, and color availability are subject to change without notice. Non-metric weights and measurements are approximate.

©2018 Samsung Electronics America, Inc. 85 Challenger Road, Ridgefield Park, NJ 07660. Tel: 800-SAMSUNG. samsung.com. Samsung is a registered trademark of Samsung Electronics Co., Ltd