robern

Main Line Series Framed Cabinet D2C1630D4 Specification Sheet

Features

- Metal Framed Mirrored Cabinet
- All cabinets are non-handed/reversible
- Mirrored interior with 3 adjustable, cantilevered glass shelves
- Cantilever shelving adjustable in 1" increments
- Includes installation hardware for recess mounting
- Can be recessed or surface mounted (surface mounting kit required)
- Blum 155° slow close hinges

Optional Features & Upgrades

- PORTRAY Electric Upgrade (P2ELECTRIC included with TM option)
- IQ[™] Digital Lock Box (DLB or DLB-16)
- Other widths/heights available
- Glass Storage Bins (GLASSBIN3.25, GLASSBIN5.25, GLASSBIN8.5)

Construction

- Rust free Satin anodized aluminum construction
- Blum hinges standard
- 3 mirror design rear of cabinet and both sides of door

Codes/Standards (Electrical Upgrade Only)

- Electric Option Models are ETL certified to:
 - UL 962
 - CSA Standard C22.2 No. 68

Dimensions

Width: 15-3/8" (391 mm) Height: 30-1/16" (764 mm) Depth: See page 2 for dimensions

Installation Options

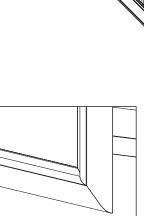
Recessed Mount - Rough Opening - 14-1/2" W x 29-1/4" H x 4" D

(368 mm W x 743 mm H x 102 mm D)

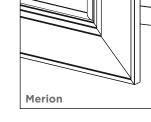
Surface Mount (Single Cabinet) - Reference Surface Mount Kit when ordering (P2SMKIT)

Electrical Upgrade Only

- 120 VAC 60HZ 20A
- Field wire location as shown in drawing
- 1/2" conduit (Ø7/8" actual) electrical knockout location



Bryn Mawr



See page 2 for frame dimensions.

		-
Rosemont		



SC = Slow-Close Hinges

Model Number Key

Width Height Depth

30 D4 BM = Bryn Mawr

ME = Merion

Frame Style

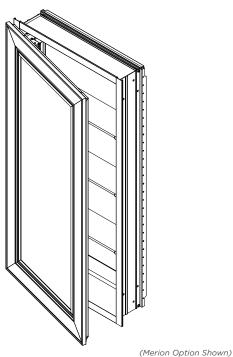
RM = Rosemont

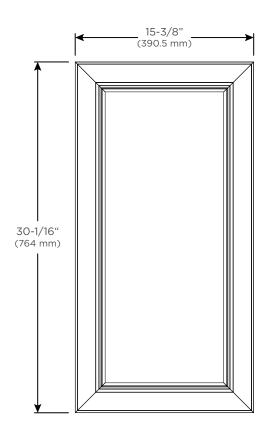
Frame Finish

- 66 = Nickel
- 67 = Vintage Brass
- 74 = Brushed Black
- 75 = Brushed Bronze
- 76 = Chrome
 - 77 = Polished Nickel

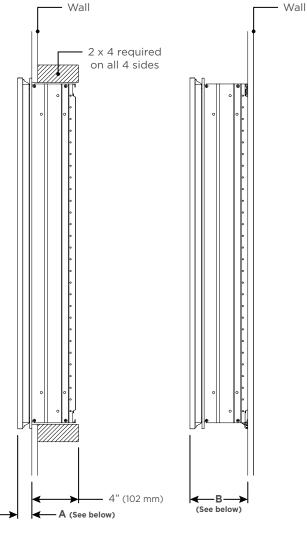
Package Option

TM = Slow-Close Hinges, Sliding Magnification Mirror, Magnetic Strip, Interior Lighting, USB Charging Ports, Electrical Outlets, Phone Holder





Front View



Recess Mount

Surface Mount



Click or scan the QR code to see the rough opening and electrical details found in the Mainline Series cabinet installation instructions.

Use the camera app on your mobile device to look at this QR code. This will allow you to quickly access web pages and other relevant documents.

