

INSTALLATION GUIDE FOR PCADR5030BN and PCADR5030MBK



SAFETY INFORMATION

Released Date: 2023-03-30

Please read and understand this entire manual before attempting to assemble, install or operate the product.

WARNING

• RISK OF ELECTRIC SHOCK - Before beginning installation, turn off electricity at the circuit breaker box or the main fuse box.

CAUTION

- For your safety, read instructions completely before beginning installation.
- If in doubt about electrical installation, consult a licensed electrician.

TOOLS REQUIRED









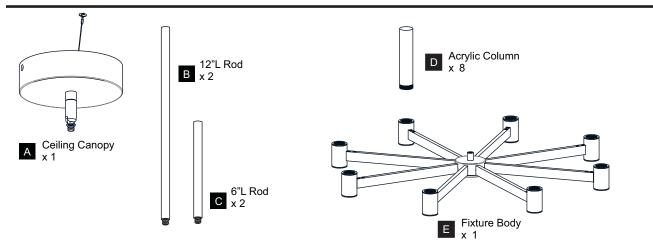
Ratings	120Vac, 60Hz	
	Model No.	Wattage
	PCADR5030BN	27W
	PCADR5030MBK	27W

CARE AND MAINTENANCE

• Wipe clean using soft, dry cloth or static duster. Always avoid using harsh chemicals and abrasives to clean fixture as they may damage the finish.

If you need further assistance call Quoizel Customer Care at 1-800-645-3184 (9:00am - 5:00pm EST), or visit us on-line at www.quoizel.com.

PACKAGE CONTENTS



MOUNTING HARDWARE







BB Mounting Screw x 2



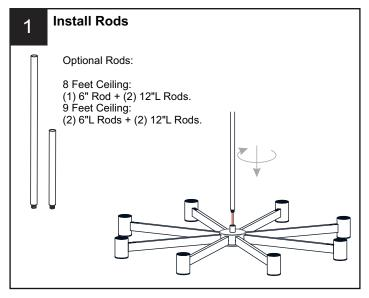
CC P3 Wire Connector

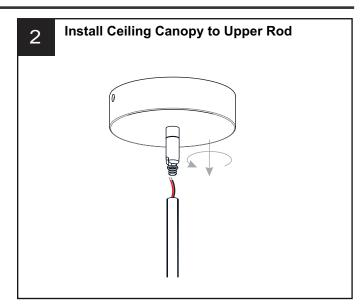


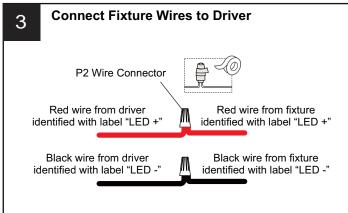
P2 Wire Connector

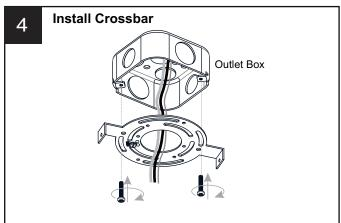


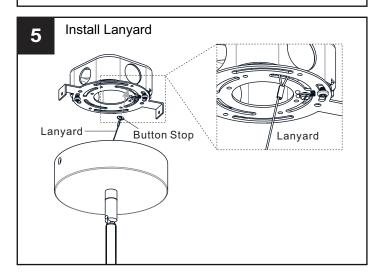
Outlet Box Screw x 2

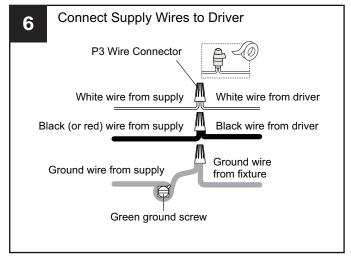


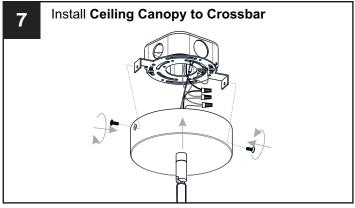


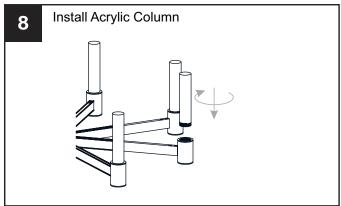












Your installation is now complete! Restore electricity and save this sheet for future reference.