1012-24BP PREFERRED TOWEL SHELF WITH 1 BAR





MODERN TOWEL SHELF

NO ASSEMBLY IS REQUIRED THE TOWEL SHELF COMES COMPLETELY

PART NUMBERS FINISH

1012-24BP BRIGHT POLISHED

1012-24BN BRUSHED NICKEL


ASSEMBLED

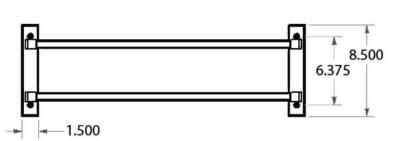
- SUPERIOR STRONG DESIGN
- SAVES 95% OF INSTALLATION LABOR

HARDWARE INCLUDED

- FULLY ASSEMBLED 304 STAINLESS STEEL TOWEL SHELF 1
- STAINLESS STEEL WALL SCREWS 4
- WALL ANCHORS 4

WALL MOUNTED



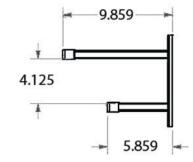




Product comes fully assembled. Simply unfold and install.









INSTALLATION:

Step 1 - Remove from package and rotate clockwise until shelf and bar are perpendicular to one another.

Step 2 - Attach shelf to wall using the provided stainless steel screws.

WOOD BLOCKING IS THE PREFERRED METHOD OF INSTALLATION

Limited Warranty: