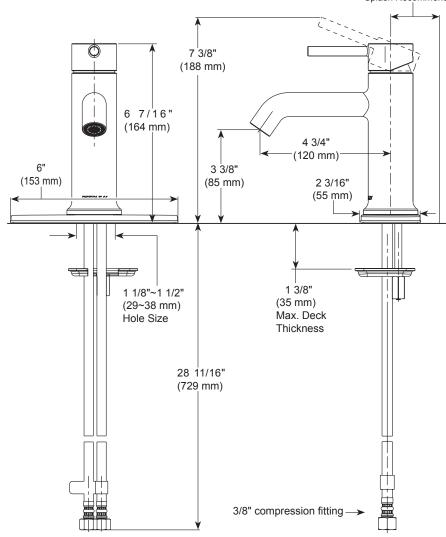
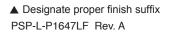
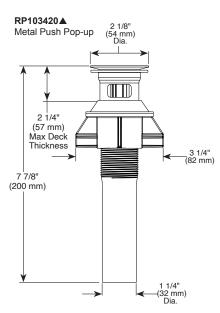
# PEERLESS

Min.2 1/2" (64 mm) Clearance to Back Splash Recommended

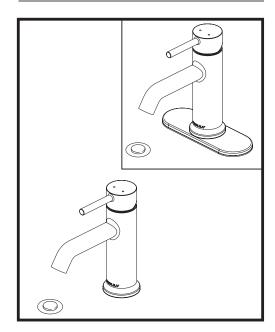


# RP103419 ▲ 50/50 Push Pop-up (54 mm) Dia. 2 1/8" (57 mm) Max Deck Thickness 7 7/8" (200 mm) 1 1/4"





## P1647LF▲ P1647LF▲-M-0.5



### **BATHROOM FAUCET:**

- Precept® Collection
- Single Handle Deck Mount
- 1 or 3 Hole Sink Applications

### **STANDARD SPECIFICATIONS:**

- Maximum 1.0 gpm @ 60 psi, 3.8 L/min @ 414 kPa (P1647LF▲)
- Solid metal casted body
- One or three hole mount (escutcheon optional, included)
- · Ceramic cartridge
- Red/Blue indicator markings
- Polymer braided flexible supply hose with 3/8" compression
- fitting 28 11/16" (729mm) long
- Models have 50/50 push pop-up
- Models with suffix "M" have metal push pop-up

### **WARRANTY:**

 Parts and Finish – Lifetime limited warranty; or for commercial purchasers, 10 years for multi-family residential (apartments and condominiums) and 5 years for all other commercial uses, in each case from the date that the product is received by the original purchaser or their authorized representative (installation contractor, etc.).



### **COMPLIES WITH:**

- ASME A112.18.1 / CSA B125.1
- ASME A112.18.2 / CSA B125.2
- $\xi$  Indicates compliance to ICC / ANSI A117.1
- EPA WaterSense<sup>®</sup> Applies to P1647LF▲ only