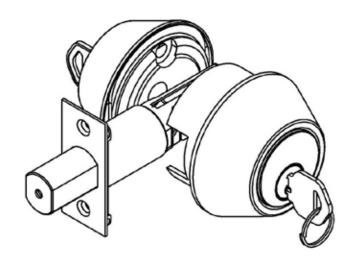


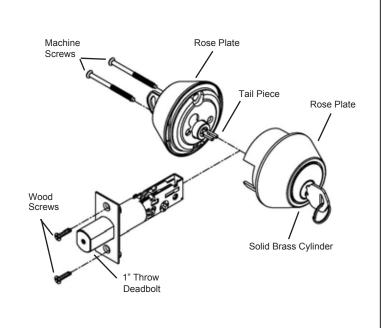
Specifications	
Door Prep.	Cross Bore: 2-1/8", Edge Bore:1".
Latch Backset	Deadbolt: Adjustable UL square corner deadbolt standard.
Door Thickness	1-3/8" to 1-3/4" standard.
Cylinder	6-pin SC "C" keyway solid brass cylinder standard. 5-pin KW keyway available.
Faceplate	1x2-1/4" square corner standard.
Strike Plate	2-3/4x1-1/8" square corner standard.
Handing	Reversible for left or right hand doors.
Bolt	1" throw for deadbolt.
ANS/BHMA	A 156.5 series 4000 Grade 2

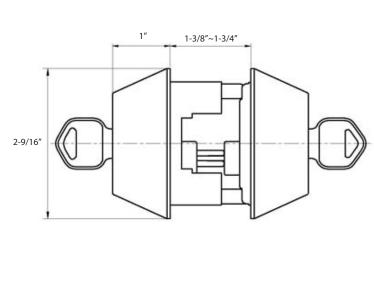
Function	Description
Single Cylinder	Bolt is operated by key from outside and turnpiece inside.
Double Cylinder	Bolt is operated by key on both sides.

^{*}Finish Availability - US 3, 5, 10B, 15, 26D, 32D









www.pamexinc.com