Towel Ring

Model: BS8-30

Features

Material: Solid Brass

Concealed Surface Mount Application

Provided with

Mounting Plate: 2-1/4" x 1"

o Plastic Anchors x 2

Steel Phillips Head Screws #8 x 1-1/4"

Projection: 1-5/8" from Mounting Surface

Overall Size: 6-1/2" x 7-1/2"

Ring: 6-1/2" Diameter

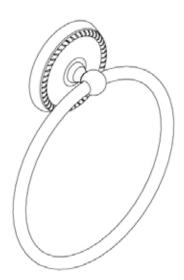
Available Finish:

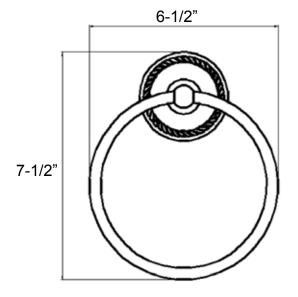
Chrome

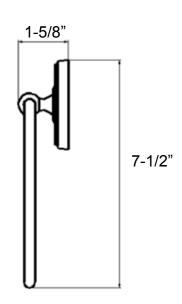
Polished Brass

- Chrome/Brass
- Satin Nickel
- Nickel/Brass









www.pamexinc.com

