NLOPAC-R7MS

7" AC Opal - Surface Mounted LED with PIR Motion Sensor

Source: 15W LED

1050lm

PRODUCT DESCRIPTION

The AC Opal LED Series LED fixture is designed to surface mount over a standard junction box. The low profile luminaire produces even illumination and integral PIR sensor activates when motion is detected. After 3 minutes of no motion, the fixture automatically turns off.

FEATURES

- Integral PIR Motion Sensor
- AC LED (No Driver)
- 3000K or 4000K @ 90+ CRI
- Mount on standard junction box
- \cdot $\,$ Can be used with recessed housings when used with optional retrofit kit
- ENERGY STAR certified
- · cETLus Listed for Wet Locations

SPECIFICATION

Construction: One piece die-cast aluminum formed luminaire. Aluminum body dissipates heat and extends life. Polycarbonate lens with integrated PIR motion sensor.

Mounting: AC Opal (no driver) is flat on the back and suitable for installation on or over most standard junction boxes.

PIR Motion Sensor: PIR (passive infrared) motion sensor for easy on/off operation. The sensor activates when motion is detected. After 3 minutes of no motion, the fixture automatically turns off. PIR sensor can detect motion up to 16' diameter away (unobstructed) when mounted at 8'.

Ratings: IC rated when used with a electrical junction box rated for direct contact with insulation. Fire rated when used with a fire rated junction box.

ELECTRICAL Input Voltage: 120V Input Frequency: 50/60Hz Lumens / Wattage: 1050Im / 15W (0.5W stand by power) Color Temperature: 3000K or 4000K Color Rendering Index: 90+ Operating temperature: -20°C to 45°C Dimming: Non-Dimmable

RETROFIT KIT

NLOPAC-56RECKIT: Opal can be mounted in 5" or 6" recessed housings using optional torsion spring kit.



LISTING

- · cETLus Listed for wet locations
- ENERGY STAR certified
- 5-Year Limited Warranty
- Suitable for use in closets when installed in accordance to NEC Section 410.16 (A)(1) and 410.16 (C)(1).



Туре

Project

Catalog No.

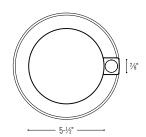
Notes

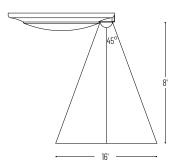
Performance Data		
Part Number	Lumens	CCT
NLOPAC-R7MS30W	1044Im	3000K
NLOPAC-R7MS40W	1054lm	4000K

PRODUCT IMAGES AND DIMENSIONS









Range of Motion Sensor (not to scale)

7" AC Opal with PIR Moti	on Sensor		Optional Accessory
Size / Lumens / Wattage	Color Temperature / CRI	Finish	Description
NLOPAC-R7MS = 7" / 10501m / 15W	30 = 3000K / 90 CRI 40 = 4000K / 90 CRI	W = White	NLOPAC-56RECKIT = Torsion Spring Kit / Recessed Retrofit Kit

Example: NLOPAC-R7MS30W = 7" AC Opal with PIR Motion Sensor, 1050lm / 15W, 3000K / 90 CRI, White finish

PHOTOMETRICS

7" AC Opal - Surface Mounted LED with PIR Motion Sensor

Туре

Project

Beam Diameter

6'-5"

12'-11"

19'-4"

25'-10"

32'-2"

Catalog No.

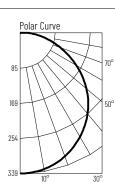
Notes

Zonal Lumen Summary			Candela T	Га	
	Zone	Lumens	% Luminaire	Vertical Angles	
	0-30	211	20.2	0	
	0-40	353	33.8	5	
	0-60	733	70.3	15	
	0-90	1011	96.9	25	
	90-180	33	3	35	
	0-180	1044	100	45	

able Candela 328 326 315 294 264 226

Test Information

Test Number: NTR1153R2 Part Number: NLOPAC-R7MS40W Lumens: 1054lm Wattage: 14.22W Efficacy: 74lpw CCT / CRI: 4000K / 90 CRI Spacing Criteria (0º-180): 1.28 Spacing Criteria (90º-270): 1.28



Polar Curve

82

164

246

328

Illuminance at a Distance			
70°	Distance from Luminaire	FC at Nadir Beam Diamete	
	2'	84.7fc	6'-4"
500	4'	21.2fc	12'-8"
50°	6'	9.4fc	19'
	8'	5.3fc	25'-5"
	10'	3.4fc	31'-8"
		•	

Illuminance at a Distance

FC at Nadir

81.9fc

20.5fc

9.1fc

5.1fc

3.3fc

Distance from

Luminaire

2'

4'

6'

8'

10'

70°

50°

30°

Zonal Lumen Summary			
Zone	Lumens	% Luminaire	
0-30	264	25.1	
0-40	435	41.3	
0-60	779	73.9	
0-90	1031	97.8	
90-180	23	2.2	
0-180	1054	100	

Candela	Table

Calification and		
Vertical Angles	Candela	
0	339	
5	338	
15	326	
25	304	
35	273	
45	233	

Test Information

Lumens: 1044lm

Wattage: 14.5W

Efficacy: 72lpw

Test Number: NTR1189R1

CCT / CRI: 3000K / 90 CRI

Spacing Criteria (0º-180): 1.28 Spacing Criteria (90º-270): 1.28

Part Number: NLOPAC-R7MS30W