NPR-4RPH

4" Pearl LED Round Fixed Pinhole Retrofit

Source: 12W LED

800lm or 1000lm

PRODUCT DESCRIPTION

Pearl LED Retrofit series is cULus classified for use in existing IC or Non-IC housings manufactured by Nora and others. The 4" retrofit luminaires deliver up to 1000 lumens with 2" pinhole to focus the beam spread through small opening. Available in fixed downlight or adjustable.

FEATURES

- · 1000Im LED output (800Im with Comfort Dim)
- · Cree® LED COB or Comfort Dim Technology
- · 2700K, 3000K, 3500K, 4000K @ 90+ CRI
- Field changeable optics included (Spot, Narrow Flood and Flood - installed)
- · Integral dimmable driver
- Includes medium base socket adapter for easy retrofitting in 4" recessed housings
- 5-year limited warrantyENERGY STAR certified
- · cULus classified for wet locations

SPECIFICATION

Construction: Reflectors are constructed of heat dissipating, die-cast aluminum. The aluminum die-cast LED heat sink is threaded to fit the reflector and transfer heat.

Mounting: Reflector includes friction blades to mount securely to housing.

OPTICS

Each reflector includes field changeable optics (28° spot, 38° narrow flood and 53° flood - preinstalled). Premium 15° and 25° TIR optics are also available.

ELECTRICAL

Input Voltage: 120V

Lumens / Wattage: 1000lm / 12W (800lm w/ Comfort Dim) Color Temperature: 2700K, 3000K, 3500K, 4000K

CRI: 90+CRI

Operating Temp.: 0°C to 25°C ambient temperature

Lifetime: 50,000 hours @ L70

Comfort Dim: Comfort Dim color tunes the temperature from a bright 3100K, to a romantic and comfortable 2000K on a gradual, even curve. Available in 800lm only.

Dimming: Triac or ELV

Click Here or check complete dimmer list at www.NoraLighting.com in the "Compatibility" page under "Resources" tab

COMPATIBLE HOUSINGS

Pearl retrofit reflectors are compatible with most 4" IC and Non-IC housings by Nora and others.

Fire Box

NFBIC-4LMRATA* ICAT Dedicated LED
NFBIC-4INCATA ICAT Line Voltage

New Construction

NSIC-4LMRAT* Max. Adjustability ICAT Dedicated LED

NHIC-4LMRAT* ICAT Dedicated LED
NHIC-4LMRAT/277* ICAT Dedicated LED, 277V
(includes step-down transformer)

NSIC-4010AT ICAT Line Voltage
NS-4010AT AT Line Voltage
NHIC-4G24AT ICAT GU24
Remodel

NHRIC-4LMRAT* ICAT Dedicated LED
NSRIC-4040AT ICAT Line Voltage
NSR-4040AT AT Line Voltage
NHRIC-4G24AT ICAT GU24

* Nora Dedicated LED housings are cULus listed for use only with Nora LED Retrofits.

Retrofit: Pearl retrofit series includes medium base screw-socket adapter (NRA-211SM) for retrofitting into existing medium base downlight housings. GU24 socket adapter is available for use with GU24 housings, must specify NRA-212SM.

Accessories: Reflectors will accommodate (1) hex louver and (1) translucent deco collar or opaque snoot, no accessory holder is required, see accessories page.

LABELS AND LISTINGS

- · cULus classified for Wet Locations
- ENERGY STAR certified
- · RoHS compliant
- · 5-Year Limited Warranty
- Certified to the high efficacy requirements of California Title 24 JA8-2019





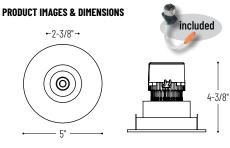








Project
Catalog No.
Notes



NPR-4RPH Round Adjustable Pinhole Non-Adjustable



Type

BB Black Pinhole Black Flange





HZMPWHaze Pinhole
Matte Powder White Flange



MPWMatte Powder White Pinhole
Matte Powder White Flange

4" Pearl LED Round Fixed Pinhole Retrofit

 Reflector Type
 Color Temperature / Lumens
 Finish

 NPR-4RPH = Round Fixed Pinhole
 27X = 2700K / 1000lm
 BB = Black / Black

 30X = 3000K / 1000lm
 BMPW = Black / Matte Powder White

 35X = 3500K / 1000lm
 HZMPW = Haze / Matte Powder White

 40X = 4000K / 1000lm
 MPW = Matte Powder White

 CDX = Comfort Dim / 800lm

Example: NPR-4RPH27XMPW = 4" Pearl LED Round Fixed Pinhole Retrofit, 2700K / 1000lm, Matte Powder White finish



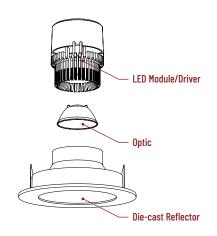
4" Pearl LED Retrofit Accessories

Pearl LED Round Fixed Pinhole Retrofit

Гуре		
Project		
Catalog No.		
Notes		

FIELD CHANGEABLE OPTICS

Pearl reflectors include spot, narrow flood and flood optics. Optics can be changed in the field by removing LED module from die-cast reflector. Replacement optics include an optional frosted lens. Note: Premium TIR optics are not compatible with Comfort Dim LED modules.







Frosted Filter-Optic

NIO-REFL15FR	15° Optic
NIO-REFL25FR	28° Optic
NIO-REFL38FR	38° Optic
NIO-REFL60FR	53° Optio

Optic assemblies includes specified optic and optional frosted lens. 28°, 38° and 53° optics are included with each reflector.

Premium TIR Optics

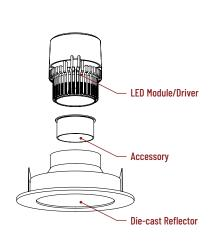
15° Optic
25° Optic

Premium TIR (total internal reflection) optics create optimal spot and narrow flood beam spread.

Not compatible with Comfort Dim (CDX) LED module

ACCESSORIES

Pearl accessories can be added at any point in the design process. Accessories easily install between LED module and die-cast reflector. Luminaire will accommodate (1) hex louver and (1) collar accessory, no accessory holder required.







Translucent Decorative Collar

NIO-AS14(color)	5/8" length
NIO-AS19(color)	3/4" length
NIO-AS26(color)	1" length
Colors	-

AM (amber), BLU (blue), FR (frosted), R (red)

Translucent collars color the aperture with the specified color while producing white general light. Collars are available in different lengths. Use to add interest, create a theme, match a theme or define a space.



Opaque Collar Snoot

NIO-AS14(color)	5/8" length
NIO-AS19(color)	3/4" length
NIO-AS26(color)	1" length
<u>Color</u> :	

BLK (black), MPW (matte powder white), WH (white)

Opaque snoot greatly reduces aperture brightness while preserving light output. (Note: Black snoot will reduce light)



Hex Cell Louver

NIO-HC	Black

Hex cell louver subtly reduces aperture brightness by reducing light output by about 20%.

PHOTOMETRICS

4" Pearl LED Round Bullnose Retrofit

Type

Project

Catalog No.

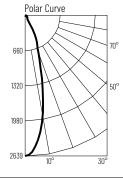
Notes

Test Information

Test Number: NTR1536 Part Number: NPR-4PH30XXWW Beam Spread: 28° Spot Lumens: 989Im

Spacing Criteria (90º-270): 0.48

Wattage: 11.62W Efficacy: 85lpw CCT / CRI: 3000K / 90 CRI Spacing Criteria (0º-180): 0.48



Illuminance at a Distance

Distance from Luminaire	FC at Nadir	Beam Diameter
4'	165fc	2'
6'	73.3fc	3'-1"
8'	41.2fc	4'-1"
10'	26.4fc	5'-1"
12'	18.3fc	6'-1"

Zonal Lumen Summary

Zone	Lumens	% Luminaire		
0-30	771	77.9		
0-40	824	83.3		
0-60	915	92.5		
0-90	987	99.7		
90-180	3	0.3		
0-180	989	100		

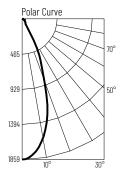
Candela Table

candela rable		
Vertical Angles	Candela	
0	2639	
5	2432	
15	1221	
25	514	
35	80	
45	61	

Test Information

Test Number: NTR1537 Part Number: NPR-4RPH30XXWW Beam Spread: 38° Narrow Flood Lumens: 983Im

Wattage: 11.66W Efficacy: 84lpw CCT / CRI: 3000K / 90 CRI Spacing Criteria (0º-180): 0.64 Spacing Criteria (90º-270): 0.64



Illuminance at a Distance

Distance from Luminaire	FC at Nadir	Beam Diameter
4'	116fc	2'-10"
6'	51.6fc	4'-2"
8'	29fc	5'-7"
10'	18.6fc	7'
12'	12.9fc	8'-4"

Zonal Lumen Summary

Zone	Lumens	% Luminaire
0-30	757	77
0-40	811	82.5
0-60	905	92.1
0-90	980	99.8
90-180	2	0.3
0-180	983	100

Candela Table

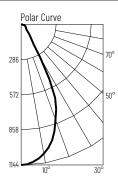
Candela
1859
1789
1305
557
80
61

Test Information

Test Number: NTR1538 Part Number: NPR-4RPH30XXWW Beam Spread: 53° Flood Lumens: 951lm

Lumens: 951lm Wattage: 11.71W Efficacy: 81lpw

CCT / CRI: 3000K / 90 CRI Spacing Criteria (0º-180): 0.86 Spacing Criteria (90º-270): 0.86



Illuminance at a Distance

Distance from Luminaire	FC at Nadir	Beam Diameter
4'	71.5fc	4'
6'	31.8fc	6'
8'	17.9fc	7'-11"
10'	11.4fc	9'-11"
12'	8fc	11'-11"

Zonal Lumen Summary

Zone	Lumens	% Luminaire
0-30	658	69.2
0-40	764	80.3
0-60	867	91.1
0-90	949	99.8
90-180	2	0.2
0-180	951	100

Candela Table

Vertical Angles	Candela
0	1144
5	1124
15	978
25	660
35	151
45	72

Lumen Output Multipliers

Color Temperature: 2700K (0.97), 3000K (1.00), 3500K (1.05), 4000K (1.09)