

ILLUMINATING THE FUTURE...SINCE 1989

NIO-4 Series 4" LED lolite Round & Square Adjustable/Non-Adjustable trims (Requires NIOICD-4 or NHRIOIC-4 Series housing - Specified Seperately)

PRODUCT DESCRIPTION

NSpec Lighting's lolite Series feature 4" square and round trims in a Regressed Gimbal and Regressed Cone adjustable. The die cast aluminum trims feature sharp clean edges and can be aimed down for general lighting or adjusted to highlight or wall wash a focal point. The lolite ships with a 60° beam spread reflector installed. A 25° and 38° reflector is also included and can be easily changed in the field. An Optional 15° reflector is available. The system provides 800 lumen output, 14 Watts and 95CRI. An obvious choice for Green Energy Efficient lighting in commercial and residential applications.

FEATURES

- 14 WattsCree LED COB package
- 800 Lumens
- 96 CRI
- 2700K, 3000K, and 4000K color temp.
- Ideal Connector
- Cable with insulating sleeve
- Go "Flood) reflector installed, 38° (Narrow flood) and 25° (Spot) reflector included.
 Adjustable square and round trims in Surface Gimbal, and Cone Regressed Gimbal, and Deep Regressed Style
- 15° (Narrow spot) reflector available
- 5-Year limited warranty
- cULus listed for Wet Location
- Dimmable

SPECIFICATION

TRIM

Trims are constructed of heat dissipating die-cast aluminum. The aluminum die-cast LED heat sink is threaded to fit the die-cast lamp holder. The precision threads and positive fit transfers heat to the trim. The adjustable allows for complete and full beam adjustment. The Regressed cone trims (NIO-4RC, NIO-4SC) optimize visual cut-off. Regressed Gimbal Adjustable (NIO-4RG, NIO-4SG) adjusts 45°, Regressed Cone Adjustable (NIO-4RC, NIO-4SC) adjusts 45°. Scientifically and specifiable "Unitized Thermal Management" (UTM) provides exceptional cool operation exceeding all industry standards

MOUNTINGTrim includes Friction Blades to mount trim securely to housing.

DIMMING

Triac Dimming

LE3 - 120V Triac or ELV Dimming LE4 - 120V Triac, ELV or 0-10V / 277V 0-10 Dimming

Click Here or refer to www.NoraLighting.com for complete updated dimmer list in the "Compatibility" page under the "Resource" tab

ELECTRICAL

120VAC Voltage: Current 350mA Power Consumption: 14 Watts Light Source: Cree Integrated Platform 800 to 700 lm

95 CRI 0°C to 75°C ambient temperature Operating Temperature:

Life Expectancy: 50,000 hours

COMPATIBLE HOUSINGS (REQUIRES NIOICD-4 OR NHRIOIC-4 SERIES HOUSING - SPECIFIED SEPERATELY)

NIO series is compatible with IC Air-Tight LED lolite Series Dedicated housings listed below. The housing is cULus listed for direct contact with insulation and meets ASTM E283 standards for Air Tight. Bar hangers are adjustable from 13 5/8" to 24 ½". Bar hangers are slotted for T-Bar installation and includes alignment feet.

Compatible Housings (12" x 7-5/8" x 4")

Catalog No.	Description
Double Wall	
NHIOICD-48LE3:	4" Iolite IC Air-Tight Low Voltage Housing (120V Triac / ELV Dimming)
NHIOICD-48LE4:	4" lolite IC Air-Tight Low Voltage Housing (120V Triac / 120V 0-10 / 277V 0-10 / ELV Dimming)
Remodel	
NHRIOIC-48LE3:	4" lolite IC Air Tight Dedicated Remodel Housing (120V Triac / ELV Dimming)

IOLITE SERIES - 4" LED ROUND & SQUARE TRIM

(REQUIRES NIOICD-4 OR NHRIOIC-4 SERIES HOUSING - SPECIFIED SEPERATELY)

Catalog No.	Trim Type	Trim Style	Color Temp.	Beam SPread	Finishes
NIO-4	R = Round	G = Regressed	27 = 2700K	X = 25°/38°/60°	WW = White, White
	S = Square	Gimbal	30 = 3000K		MPW = Mat Powder White
		$\mathbf{C} = \text{Regressed}$	35 = 3500K		NN = Nat. Metal, Nat. Metal
		Cone	40 = 4000K		BZ = Bronze, Bronze
		$\mathbf{D} = Deep$	50 = 5000K		Finishes (Only Cone Regress & Deep)
		Regressed Cone		BW = Black, White	
		NDC = Non-Adj. Deep			HW = Haze White
		Cone Regi	ress		

Example: NIO-4RG27XWW = lolite 4" Round Regressed Gimbal 27K with 25°/38°/60° Reflector, White Trim

Type

Project

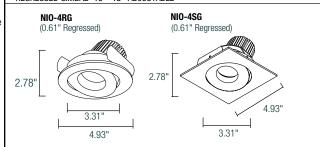
Catalog No.

Lamp/Wattage

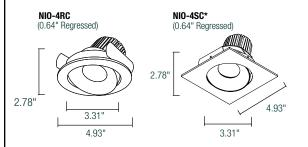
Lamp: LED 14 Watts 800 Lumens

DIMENSIONS:

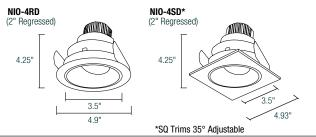
REGRESSED GIMBAL 40°-45° ADJUSTABLE



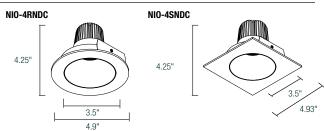
REGRESSED CONE 40°-45° ADJUSTABLE



DEEP REGRESSED CONE 40°-45° ADJUSTABLE*



DEEP REGRESSED CONE NON-ADJUSTABLE



ACCESSORIES

NIO-HC: HEX CELL LOUVER FOR 2" & 4" IOLITE
NIO-REFL.15: 15 Degree Reflector - Narrow Spot (OPTIONAL)
NIO-REFL.25: 25 Degree Reflector - Spot (NCLUDED)
NIO-REFL.60: 38 Degree Reflector - Florod (NCLUDED)
NIO-REFL.60: 60 Degree Reflector - Florod (NCLUDED)
NIO-REFL.56: 15" Reflector - Florod (NCLUDED) NIO-FMMR-4R: 4" ROUND FLUSH MOUNT MUD RING FOR IOLITE NIO-FMMR-4S: 4" SQUARE FLUSH MOUNT MUD RING FOR IOLITE NIO-REFL38FR: 38° Reflector W Frosted Lens for 2" & 4" lotte NIO-REFL60FR: 60° Reflector W Frosted Lens for 2" & 4" lotte NIO-AS14BLK: OLITE 284" SNOOT 15MM-59" BLACK NIO-AS14WH: IOLITE 284" SNOOT 15MM-59" WHITE NIO-A514FR: IOUTE 284" SNOOT 15MM-36" FROST NIO-A519BLK: IOUTE 284" Colored Collers SNOOT 19MM-3/4" BLACK NIO-A519Mt: IOUTE 284" SNOOT 19MM-3/4" WHITE NIO-A519FR: IOUTE 284" SNOOT 19MM-3/4" FROST NIO-AS26BLK: IOLITE 284" SNOOT 24MM-1" BLACK NIO-AS26WH: IOLITE 284" SNOOT 24MM-1" WHITE NIO-AS26FR: IOLITE 284" SNOOT 24MM-1" FROST















Title 24 Compliant cULus Listed for Wet Location (Except NIO-4RD) Energy Star Energy Star 5 Year Limited Warranty ROHS

PHOTOMETRICS 4" IOLITE



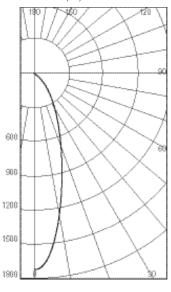
4" IOLITE LED 3000K, 25°

Item Number: NIO-4RG3025WWLE3

Lamp Output: 840.1 Lumens

Max Candela: 1715.3

INTENSITY (CP) SUMMARY



ZONAL LUMEN SUMMARY

ZONE	LUMENS	% LUMINAIRE
0-30	594.1	70.7
0-40	741.7	88.3
0-60	839.7	100.0
0-90	840.1	100.0

ILLUMINANCE AT A DISTANCE

	FOOTCANDLES CENTER BEAM	HEIGHT (IN FEET)	BEAM DIAMETER
	429 fc	2'	1.1'
	107 fc	4'	2.2'
	47.6 fc	6'	3.3'
	26.8 fc	8'	4.3'
ĺ	17.1 fc	10'	5.4'
	11.9 fc	12'	6.5'

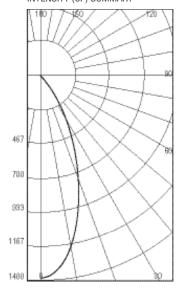
4" IOLITE LED 3000K, 38°

Item Number: NIO-4RG3038WWLE3

Lamp Output: 828.4 Lumens

Max Candela: 1372.8

INTENSITY (CP) SUMMARY



ZONAL LUMEN SUMMARY

ZONE	LUMENS	% LUMINAIRE
0-30	614.2	74.1
0-40	750.6	90.6
0-60	828.1	100.0
0-90	828.4	100.0

ILLUMINANCE AT A DISTANCE

FOOTCANDLES CENTER BEAM	HEIGHT (IN FEET)	BEAM DIAMETER
342 fc	2'	1.5'
85.4 fc	4'	3.1'
38.0 fc	6'	4.6'
21.4 fc	8'	6.1'
13.7 fc	10'	7.7'
9.49 fc	12'	9.2'

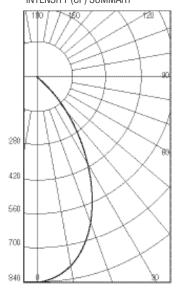
4" IOLITE LED 3000K, 60°

Item Number: NIO-4RG3060WWLE3

Lamp Output: 826 Lumens

Max Candela: 835.9

INTENSITY (CP) SUMMARY



ZONAL LUMEN SUMMARY

ZONE	LUMENS	% LUMINAIRE
0-30	522.7	63.3
0-40	713.7	86.4
0-60	825.5	99.9
0-90	826.0	100.0

ILLUMINANCE AT A DISTANCE

FOOTCANDLES CENTER BEAM	HEIGHT (IN FEET)	BEAM Diameter
209 fc	2'	2.3'
52.2 fc	4'	4.7'
23.2 fc	6'	7.0'
13.1 fc	8'	9.3'
8.35 fc	10'	11.7'
5.80 fc	12'	14.0'