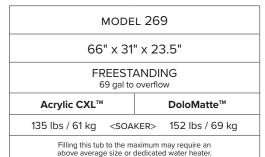
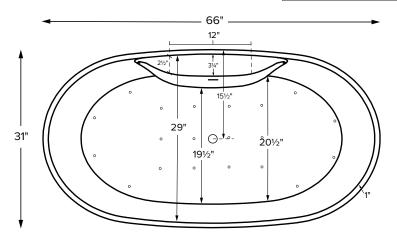


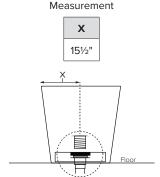
Features a 1" tub ledge with integrated overflow for minimalist design.

Adel 4

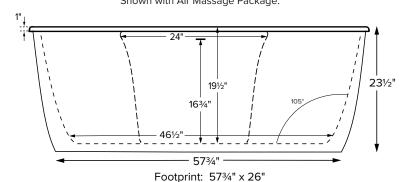




The Adel 4 features a flat deck on the drain side for mounting faucetry. Shown with Air Massage Package.



Drain Rough-In





ELECTRICAL COMPONENTS & SPECIFICATIONS

Hydrotherapy Package	Components Included	110V GFCI
Air Massage	heated blower	1-15 amp
Air Massage Elite	heated blower, chromatherapy	1-15 amp

Electrical requirements may change with the addition of optional therapy components.

See specific option details or installation information. CSA Certified C/US; ANSI Z124.1 and ANSI 112.19.7

- Before discarding tub crate, check for accessories that may be packaged inside.
 All product measurements are +1/2".
 Specifications and configurations are subject to change without notice.
 Measurements herein supersede all others published prior to publication date below.

IMPORTANT ORDERING & INSTALLATION INFORMATION:

- · Before ordering or installing, please consider future access to equipment.
- Comes equipped with an access panel on the drain side for installation of valves and toe tap drain.
- Hydrotherapy equipment may ship loose for remote installation depending on tub model. See bullets at the top of the next page for details.
- Radiance placed on floor locations will affect placement of air jets.
- All tubs are in accordance with CSA B45.5/IAPMO Z124 standard and compliant with ASTM C 1028-07 coefficient of friction. Dolomatte meets ANSI A137.1/A326.3 coefficient of friction and AS HB198:2014 pendulum slip resistance testing.

See the Installation & Operation Manual for more details. MTI's Customer Service: Monday-Friday 8am-6pm EST 800-783-8827 or service@mtibaths.com



- Airbath system components ship loose for remote installation on site.
- Secondary remote check valve must be installed higher than the rim of the tub.
- See the Installation & Operation Manual for more details.

Adel 4 **MODEL 269** 66" x 31" x 23.5"

Hydrotherapy	Package Contents	Acrylic CXL™		DoloMatte™	
Packages Package Contents		Part #	MSRP	Part #	MSRP
Soaker	Soaking bath - no jets; includes a pre-leveled foam base and integrated slotted overflow with toe-tap drain kit in chrome.	S269	\$6,270	S269DM	\$7,070
Air Massage	20 air jets, heated air blower, pre-leveled foam base and integrated slotted overflow with toe-tap drain kit in chrome.	AST269	\$9,920	AST269DM	\$10,720
Air Massage Elite	30 air jets, heated air blower, Chromatherapy LED lighting, Spa Mode, pre-leveled foam base and integrated slotted overflow with toe-tap drain kit in chrome.	AE269	\$11,820	AE269DM	\$12,620

RECOMMENDED SENSORY THERAPIES

Chromatherapy

(LE) \$800 underwater lighting 2 LED lights included

Audiotherapy Not Available with Chromatherapy

(STEREOBT) \$1,390 2 transducers with bluetooth and amplifier

(BTREMOTE) \$600 bluetooth remote

Thermaltherapy

(RAD100) \$1,595 Radiance® 2 heated zones included (HTISOAK) **\$825**

Options Must be ordered at time of purchase

Standard Colors White (CWH) DoloMatte available in matte white only. Biscuit (CBS) Not available for DoloMatte

Please call for availability of special colors.

Quick Ship reduces lead time (QSPRI) \$430

Please call for availability

Textured, Slip-Resistant Bottom (TXTBTM) \$105

Virtual Spout high-flow integrated tub filler (FPMJ) \$450 Access panel required

Accessories

Pillows from \$180

amplifier not included

Teak Bath Mat (TKMAT3018) \$815

(STEREOH202) \$1,575 4 transducers

Custom sizes also available. Contact MTI for details and pricing.

Teak Tub Tray

Slatted (TK-TRAY1) \$500 Solid (TK-TRAY2) \$570

Floor-Mounted High-Flow Tub Filler two designs available

Contemporary

Chrome (FILLC) \$1,480

Brushed Nickel (FILLBN) \$1,710

Traditional

Chrome (FILLTC) \$1,505

Brushed Nickel (FILLTBN) \$1,745

Faucet Stand SculptureStone® Standard

Small 3-hole capacity 141/4" w x 213/4" h Matte (STAND) \$725 Large 5-hole capacity 22" w x 213/4" h

Matte (STANDL) \$855

+\$430 gloss finish upcharge (SSGLOSSSNK)

Drains & Overflow Kits *Must be ordered at time of purchase*

Integrated Overflow with Toe Tap **Slotted Overflow**

PVC drain - Chrome (SLOTIOC) included

Finish Upcharge

White (SLOTIOWHU) \$65

Brushed Nickel (SLOTIOBNU) \$65

Polished Nickel (SLOTIOPNU) \$105

Round Overflow

Chrome (RIOC) may substitute slotted overflow

Finish Upcharge

White (RIOWH) \$120

Brushed Nickel (RIOBN) \$120

Polished Nickel (RIOPN) \$120

Brass Tailpiece (WIOBS) \$85 May be ordered separately

Quick Connect Drain - (WOQ) \$460